

# **QLIMBACH**

### On our cover:



Project: Little Caesars Arena Customer: Barton Malow-Hunt-White Joint Venture Location: Detroit, MI

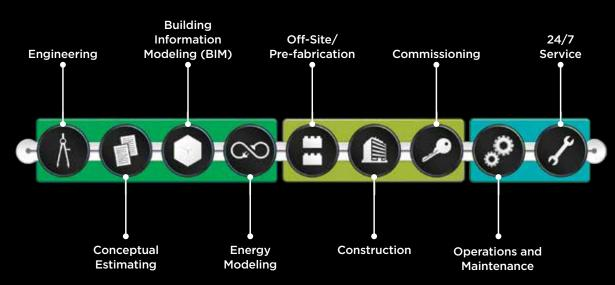
Limbach Holdings, Inc., with revenues of approximately \$485 million in 2017, is an integrated building systems provider—managing all components of mechanical, electrical, plumbing and control systems, from system design and construction through service and maintenance.

We engineer, construct and service the mechanical, plumbing, air conditioning, heating, building automation, electrical and control systems in both new and existing buildings and infrastructure. We work for general contractors and building owners in the private, not-for-profit and public/government sectors.

With headquarters in Pittsburgh, PA, we operate from 10 strategically located business units throughout the United States including Western Pennsylvania (Pittsburgh), Eastern Pennsylvania (Warrington, PA), New Jersey (South Brunswick), New England (Wilmington, MA), Ohio (Columbus and Athens, OH), Michigan (Pontiac and Lansing, MI), Southern California (Seal Beach, CA), and Mid-Atlantic (Laurel, MD). We are also in the process of opening an additional Michigan office in downtown Detroit. Our design engineering and innovation center, Limbach Engineering & Design Services, is based in Orlando, Florida. Harper Building Systems, a Limbach Holdings, Inc. company, operates throughout Florida with offices in Tampa and Lake Mary, north of Orlando.

Our approximately 1,600 employees strive to be our customers' 1st Choice in terms of the services we provide, markets we serve and regions where we operate. Since founding, our commitment to safety, advanced technology, human development and reliable execution has enabled us to attract and retain the industry's top leadership talent, skilled craftspeople and professional management staff.

### **Limbach Capabilities**



### Financial Highlights

### Revenues

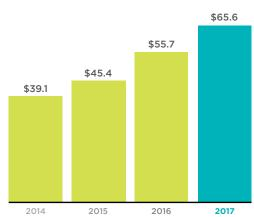
(\$ in millions)



Our 2017 budget called for topline revenue growth and we are happy to report that our results exceeded estimates. As the year began, we issued revenue guidance to the market for a range from \$460 million to \$480 million. Our final 2017 revenues came in at \$485.7 million, continuing our trend of solid year-over-year revenue growth and we expect that trend to continue in 2018 as macro market indicators continue to point in a positive direction.

### **Gross Profit**

(\$ in millions)



Our 2017 Gross Profit continued a positive trajectory, growing to \$65.6 million from \$55.7 million in 2016. This has been positively influenced by the growth of our Service sector, construction project execution and overall upward trends in the construction marketplace. On a percentage basis, 2017 Gross Profit percentage was 13.5% compared to 12.5% in 2016.

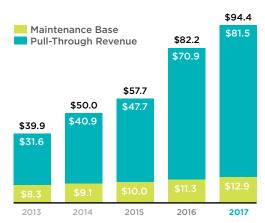
### **Backlog**

(\$ in millions)



2017 was a very solid year for sales, with our backlog at \$461 million at year end. Among the notable sales wins was Limbach's first-ever "mega" data center project. We have identified Mission Critical facilities such as data centers as an emerging growth area for the company and expect this project win to be the first of many in this sector. Our pipeline remains very strong and we expect the tax legislation passed at the end of the year to be be supportive of growth, especially in sectors such as Industrial and Manufacturing.

### Service Revenue (\$ in millions)



Our Service business continues to grow, providing a lift to our gross margin line. In 2017, we booked several large service contracts as building owners continue to see the value we provide once construction of their buildings is complete. We also continue to market our Service offerings to building owners where we have not been involved in the construction. Our go-to-market positioning as a brand-agnostic service provider is a powerful differentiator versus competitors looking to sell their own branded equipment via their service contracts.

### Dear Fellow Stockholders,

Is I reflect on 2017, a wide range of foundational accomplishments come to mind that support our long-term goal of reaching over \$2 billion in revenue by 2025.

Part of our foundation-building was a significant investment in corporate infrastructure, both people and systems, which is essential to being a public company. While those non-recurring expenses weighed on our bottom-line financial results, we now believe that we have the right team and procedures in place, and we do not expect future results to be significantly impacted by additional non-recurring costs associated with moving to the public company platform. Additional team members added during 2017 include U.S. Securities and Exchange Commission (SEC) financial support staff, a new executive position leading our acquisition strategy, and training and development resources to support our rapidly expanding need for human capital. If we had not incurred these expenses, our Adjusted EBITDA would have approached the upper end of our guidance. We look at 2017 as the year Limbach took major steps to solidify our reporting and compliance infrastructure as a publicly traded emerging growth company.

Our 2017 results, especially in terms of sales, revenues and backlog, were above internal projections for the year. We reported revenue of \$485 million, which was above the top end of our guidance and up 8.7% from 2016. Backlog of \$461 million, was up 6.2% from the same time last year. Our banner sales year in 2017 has positioned us well for continued success in 2018 and beyond. We are projecting 2018 organic revenues of \$510 million to \$530 million with Adjusted EBITDA of \$20 million to \$24 million.

In order to align shareholder value creation with that of our executive team, we commenced the inaugural award of our Long-Term Incentive Plan (LTIP) for company executives with the full vesting of the awards coming into play when we succeed with the growth of our share price and EBITDA.

A key theme at Limbach is the concept of being the "Ist Choice" for building owners and general contractors. We are committed to nurturing a corporate culture that emphasizes operational excellence and premium client service supported by world-class engineering. This strategy is clearly



resonating in the market as we continue to see solid growth in our sales, fueling the record backlog levels attained during 2017. Our opportunity pipeline remains strong. We are succeeding in all of our core market sectors, including healthcare, entertainment, transportation, sporting venues and education, while also seeing burgeoning success in select "emerging growth" vertical market sectors. The macroeconomic outlook for critical facility assets, such as data centers, the building elements of U.S. infrastructure, and industrial facilities is very positive.

In early 2018, we were excited to announce our first hyper-scale data center project win, which occurred in late 2017. Although we are not able to disclose the identity of the building owner, this project win was significant for Limbach for a number of reasons. The general contractor managing this project chose Limbach because of years of reliable execution for the general contractor as well as because of our commitment to quality in delivering highly complex systems, both of which we are known for. The award of this mega-project is an excellent example of our *1st Choice* vision being achieved. We look forward to other companies in this high-growth sector to recognize us in the market.

In the industrial vertical market sector, we are studying select subsets of the sector for fit to our business model and profitability objectives. These subsets include light manufacturing, logistics, robotics, life science and automation. The Tax Cuts and Jobs Act passed by Congress and signed into law by President Trump is something we expect to be stimulative for non-residential construction and select industrial sectors. While we currently maintain a smaller presence in these sectors, we are considering strategic options to ramp up our presence in certain key geographic markets.





We completed a number of milestone construction projects in 2017, most notably the new Little Caesars Arena, home of the Detroit Red Wings and Detroit Pistons. This was the largest project in revenue dollars in our history, and I am extremely proud of our team that delivered this project successfully. We also completed many other highly complex construction projects of all sizes, and we have numerous examples of new business being awarded to us on the heels of these completed projects. In many instances following construction, we secured the maintenance agreements to have an ongoing presence in the buildings, moving our relationship from the general contractor to the building owner.


Our Service segment also continues to expand, delivering revenue of \$94.4 million in 2017. In Service, we are projecting continued strong organic growth. A key forward indicator for our Service business is our base of maintenance agreements. In 2017 we sold a record \$3.4 million of such agreements, a 31% year-on-year increase. This brought our base to \$12.9 million at December 31, 2017. Importantly, our Service work carries significantly higher margins than our Construction segment and is also recurring in nature. As we continue to grow our Service segment, we increase our consolidated margins while adding a stable revenue line. Beyond the financial contribution, our ability to deliver quality service and maintenance work enables us to further solidify our relationships with building owners, helping to support our directto-owner Construction sales efforts. Our growing relationships with Hospital Corporation of America, United Health Services, Inc. and The Walt Disney Company, among many other recognized brands, speak to the efficacy of our integrated Service and Construction strategy. In 2017, these clients awarded projects to us, and their pipeline of upcoming

capital projects is expanding. As an example of entertainment sector growth, The Walt Disney Company is embarking upon many exciting capital programs in Florida and California. We believe that our track record as a valued partner will position us well with this long-time customer.

Industry analysts such as FMI and Dodge Analytics have reiterated expectations that macroeconomic. non-residential conditions should be favorable for the next several years. With that in mind, we continue to invest in human capital, which is becoming a pinch-point for rapid growth. At the end of 2017, we employed 1,624 professionals, which has doubled post the recession, which ended for the industry in 2012. We expect to see that figure grow. To support this growth, we built the new Limbach Learning Center in Orlando, within our Limbach Engineering and Design (LEDS) services facility. A core reason for locating the center within the engineering facility is to reinforce to all Limbach employees that attend training at the center how the re-engineering of systems sets us apart from the competition.

The Limbach Learning Center will be used to teach management personnel "The Limbach Way" of conducting our services. Training programs include on-boarding of management personnel, leadership development, and certification programs for key positions within the Company, such as project managers, key essential staff that are very instrumental with our financial outcomes. We viewed this investment as critical to maintaining and evolving our culture and the quality of our services. Equipping our people with the industry's best training is essential to maintain the quality level necessary to properly execute our business, projects and service agreements. We also believe it provides us with a significant competitive advantage.

Project: Riverside Community Hospital—Hospital Corporation of America Customer: Skanska Building USA
Location: Riverside CA



In addition to the sales efforts I have noted. acquisitions will be a key part of our long-term strategy. Our pipeline of acquisition opportunities is growing, and we are maintaining our discipline in identifying businesses that meet our acquisition criteria, which include cultural compatibility, management retention staying on post close and at appropriate valuations. Under the leadership of Matt Katz, our Executive Vice President of Mergers, Acquisitions and Capital Markets, who joined the management team in September of 2017, our mission is to close one significant acquisition per year, along with "tuck in" acquisitions to scale up our existing business units. We are focused on a wide range of potential organizations that span mechanical, electrical and service contractors within our existing geographies as well as selectively outside of our current footprint. Matt previously served on our Board of Directors and brings a wealth of industry and capital markets experience to our Executive Team.

Matt's seat on the Board of Directors was filled by construction industry veteran Michael McNally. Among Mike's experience, he served as President and Chief Executive Officer of Skanska USA, Inc., a subsidiary of one of the world's largest construction companies. He has already proven himself to be a great addition to our Board of Directors and we continue to look for additional, talented individuals that we can add to this vital group.

In closing, 2017 was a great year for Limbach, and I am extremely proud to be at the helm of an extraordinary group of dedicated people. In the early part of the year, we focused on SEC-compliance infrastructure (accounting and audit processes) that was essential to operating a robust public company. Everyone involved rolled up their

Project: DC United Soccer Stadium
Customer: Turner Construction Company
Location: Washington DC





Project: University of Southern California—USC Village Customer: Hathaway Dinwiddie Construction Location: Los Angeles, CA

sleeves to get the job done, and we are a much better company now because of their efforts. The expense associated with that effort is now behind us, which will allow us to focus on continuing to grow the Company, ultimately delivering value to all stakeholders.

Our management team is immensely enthusiastic about Limbach and the company's future. I'm looking forward to reporting our progress during 2018.

Charles (Charlie) A. Bacon, III
Chief Executive Officer



### **UNITED STATES** SECURITIES AND EXCHANGE COMMISSION WASHINGTON, D.C. 20549

	FORM	10-K		
<u>—</u>	NUAL REPORT PURSUANT CURITIES EXCHANGE ACT	· ·	d) OF THE	
	For the fiscal year ende	d December 31, 2017		
	OF			
<u>—</u>	ANSITION REPORT PURSU CURITIES EXCHANGE ACT		R 15(d) OF THE	
	Commission File N	umber 001-36541		
	LIMBACH HO	,		
<b>Delaware, USA</b> (State or other jurisdiction of incorporation or organization)		46-5399422 (I.R.S. Employer Identification No.)		
31 – 35 <sup>th</sup> Street Pittsburgh, Pennsylvania (Address of principal executive offices)		<b>15201</b> (Zip Code)		
(	1-412-35 (Registrant's telephone num		(—r	
9	Securities registered pursuant	to Section 12(b) of the Act		
Title of Eac	h Class	Name of Each Exch	ange on Which Registered	
Common Stock, par valu	ue \$0.0001 per share	The NASDAQ Stock Market LLC		
Sec	urities registered pursuant to	Section 12(g) of the Act: N	Jone	
Indicate by check mark if the regi	strant is a well-known seasoned	issuer, as defined in Rule 405	of the Securities Act. Yes □ No ⊠	
Indicate by check mark if the regi	strant is not required to file report	ets pursuant to Section 13 or S	Section 15(d) of the Act. Yes $\square$ No $\boxtimes$	
Indicate by check mark whether the Exchange Act of 1934 during the precedure (2) has been subject to such filing requirements.	ding 12 months (or for such short	ter period that the registrant v	etion 13 or 15(d) of the Securities was required to file such reports), and	
Indicate by check mark whether the Interactive Data File required to be subsuch shorter period that the registrant v	mitted and posted pursuant to Ru	ile 405 of Regulation S-T dur		
Indicate by check mark if disclost contained herein, and will not be conta by reference in Part III of this Form 10	ined, to the best of registrant's kn	nowledge, in definitive proxy	(§ 229.405 of this chapter) is not or information statements incorporated	
Indicate by check mark whether the company, or an emerging growth compand "emerging growth company" in Ru	any. See the definitions of "large	d filer, an accelerated filer, a neaccelerated filer," "accelerated	non-accelerated filer, smaller reporting ed filer," "smaller reporting company,"	
Large accelerated filer  Accelerated	ed filer Non-accelerate	d filer ☐ Smaller reportin company ☒	g Emerging growth company ⊠	
If an emerging growth company, i complying with any new or revised fina				
Indicate by check mark whether the	ne registrant is a shell company (	as defined in Rule 12b-2 of th	ne Exchange Act). Yes 🗌 No 🖂	
The aggregate market value of the business day of the registrant's most re				

As of March 30, 2018, the number of shares outstanding of the registrant's common stock was 7,542,249.

**Documents Incorporated by Reference:** Portions of the registrant's definitive proxy statement relating to the registrant's 2018 Annual Meeting of Stockholders to be filed hereafter are incorporated by reference into Part III of this Annual Report on Form 10-K.

### LIMBACH HOLDINGS, INC.

### Form 10-K

### TABLE OF CONTENTS

Part I		
Item 1	Business	1
Item 1A	Risk Factors	8
Item 1B	Unresolved Staff Comments	23
Item 2	Properties	24
Item 3	Legal Proceedings	24
Item 4	Mine Safety Disclosures	25
Part II		
Item 5	Market for Registrant's Common Equity, Related Stockholder Matters and Issuer	
	1 7	26
Item 6	Selected Financial Data	26
Item 7	Management's Discussion and Analysis of Financial Condition and Results of	
	1	27
Item 7A	Quantitative and Qualitative Disclosures about Market Risk	43
Item 8	Financial Statements and Supplementary Data	44
Item 9	Changes In and Disagreements with Accountants on Accounting and Financial	
		89
Item 9A	Controls and Procedures	89
Item 9B	Other Information	91
Part III		
Item 10	Directors, Executive Officers and Corporate Governance	92
Item 11	Executive Compensation	92
Item 12	Security Ownership of Certain Beneficial Owners and Management and Related Stockholder Matters	92
Item 13		 92
Item 14	1	 92
	Timespan recomming rees and services	_
Part IV		
Item 15	Exhibits, Financial Statement Schedules	93
Item 16	Form 10-K Summary	95

#### Part I

#### Item 1. Business

Limbach Holdings, Inc. (the "Company" or "Successor"), formerly known as 1347 Capital Corp. ("1347 Capital"), is a Delaware corporation headquartered in Pittsburgh, Pennsylvania. The Company was originally incorporated as a special purpose acquisition company on April 15, 2014, formed for the purpose of effecting a merger, share exchange, asset acquisition, stock purchase, recapitalization, reorganization or other similar business combination with one or more entities. On July 20, 2016 (the "Acquisition Date" or the "Closing Date"), the Company consummated a business combination ("Business Combination") with Limbach Holdings LLC ("LHLLC") and changed its name from 1347 Capital Corp. to Limbach Holdings, Inc. See Note 4 — Business Combination in the Notes to Consolidated Financial Statements included herein for further discussion.

The Company is a commercial specialty contractor in the areas of heating, ventilation, air-conditioning ("HVAC"), plumbing, electrical and building controls for the design and construction of new and renovated buildings, maintenance services, energy retrofits and equipment upgrades. Across the U.S., we provide comprehensive facility services consisting of mechanical construction, full HVAC service and maintenance, energy audits and retrofits, engineering and design build services, constructability evaluation, equipment and materials selection, offsite/prefab construction, and the complete range of sustainable building solutions and practices. Our primary customers include: (i) general contractors ("GCs") and construction managers ("CMs") who serve as the prime contractors in designing and constructing commercial buildings for public, institutional (not-for-profit) and private owners; and (ii) building owners themselves, for "owner-direct" work in which we contract directly with the owners.

The Company operates its business in two segments, (i) Construction, in which we generally manage large construction or renovation projects that involve primarily HVAC, plumbing, sheet metal fabrication and installation, specialty piping and electrical services, and (ii) Service, in which we provide facility maintenance or smaller general construction services primarily related to HVAC, plumbing or electrical services.

Our core market sectors for new construction, renovations, energy retrofits and maintenance services consist of the following:

- **Healthcare** facilities;
- Education including schools and universities;
- Sports & Amusement including sports arenas and related facilities;
- Transportation including passenger terminals and maintenance facilities for rail and airports;
- Government facilities including federal, state and local agencies;
- Hospitality including hotels and resorts;
- Corporate and commercial office buildings;
- Retail and mixed use:
- Residential multifamily apartment buildings (excluding condominiums);
- Mission Critical, facilities including data centers; and
- Industrial manufacturing.

These sectors are projected by FMI (a leading third-party consultant to the engineering and construction industry) to experience strong growth through 2021, as noted in their Fourth Quarter 2017 Construction Outlook report. We are particularly focused on expanding our top four sectors noted above (Healthcare, Education, Sports & Amusement, and Transportation), leveraging our core areas of expertise and targeting projects with optimal risk/reward characteristics. Given recent developments and trends within the U.S. economy, we are also evaluating expansion and investment opportunities related to our Mission Critical and Industrial market sectors.

Our subsidiaries include Limbach Company LLC, which operates in regions that utilize organized union labor in New England, Eastern Pennsylvania, Western Pennsylvania, New Jersey, Ohio, Michigan and the Mid-Atlantic region; Limbach Company LP, operating in Southern California as a union operation; and Harper Limbach, our non-union, "open shop" division, which operates in Florida. Each of our operations (branches) provides design, construction and maintenance services in some or all of the HVAC, plumbing and electrical fields.

Among our core growth strategies is to offer design, construction and maintenance services of the full complement of HVAC, plumbing and electrical in all of our branch operations. We currently offer certain of these services in each of our branches, with electrical self-perform design, installation and maintenance services being offered primarily in our Mid-Atlantic branch. In addition, we also offer electrical services through installation subcontracting in our Ohio, Eastern Pennsylvania and Tampa branches. Over the coming years, we plan to further equip each of our branches to provide this combined offering. The approach of combined HVAC, plumbing and electrical is appealing to building owners who own and operate facilities with complex building systems.

Complex systems lend themselves to delivery methodologies that fit our integrated business model, including design/assist, design/build and integrated project delivery. We believe that few specialty contractors in the United States offer fully-integrated HVAC, plumbing and electrical services. We believe our integrated approach provides a significant competitive advantage, especially when combined with our proprietary design and production software systems. Our integrated approach allows for increased prefabrication of HVAC components, improves cycle times for project delivery and reduces risks associated with onsite construction.

In 2017, we were ranked the 10<sup>th</sup> largest mechanical contractor by Engineering News Record, up from 12<sup>th</sup> largest in 2016. For additional financial information about our operating segments, see Note 14—Operating Segments in the Notes to Consolidated Financial Statements.

#### **Customers**

Our customer base primarily consists of general contractors and construction managers, building owners or their representatives.

We believe we have strong relationships with a majority of national commercial GC/CMs. As one of our core risk management processes, we are selective in choosing to work with GC/CMs that have similar core values to ours, have a solid payment history, and who value our services and our reputation. Our top 9 core national GC/CM customers include the following (listed in alphabetical order):

- Barton Malow
- Clark Construction
- Gilbane Building Company
- Hensel Phelps Construction
- Lend Lease
- Skanska USA
- Suffolk Construction
- Turner Construction Company
- Whiting Turner Contracting Company

In addition to these national GC/CM customers, our branches also maintain strong relationships with local and regional GC/CMs that fit our selection criteria. The Company had a single construction segment customer that accounted for approximately 15% of consolidated total revenues for the Successor year ended December 31, 2017. For the Successor period from July 20, 2016 through December 31, 2016 and for the Predecessor period from January 1, 2016 through July 19, 2016, this same construction segment customer represented approximately 24% and 11%, respectively, of the Company's consolidated total revenues. This

resulted from a construction project which commenced in early 2016, of which the majority of the construction work was completed by the fourth quarter of 2017 with the contract to be completed in 2018.

Among our strategic goals is to grow our direct relationships with building owners. Building owners control capital and operating investments. This not only improves our position relative to major construction contracts with these owners, but also allows us to build long-term relationships around recurring maintenance services and smaller repair and installation projects. In our typical customer life cycle, we pursue opportunities to build or renovate facilities through a GC/CM. In most cases, this relationship is our sole entry into the building owner's organization. However, we maintain hundreds of building owner relationships through our contracts for maintenance, smaller project renovations and energy retrofits. In our experience, when building owners are planning a project that involves predominantly HVAC, plumbing and/or electrical services, they often ask the GC/CM to assign the work directly to the Company. The following list includes some of our notable owner-direct relationships (listed in alphabetical order):

- Abbott
- Amgen
- Beaumont Health System
- Carnegie Mellon University
- Disney's Imagineering
- Disney's Facility Group
- Hospital Corporation of America
- PPG Industries
- Siemens
- Tyco
- United Health Systems
- University of Michigan

### **Construction Segment**

Construction Delivery Methods

We provide our Construction Segment services through a variety of project delivery options.

- Competitive Lump Sum Bidding (also referred to as "Plan & Spec" Bidding). Plan & Spec Bidding is a competitive bid process among multiple contractors bidding on completed design documents based on a lump sum price for delivery of the project. Price is the predominant selection criteria in this process.
- Design/Assist. Design/Assist is a process in which a specialty contractor is selected among competing contractors using best-value methodology. In best-value, a selection is made based primarily upon qualifications and project approach and secondarily on select cost factors. Cost factors are usually limited to a fixed fee and expense estimate and an estimate of the cost of work. With design/assist, the specialty contractor is contracted early in the design process to provide design and preconstruction input as needed to assist the customer in maintaining the established budget and completing design and drawings. This delivery option typically includes a guaranteed maximum price ("GMP") on a fixed fee basis; however, sometimes the owner may offer a lump sum price to be established following the completion of design. Typically, once the specialty contractor is selected, there is no further competition. In some cases, the owner has the option of holding a competitive process at the end of design. On occasion, an owner may arrange for a cost-plus fixed fee arrangement exclusive of a GMP or lump sum arrangement.

- Integrated Project Delivery ("IPD"). Similar to design/assist, IPD is also a negotiated process; however, in the case of IPD, the entire project team, including the specialty contractors, is selected based on qualifications, team and approach. With IPD, the entire team is typically selected prior to the commencement of design and works together to establish a target budget and to execute the project within the agreed budget. On IPD projects, key specialty contractors (including HVAC, electrical and plumbing) are typically (but not always) parties to the same contract as the owner, GC/CM and design professionals, leading to a more equitable sharing of risk and profit.
- Design/Build. Design/Build projects may be secured on a best-value or qualification-based selection basis. A design/build contract may be delivered as a lump sum or GMP. With design/build, a prime GC/CM or other contractor will directly contract with a building owner. In many cases, the prime contractor will also procure specialty contracting services on a design/build lump sum or GMP basis. On occasion, we have the opportunity to provide Re-design/build services. With Re-design/build, we typically contract on a design/assist basis to participate during the design phase as described above. If the project's HVAC, plumbing and/or electrical design is substantially over budget, then we may offer to re-design the project and bring the project back into budget. Higher margins may be earned on these contracts in comparison to design/assist contracts and can be executed with less risk due to having designed the systems.
- Performance Contracting. In select locations within specific vertical markets (such as education), we provide performance contracting to building owners. Performance Contracting involves the assessment of a building owner's facilities and offers a proposal to reduce energy and operating costs over a specified period of time. Energy and operating savings are delivered through replacement of energy or cost inefficient systems and equipment with more efficient systems. The Company's performance contracting team is able to deliver the capital improvements using our Design/Build platform and then, in some instances, guarantee the energy and operating systems over an agreed upon time-frame. In most cases, the building owner provides the financing for performance contracting. In other cases, we arrange for financing as part of the contract. Typically, performance contracts are offered by the Company on a negotiated basis. Negotiated contracts can provide for higher margins and lower risk than conventional projects. To assure our cost and operating saving guarantees, we require that we provide maintenance services during the term of the agreement.

### **Service Segment**

Among our key business initiatives is the establishment of long-term relationships with building owners through maintenance agreements. We strive to convert construction projects into service business opportunities. We believe the Company has been successful in converting many of our construction projects into long-term maintenance contracts with building owners. However, a large portion of our maintenance services are delivered to building owners for whom we have not performed construction services. Accordingly, our service platform can operate on a standalone basis or in conjunction with our construction platform. We believe that our maintenance service offering provides a competitive advantage in the marketplace. In 2013, we launched a significant expansion to our existing service platform. Since then, our service revenue has grown by 137% to \$94.4 million through December 31, 2017 and had grown by 106% to \$82.2 million through December 31, 2016. Our service business builds long-term relationships through renewable, evergreen contracts and provides the following revenue and gross profit streams:

- *Maintenance Contracts*. Through evergreen contracts, we provide maintenance services for HVAC, electrical and/or plumbing systems and equipment.
- Service Project Contracts. Smaller than typical construction projects, this work is contracted directly with a building owner. On projects that are predominantly HVAC, plumbing, and/or electrical in scope, the Company may act as the "prime" general contractor.
- Spot Work. "Spot" Work is construction and/or service work performed on an emergency basis for building owners who are already under contract with the Company for maintenance and/or construction work.

- Water Treatment. In select branch locations, we offer specialized water treatment services to building owners who may need to rehabilitate poorly maintained chillers and related equipment.
- Automatic Temperature Controls ("ATC"). We provide design, installation and maintenance for specialized ATC systems through our maintenance and construction platforms to building owners and GC/CM customers.
- Special Projects Divisions ("SPD"). In addition to our major construction projects and our maintenance services, we provide construction services through our special project divisions, known as SPD. Each of our nine branch locations offers SPD services. SPD services are typically less than \$1 million in construction cost and have short durations and limited scopes of work. These projects are primarily secured through lump sum competitive bids, though on occasion these projects may be negotiated. When design is required for an SPD project, Limbach Engineering & Design Services ("LEDS") supports the contract. Although SPD work is normally performed on projects under \$1 million, the margins earned on these projects can be substantially higher than larger construction projects. Typically, the project duration for SPD services is shorter than that of large construction projects, and can sometimes be completed in less than 30 days.

Due to our successful contractual relationships with building owners earned through maintenance services, we are well positioned with those owners when they are ready to initiate major capital construction projects. As a result, our maintenance services often lead to and help drive and support the growth of our HVAC, plumbing and electrical construction business.

#### Seasonality

Severe weather can impact our operations. In the northern climates where we operate, and to a lesser extent the southern climates as well, severe winters can slow our productivity on construction projects, which shifts revenue and gross profit recognition to a later period. Our maintenance operations may also be impacted by mild or severe weather. Mild weather tends to reduce demand for our maintenance services, whereas severe weather may increase the demand for our maintenance and spot services.

#### **Engineering and Shared Services**

Located in Orlando, Florida, LEDS provides our in-house engineering capabilities. LEDS provides professional engineering, energy analysis, estimation, and detail design services to building owners and clients in both our construction and service segments. This capability distinguishes us from competitors that more typically provide design/build services by hiring external engineering companies. By providing professional engineering through LEDS, we deliver integrated design/build services to the market. By bundling engineering services with construction, our clients avoid the costly expense of separate engineering services.

The core capability of LEDS is professional engineering. Combined throughout the Company, we maintain 17 registered professional engineers on staff, who are supported by a staff of approximately 25 estimators and designers. LEDS acts as the engineer of record for projects where we serve as a design/build specialty contractor. LEDS engineers have experience in healthcare, institutional, commercial, multi-family residential, hospitality, and industrial projects. Our operations in all of our regions have complete access to a large staff of professional engineers and designers through LEDS.

LEDS controls the development and maintenance of our Limbach Modeling and Production System ("LMPS"). LMPS is a comprehensive database, workflow, and reporting system used by LEDS and all of our branches to design, estimate, plan, and track construction projects. We believe LMPS is unique in the industry and provides a competitive advantage by providing highly technical services in-house in a cost effective manner. LMPS is a Building Information Modeling ("BIM") tool that allows us to construct mechanical, electrical and plumbing engineering (MEP) systems in a virtual environment, avoid conflicts in the field, eliminate rework caused by coordination issues, maximize the use of off-site prefabrication of assemblies, and capture installation productivity and construction progress. We utilize LMPS beginning with the original engineering concept and throughout the construction process to continuously monitor progress and avoid wasted efforts. Many others in the industry expend additional costs to third parties for redrawing and remodeling effort to achieve the same results.

#### **Backlog**

Our construction backlog was \$426.7 million and \$390.2 million as of December 31, 2017 and 2016, respectively. Projects are brought into backlog once we have been provided written confirmation of award and the contract value has been established. At any point in time, we have a substantial volume of projects that are specifically identified and advanced in negotiations and/or documentation, however those projects are not booked as backlog until we have received written confirmation from the owner or the GC/CM of their intention to award us the contract and have directed us to begin engineering, designing, incurring construction labor costs or procuring needed equipment and material. Our construction projects tend to be built over a 12- to 36-month schedule depending upon scope and complexity. Most major projects have a preconstruction planning phase which may require months of planning before actual construction commences. We are occasionally employed to deliver a "fast-track" project, where construction commences as the preconstruction planning work continues. As work on our projects progresses, we increase or decrease backlog to take into account our estimate of the effects of changes in estimated quantities, changes in conditions, change orders and other variations from initially anticipated contract revenues, and the percentage of completion of our work on the projects. We estimate that 67% of our construction backlog as of December 31, 2017 will be recognized as revenue during 2018.

Our service backlog was \$34.7 million and \$44.1 million as of December 31, 2017 and December 31, 2016, respectively. These amounts reflect unrecognized revenue expected to be recognized over the remaining terms of our service contracts and projects. We estimate that 94.4% of our service backlog as of December 31, 2017 will be recognized as revenue during 2018.

### Competition

The HVAC, plumbing, electrical, and maintenance industry is highly competitive and the geographic markets in which we compete have numerous companies that provide similar services. Factors influencing our competitiveness include price, reputation for quality, ability to reduce customer costs, experience and expertise, financial strength, surety bonding capacity, knowledge of local markets and conditions, and customer relationships. Competitors tend to be regional firms that vary in size and depth of resources. There are, however, significant national competitors with greater national presence and breadth of expertise than that of the Company.

### **Materials & Equipment**

We purchase materials, including sheet metal, steel and copper piping, electrical conduit, wire and other various materials from numerous sources. We also purchase equipment from various manufacturers. The price and availability of materials and equipment may vary from year to year due to market conditions and industry production capacities. We do not foresee a lack of availability of any materials or equipment in the near term.

### **Employees**

As of December 31, 2017, we had approximately 480 full-time salaried employees, comprised of project managers, estimators, superintendents and engineers who manage fully equipped crews in our construction business and office staff. We also had approximately 1,100 craft employees, some of whom are represented by various labor unions. We believe we have a good relationship with our employees. We have developed strong partnerships with local unions to have access to an experienced, talented craft workforce.

### **Government and Environmental Regulations**

We are subject to various federal, state and local laws and regulations relating to the environment, including those relating to discharges to air, water and land, the handling and disposal of solid and hazardous waste, the handling of underground storage tanks and the cleanup of properties affected by hazardous substances. We also are subject to compliance with numerous other laws and regulations of federal, state, local agencies, and authorities, including those relating to workplace safety, wage and hour, and other labor issues (including the requirements of the Occupational Safety and Health Act and comparable state laws), immigration controls, vehicle and equipment operations and other aspects of our business. In addition, a relatively limited number of our construction contracts are entered into with public authorities, and these contracts frequently impose additional requirements, including requirements regarding labor relations and

subcontracting with designated classes of disadvantaged businesses. A large portion of our business uses labor that is provided under collective bargaining agreements. As such, we are subject to federal laws and regulations related to unionized labor and collective bargaining (including the National Labor Relations Act).

We continually monitor our compliance with these laws, regulations and other requirements. While compliance with existing laws, regulations and other requirements has not materially adversely affected our operations in the past, and we are not aware of any proposed requirements that we anticipate will have a material impact on our operations, there can be no assurance that these requirements will not change or that compliance will not otherwise adversely affect our operations in the future. In addition, while we typically pass any costs of compliance on to our customers under the applicable project agreement, either directly or as part of our estimate depending on the type of contract, there can be no assurance that we will not incur compliance expenses in the future that materially adversely affect our results of operations. Furthermore, certain environmental laws impose substantial penalties for non-compliance and others, such as the federal Comprehensive Environmental Response, Compensation and Liability Act, or "CERCLA", and comparable state law, impose strict, retroactive, joint and several liability upon persons that contributed to the release of a "hazardous substance" into the environment. These persons include the owner or operator of the site where the release occurred and companies that disposed or arranged for the disposal of the hazardous substances found at the site.

#### Item 1A. Risk Factors

You should carefully consider the following risk factors, together with all of the other information included in this annual report on Form 10-K. The risks described below are those which we believe are the material risks that we face. Additional risks not presently known to us or which we currently consider immaterial may also have an adverse effect on us. Any risk described below may have a material adverse impact on Limbach's business or financial condition. Some statements in this annual report on Form 10-K, including such statements in the following risk factors, constitute forward-looking statements. These forward-looking statements are based on Limbach management's current expectations, forecasts and assumptions, and involve a number of risks and uncertainties. Accordingly, forward-looking statements should not be relied upon as representing our views as of any subsequent date, and we do not undertake any obligation to update forward-looking statements to reflect events or circumstances after the date they were made, whether as a result of new information, future events or otherwise, except as may be required under applicable securities laws.

### Risks Related to Our Business and Industry

Our contract backlog is subject to unexpected adjustments and cancellations and could be an uncertain indicator of our future earnings.

We cannot guarantee that the revenues projected in our contract backlog will be realized or, if realized, will be profitable. Projects reflected in the contract backlog may be affected by project cancellations, scope adjustments, time extensions or other changes. Such changes may materially and adversely affect the revenue and profit we ultimately realize on these projects.

Because we bear the risk of cost overruns in most of our contracts, we may experience reduced profits or, in some cases, losses if costs increase above estimates.

Our contract prices are established largely upon estimates and assumptions of our projected costs, including assumptions about: future economic conditions; prices, including commodities prices; availability of labor, including the costs of providing labor, equipment, and materials; and other factors outside our control. If our estimates or assumptions prove to be inaccurate, if circumstances change in a way that renders assumptions and estimates inaccurate or we fail to successfully execute the work, cost overruns may occur and we could experience reduced profits or a loss for affected projects. For instance, unanticipated technical problems may arise; we could have difficulty obtaining permits or approvals; local laws, labor costs or labor conditions could change; bad weather could delay construction; raw materials prices could increase; suppliers or subcontractors may fail to perform as expected; or site conditions may be different than expected. We are also exposed to increases in energy prices. Additionally, in certain circumstances, we guarantee project completion or the achievement of certain acceptance and performance testing levels by a scheduled date. This includes our performance contracting services tied to energy savings on retrofitted energy conservation projects. Failure to meet schedule or performance requirements typically results in additional costs to us, and in some cases may also create liability for consequential and liquidated damages. Performance problems for existing and future projects could cause our actual results of operations to differ materially from those anticipated and could damage our reputation within the industry and our customer base.

The costs incurred and gross profit realized on our contracts can vary, sometimes substantially, from the original projections due to a variety of factors, including, but not limited to:

- on-site conditions that differ from those in the original bid or contract;
- failure to include required materials or work in a bid, or the failure to estimate properly the quantities or costs needed to complete a lump sum or guaranteed maximum price contract;
- contract or project modifications creating unanticipated costs not covered by change orders;
- failure by the customer, owner or general contractor to properly approve and authorize change orders
  for work that is required and as a result, the inability to bill and collect for the value of the work
  performed;
- failure by suppliers, vendors, subcontractors, designers, engineers, consultants, joint venture partners or customers to perform their obligations;

- delays in quickly identifying and taking measures to address issues which arise during contract execution:
- changes in availability, proximity and costs of materials, including pipe, sheet metal, and other construction materials;
- claims or demands from third parties for alleged damages arising from the design, construction or use and operation of a project of which our work is part;
- difficulties in obtaining required governmental permits or approvals;
- availability and skill level of workers in the geographic location of a project;
- citations issued by any governmental authority, including the Occupational Safety and Health Administration;
- unexpected labor conditions, shortages or work stoppages;
- installation productivity rates different than the rate that was estimated;
- changes in applicable laws and regulations;
- delays caused by weather conditions;
- fraud, theft or other improper activities by suppliers, vendors, subcontractors, designers, engineers, consultants, joint venture partners, customers or our own personnel; and
- mechanical or performance problems with equipment.

Many of our contracts with our customers contain provisions that purport to shift some or all of the above risks from the customer to us, even in cases where the customer is partly at fault. We are not always able to shift this risk to subcontractors. Our experience has often been that customers are willing to negotiate equitable adjustments in the contract compensation or completion time provisions if unexpected circumstances arise. However, customers may seek to impose contractual risk-shifting provisions more aggressively, which could increase risks and adversely affect our cash flow, earnings and financial position.

#### With our IPD contracts, a portion of our overhead and profit may be at risk.

With IPD projects, the parties to the agreement typically place a portion of their overhead and profit into a profit pool. If savings exist, the profit pool could increase. If there are cost overruns by any party, the profit pool could be reduced or eliminated, leading to the Company having its costs and certain overheads recovered, but it could lead to no gross profit being recognized on an IPD project.

### Intense competition in our industry could reduce our market share and profit.

The markets we serve are highly fragmented and competitive. The industry is characterized by numerous companies, many of which are small and whose activities are often geographically concentrated. We compete on the basis of our technical expertise and experience, financial and operational resources, industry reputation and dependability. While we believe our customers consider a number of these factors in awarding available contracts, a large portion of our work is awarded through a bid process. Consequently, price is often the principal factor in determining which contractor is selected, especially on smaller, less complex projects. Smaller competitors are sometimes able to win bids for these projects based on price alone due to their lower cost and financial return requirements. We expect competition in the industry to remain intense for the foreseeable future, presenting us with significant challenges in our ability to maintain strong growth rates and acceptable profit margins. We also expect increased competition from in-house service providers as some of our customers have employees who perform service and maintenance work similar to the services we provide. Vertical consolidation is also expected to intensify competition in the industry. If we are unable to meet these competitive challenges, we will lose market share to our competitors and experience an overall reduction in our profits. In addition, our profitability will be impaired if we have to reduce prices to remain competitive.

Our success depends upon the continuing contributions of certain key personnel, each of whom would be difficult to replace. If we lose the benefit of the experience, efforts and abilities of one or more of these individuals, our operating results could suffer.

Our continuing success depends on the performance of our management team. We cannot guarantee the continued employment of any of our key executives who may choose to leave the company for any number of reasons, such as other business opportunities, differing views on strategic direction or other reasons. We rely on the experience, efforts and abilities of these individuals, each of whom would be difficult to replace.

### If we are unable to attract and retain qualified managers, employees, joint venture partners and subcontractors, we will be unable to operate efficiently, which could reduce our profitability.

Our business is labor intensive, and many of our operations experience a high rate of employment turnover. At times of low unemployment rates in the United States, it will be more difficult to find qualified personnel in some geographic areas where we operate. Additionally, our business is managed by a small number of key executive and operational officers. Generally, the industry is facing a shortage of trained, skilled, and qualified management, operational, and field personnel. We may be unable to hire and retain the sufficient skilled labor force necessary to operate efficiently and to support our growth strategy or to execute our work in backlog. Changes in general or local economic conditions and the resulting impact on the labor market and on our joint venture partners may make it difficult to attract or retain qualified individuals in the geographic areas where we perform our work. Our labor expenses may increase as a result of a shortage in the supply of skilled personnel. Labor shortages, increased labor costs or the loss of key personnel could reduce our profitability and negatively impact our business. Further, our relationship with some customers could suffer if we are unable to retain the employees with whom those customers primarily work and have established relationships.

### Our business has union and open shop operations, subjecting the business to risk for labor disputes.

We have separate subsidiary employers that have union and non-union operations. There is a risk that our corporate structure and operations in this regard could be challenged by one or more of the unions. An adverse claim or judgment resulting from such a challenge could have a material adverse effect on our operations.

### Strikes or work stoppages could have a negative impact on our operations and results.

We are party to collective bargaining agreements covering a majority of our craft workforce. Although strikes, work stoppages and other labor disputes have not had a significant impact on our operations or results in the past, any such labor actions, or our inability to renew the collective bargaining agreements, could materially and adversely impact our operations and results if they occur in the future.

### Our inability to properly utilize our workforce could have a negative impact on our profitability.

The extent to which we utilize our workforce affects our profitability. Underutilizing the workforce could result in lower gross margins and, consequently, a decrease in short-term profitability. On the other hand, overutilization of our workforce could negatively impact safety, employee satisfaction, and project execution, leading to a potential decline in future project awards. The utilization of our workforce is impacted by numerous factors, including:

- our estimates of headcount requirements and our ability to manage attrition;
- efficiency in scheduling projects and our ability to minimize downtime between project assignments;
- productivity;
- labor disputes; and
- availability of skilled labor at any given time.

### Our failure to comply with immigrant labor regulations could affect our business.

In certain markets, we rely heavily on immigrant labor. We have taken steps that we believe are sufficient and appropriate to ensure compliance with immigration laws. However, we cannot provide assurance that our management has identified, or will identify in the future, all illegal immigrants who work for us. The failure to identify illegal immigrants who work for us may result in fines or other penalties being imposed upon the company, which could have a material adverse effect on our operations, results of operations and financial condition.

### Our participation in construction joint ventures exposes us to liability and/or harm to our reputation for failures of our partners.

As part of our business, we are a party to special purpose, project specific joint venture arrangements, pursuant to which we typically jointly bid on and execute particular projects with other companies in the construction industry. Success on these joint projects depends upon the various risks discussed in these "Risk Factors" and on whether our joint venture partners satisfy their contractual obligations.

We and our joint venture partners are generally jointly and severally liable for all liabilities and obligations of the joint ventures. If a joint venture partner fails to perform or is financially unable to bear its portion of required capital contributions or other obligations, including liabilities stemming from lawsuits, we could be required to make additional investments, provide additional services or pay more than our proportionate share of a liability to make up for our partner's shortfall. Furthermore, if we are unable to adequately address our partner's performance issues, the customer may terminate the project, which could result in legal liability to us, harm to our reputation and reduction to our profit on a project.

### We may be unable to identify and contract with qualified Disadvantaged Business Enterprise ("DBE") contractors to perform as subcontractors.

Certain of our projects include contract clauses requiring Disadvantaged Business Enterprise participation. The participation clauses may be in the form of a goal or in the form of a minimum amount of work that must be subcontracted to a DBE firm. If we fail to complete these projects with the minimum DBE participation, we may be held responsible for breach of contract, which may include restrictions on our ability to bid on future projects, as well as monetary damages. To the extent we are responsible for monetary damages, the total costs of the project could exceed the original estimates, we could experience reduced profits or a loss for that project, and there could be a material adverse impact to our financial position, results of operations, cash flows and liquidity. Further, if we contract with a DBE contractor that is not properly qualified to perform a commercially useful function, we could be held responsible for violation of federal, state or local laws related to DBE contracting.

### Timing of the award and performance of new contracts could have an adverse effect on our operating results and cash flow.

A substantial portion of our revenues and earnings is generated from large-scale project awards. The timing of project awards is unpredictable and outside of our control. Awards, including expansions of existing projects, often involve complex and lengthy negotiations and competitive bidding processes. These processes can be impacted by a wide variety of factors, including a customer's decision to not proceed with the development of a project, governmental approvals, financing contingencies, commodity prices, environmental conditions, and overall market and economic conditions. We may not win contracts that we have bid upon due to price, a customer's perception of our ability to perform and/or perceived technology advantages held by others. Many of our competitors may be more inclined to take greater or unusual risks or accept terms and conditions in a contract that we might not deem acceptable. Because a significant portion of our revenues is generated from large projects, our results of operations can fluctuate quarterly and annually depending on whether and when large project awards occur and the commencement and progress of work under large contracts already awarded. As a result, we are subject to the risk of losing new awards to competitors or the risk that revenue may not be derived from awarded projects as quickly as anticipated.

The uncertainty of the timing of contract awards may also present difficulties in matching the size of our work crews with contract needs. In some cases, we may maintain and bear the cost of more ready work crews than are currently required, in anticipation of future needs for existing contracts or expected future contracts. If a contract is delayed or an expected contract award is not received, we would incur costs that could have a material adverse effect on our anticipated profit.

In addition, the timing of the revenues, earnings and cash flows from our contracts can be delayed by a number of factors, including adverse weather conditions; other subcontractors delaying the progression of proceeding work; delays in receiving material and equipment from suppliers and services from subcontractors; and changes in the scope of work to be performed. Such delays, if they occur, could have material and adverse effects on our operating results for current and future periods until the affected contracts are completed.

### Design/Build contracts subject us to the risks of design errors and omissions.

Design/Build project delivery provides the customer with a single point of responsibility for both design and construction. When we are awarded these projects we typically perform the design and engineering work in-house. In the event that a design error or omission by us causes damage, there is risk that we, our subcontractors or the respective professional liability or errors and omissions insurance would not be able to absorb the liability. Any liability resulting from an asserted design defect with respect to our construction projects may have a material adverse effect on our financial position, results of operations and cash flows.

# Our dependence on a limited number of customers could adversely affect our business and results of operations.

Due to the size and nature of our regional construction contracts, one or a few customers have in the past, and may in the future, represent a substantial portion of our consolidated revenues and gross profits in any one year or over a period of several consecutive years. For example, a single construction segment customer represented approximately 15% of our consolidated total revenue for the year ended December 31, 2017 and 24% and 11% of our consolidated total revenues for the Successor period from July 20, 2016 through December 31, 2016 and for the Predecessor period from January 1, 2016 through July 19, 2016, respectively. Similarly, our backlog frequently reflects multiple contracts for certain customers; therefore, one customer may comprise a significant percentage of backlog at a certain point in time. The loss of business from any one of such customers could have a material adverse effect on our business or results of operations. Also, a default or delay in payment on a significant scale by a customer may have a material adverse effect on our financial position, results of operations and cash flows.

# Our dependence on subcontractors and suppliers of equipment and materials could increase our costs and impair our ability to complete contracts on a timely basis or at all, which would adversely affect our profits and cash flow.

We rely heavily on third-party subcontractors to perform some, and often a majority, of the work on many of our contracts. We also rely almost exclusively on third-party suppliers to provide the equipment and materials (including pipe, sheet metal and control systems) for our contracts. If we are unable to retain qualified subcontractors or suppliers, or if our subcontractors or suppliers do not perform as anticipated for any reason, our execution and profitability could be harmed. By contract, we remain liable to our customers for the performance or failures of our subcontractors and suppliers.

We generally do not bid on projects unless we have commitments from suppliers for the materials and equipment and from subcontractors for the services required to complete the projects at prices that have been included in the bid. Thus, to the extent that we cannot obtain commitments from our suppliers for materials and equipment, and from subcontractors for services needed, our ability to bid for contracts may be impaired. In addition, if a supplier or subcontractor is unable to deliver materials, equipment or services according to the negotiated terms of a supply/services agreement for any reason, including the deterioration of our financial condition, we may suffer delays and be required to purchase the materials, equipment and services from another source at a higher price or incur other unanticipated costs. This may reduce the profit to be realized, or result in a loss, on a contract.

### Price increases in materials could affect our profitability.

We purchase materials, including sheet metal, steel and copper piping, electrical conduit, wire and other various materials from numerous sources. We also purchase equipment from various manufacturers. The prices we pay for these materials and equipment may be impacted by transportation costs, government regulations, import duties and tariffs, changes in currency exchange rates, general economic conditions and other circumstances beyond our control. Although we may attempt to pass on certain of these increased costs to our customers, we may not be able to pass all of these cost increases on to our customers. As a result, our margins may be adversely impacted by such cost increases.

### Earnings for future periods may be impacted by impairment charges for goodwill and intangible assets.

We carry a significant amount of goodwill and identifiable intangible assets on our consolidated balance sheets. Goodwill is the excess of purchase price over the estimated fair value of the net assets of acquired businesses. We assess goodwill for impairment each year, and more frequently if circumstances suggest an impairment may have occurred. We may determine in the future that a significant impairment has occurred in the value of our unamortized intangible assets or fixed assets, which could require us to write off a portion of our assets and could adversely affect our financial condition or reported results of operations.

### Actual and potential claims, lawsuits and proceedings could ultimately reduce our profitability and liquidity and weaken our financial condition.

We have been and will continue to be named as a defendant in legal proceedings claiming damages in connection with the operation of our business. These actions and proceedings may involve claims for, among other things, compensation for alleged personal injury, workers' compensation, employment law violations and/or discrimination, breach of contract, or property damage. In addition, we may be subject to lawsuits involving allegations of violations of the Fair Labor Standards Act and state wage and hour laws, or allegations of violations of applicable securities laws. Due to the inherent uncertainties of litigation, we cannot accurately predict the ultimate outcome of any such actions or proceedings. We also are, and will likely continue to be, from time to time a plaintiff in legal proceedings against customers, in which we seek to recover payment of contractual amounts we are owed, as well as claims for increased costs we incur. When appropriate, we will establish provisions against possible exposures, and adjust these provisions from time to time according to ongoing exposure. If the assumptions and estimates related to these exposures prove to be inadequate or inaccurate, we could experience a reduction in our profitability and liquidity and a weakening of our financial condition. In addition, claims, lawsuits and proceedings may harm our reputation or divert management resources away from operating the business.

We typically warrant the services we provide, guaranteeing the work performed against defects in workmanship and the material we supply. If warranty claims occur, we could be required to repair or replace warrantied work in place at our cost. In addition, our customers may elect to repair or replace the warrantied item by using the services of another provider and require us to pay for the cost of the repair or replacement. Costs incurred as a result of warranty claims could adversely affect our operating results and financial condition.

# Our use of the percentage-of-completion method of accounting could result in a reduction or reversal of previously recorded revenue or profits.

A material portion of our revenue is recognized using the percentage-of-completion method of accounting, which results in recognizing contract revenue and earnings ratably over the contract term in the proportion that our actual costs bear to our estimated contract costs. The earnings or losses recognized on individual contracts are based on estimates of contract revenue, costs and profitability. We review our estimates of contract revenue, costs and profitability on an ongoing basis. Prior to contract completion, we may adjust our estimates on one or more occasions as a result of change orders to the original contract, collection disputes with the customer on amounts invoiced, or claims against the customer for increased costs incurred by us due to customer-induced delays and other factors. Contract losses are recognized in the fiscal period when the loss is determined. Contract profit estimates are also adjusted in the fiscal period in which it is determined that an adjustment is required. As a result of the requirements of the percentage-of-completion

method of accounting, the possibility exists, for example, that we could have estimated and reported a profit on a contract over several periods and later determined, usually near contract completion, that all or a portion of such previously estimated and reported profits were overstated. If this occurs, the full aggregate amount of the overstatement will be reported for the period in which such determination is made, thereby eliminating all or a portion of any profits from other contracts that would have otherwise been reported in such period, or even resulting in a loss being reported for such period. On a historical basis, we believe that we have made reasonably reliable estimates of the progress towards completion on our long-term contracts. However, given the uncertainties associated with these types of contracts, it is possible for actual costs to materially and adversely vary from estimates previously made, which may result in reductions or reversals of previously recorded revenue and profits.

## A significant portion of our business depends on our ability to provide surety bonds. Any difficulties in the financial and surety markets may cause a material adverse effect on our bonding capacity and availability.

In the past we have expanded, and it is possible we will continue to expand, the number and percentage of total contract dollars that require an underlying construction surety bond (bid, payment, and performance bonds). Historically, surety market conditions have experienced times of difficulty as a result of significant losses incurred by many surety companies and the results of macroeconomic trends outside of our control. Consequently, during times when less overall bonding capacity is available in the market, surety terms have become more expensive and more restrictive. We cannot guarantee our ability to maintain a sufficient level of bonding capacity in the future, which could preclude our ability to bid for certain contracts or successfully contract with some customers. Additionally, even if we continue to be able to access bonding capacity to sufficiently bond future work, we may be required to post collateral to secure bonds, which would decrease the liquidity we would have available for other purposes. Our surety providers are under no commitment to guarantee our access to new bonds in the future; thus, our ability to access or increase bonding capacity is at the sole discretion of our surety providers. If our surety companies were to limit or eliminate our access to bonds, the alternatives would include seeking bonding capacity from other surety companies, increasing business with clients that do not require bonds and posting other forms of collateral for project performance, such as letters of credit or cash. We may be unable to secure these alternatives in a timely manner, on acceptable terms, or at all. As such, if we were to experience an interruption or reduction in the availability of bonding capacity, it is likely we would be unable to compete for or work on certain projects.

### We place significant decision making powers with our subsidiaries' management, which presents certain risks.

We believe that our practice of placing significant decision making powers with local management is important to our successful growth and allows us to be responsive to opportunities and to our customers' needs. However, this practice presents certain risks, including the risk that we may be slower or less effective in our attempts to identify or react to problems affecting an important business issue than we would under a more centralized structure, or that we would be slower to identify a misalignment between a subsidiary's and our overall business strategy. Further, if a subsidiary location fails to follow our compliance policies, we could be made party to a contract, arrangement or situation that requires the exposure of large liabilities or has less advantageous terms than is typically found in the market.

### Information technology system failures, network disruptions or cyber security breaches could adversely affect our business.

We use sophisticated information technology systems, networks, and infrastructure in conducting some of our day-to-day operations and providing services to certain customers, including technology used for building designs, project modeling and scheduling. Information technology system failures, including suppliers' or vendors' system failures, could disrupt our operations by causing transaction errors, processing inefficiencies, the loss of customers, other business disruptions, or the loss of employee personal information. In addition, these systems, networks, and infrastructure may be vulnerable to deliberate cyber-attacks that interfere with their functionality or the confidentiality of our information or our customers' data. Increasingly advanced cyber-attacks against rapidly evolving computer technologies pose a risk to the security of our systems, networks and data. Despite efforts to protect confidential business information, personal data of employees and

subcontractors, our information technology systems and those of our third-party service providers may be subject to system breaches. System breaches can lead to disclosure, modification and destruction of proprietary business data, personally identifiable information, other sensitive information, production downtime, and damage to our reputation, competitiveness and operations. Of special note is our risk when implementing new capabilities. As we implement new systems, many times both new and old systems run in parallel until all processes have successfully transferred to the new system and thorough testing has been performed. These events could impact our customers, employees and our reputation and lead to financial losses from remediation actions, loss of business or potential liability, or an increase in expense, all of which may have a material adverse effect on our business.

### Our insurance policies against many potential liabilities require high deductibles. Additionally, difficulties in the insurance markets may adversely affect our ability to obtain necessary insurance.

Although we maintain insurance policies with respect to our related exposures, these policies are subject to high deductibles; as such, we are, in effect, self-insured for substantially all of our typical claims. Our estimates of liabilities for unpaid claims and associated expenses and the appropriateness of the estimated liability are reviewed and updated quarterly. However, insurance liabilities are difficult to assess and estimate due to the many relevant factors, the effects of which are often unknown, including the severity of an injury, the determination of our liability in proportion to other parties, the number of incidents that have occurred but are not reported, and the effectiveness of our safety program. Our accruals are based on known facts, historical trends (both internal trends and industry averages) and our reasonable estimate of our future expenses. We believe our accruals are adequate. However, our risk management strategies and techniques may not be fully effective in mitigating the risk exposure in all market environments or against all types of risk. If any of the variety of instruments, processes or strategies we use to manage our exposure to various types of risk are not effective, we may incur losses that are not covered by our insurance policies (including potential punitive damages awards) or that exceed our accruals or coverage limits.

Additionally, insurance market conditions become more difficult for insurance consumers during periods when insurance companies suffer significant investment losses as well as casualty losses. Consequently, it is possible that insurance markets will become more expensive and restrictive. Also, our prior casualty loss history might adversely affect our ability to procure insurance within commercially reasonable ranges. As such, we may not be able to maintain commercially reasonable levels of insurance coverage in the future, which could preclude our ability to work on many projects. Our insurance providers are under no commitment to renew our existing insurance policies in the future; therefore, our ability to obtain necessary levels or kinds of insurance coverage are subject to market forces outside our control. If we are unable to obtain necessary levels of insurance, we likely would be unable to compete for or work on most projects.

### If we experience delays and/or defaults in customer payments, we could be unable to recover all expenditures.

Due to the nature of our contracts, we sometimes commit resources to projects prior to receiving payments from the customer in amounts sufficient to cover expenditures on projects as they are incurred. Delays in customer payments may require us to make a working capital investment. If a customer defaults in making their payments on a project to which we have devoted resources, it could have a material negative effect on our results of operations.

Misconduct by our employees, subcontractors or partners, or our overall failure to comply with laws or regulations could harm our reputation, damage our relationships with customers, reduce our revenue and profits, and subject us to criminal and civil enforcement actions.

Misconduct, fraud, non-compliance with applicable laws and regulations, or other improper activities by one or more of our employees, subcontractors or partners could have a significant negative impact on our business and reputation. Examples of such misconduct include employee or subcontractor theft, the failure to comply with safety standards, state-specific laws related to automobile operations (including mobile phone usage), laws and regulations, customer requirements, environmental laws, DBE regulatory compliance, and any other applicable laws or regulations. While we take precautions to prevent and detect these activities, such precautions may not be effective and are subject to inherent limitations, including human error and fraud. Our

failure to comply with applicable laws or regulations or acts of misconduct could subject us to fines and penalties, harm our reputation, damage relationships with customers, reduce our revenue and profits, and subject us to criminal and civil enforcement actions.

Failure or circumvention of our disclosure controls and procedures or internal controls over financial reporting could seriously harm our financial condition, results of operations, and business.

We plan to continue to maintain and strengthen internal controls and procedures to enhance the effectiveness of our disclosure controls and internal controls over financial reporting. Any system of controls, however well designed and operated, is based in part on certain assumptions and can provide only reasonable, and not absolute, assurances that the objectives of the system are met. Any failure of our disclosure controls and procedures or internal controls over financial reporting could harm our financial condition and results of operations.

Our management has concluded that our disclosure controls and procedures and internal control over financial reporting are ineffective due to two material weaknesses in our internal control over financial reporting. If we are unable to establish and maintain effective disclosure controls and internal control over financial reporting, our ability to produce accurate financial statements on a timely basis could be impaired, and the market price of our securities may be negatively affected.

A material weakness is a deficiency, or a combination of deficiencies, in internal control over financial reporting such that there is a reasonable possibility that a material misstatement of the company's annual or interim financial statements will not be prevented or detected on a timely basis. In connection with our 2017 audit, our management conducted an assessment of our disclosure controls and procedures and our internal control over financial reporting. Due to the existence of two material weaknesses in our internal control over financial reporting, management concluded that our disclosure controls and procedures and internal control over financial reporting were ineffective. Specifically, our management identified the following material weaknesses in internal control over financial reporting as of December 31, 2017:

- Our controls around contract administration and our work-in-process schedule did not operate effectively, thereby resulting in net favorable gross profit and pre-tax income adjustments totaling \$566,000 for the year ended December 31, 2017. Specifically, in certain limited instances, our work-in-process schedule was not accounted for in accordance with related billing and other contractual terms and, in those instances, our review of the work-in-process schedule did not operate at a precision level sufficient to detect errors in project accounting. Additionally, we have not yet completed a full employee access level review of all of our financially significant accounting systems; and
- Although we have designed and implemented processes and internal controls over financial reporting relating to our job cost accruals, our personnel have not yet consistently executed such processes and related internal controls at the required precision level for us to conclude that the material weakness reported in our 2016 annual report on Form 10-K (the "2016 Form 10-K") has been effectively remediated. In one instance, we did not identify that a significant accrual was already recorded in accounts payable. In other limited instances, amounts were improperly accrued for goods and services not received in the reporting period. These instances resulted in net unfavorable gross profit and pre-tax income adjustments totaling \$160,000 for the year ended December 31, 2017.

See Part II, Item 9A Controls and Procedures for further discussion of these material weaknesses.

Our remediation efforts have and will continue to require significant resources and attention from our management. If we are unable to remediate these material weaknesses in our internal control over financial reporting, or if we identify additional material weaknesses in our internal control over financial reporting, our management will be unable to assert in future reports that our disclosure controls and procedures and our internal control over financial reporting are effective. This could cause investors, counterparties and customers to lose confidence in the accuracy and completeness of our financial statements and reports and have a material adverse effect on our liquidity, access to capital markets and perceptions of our creditworthiness and/or a decline in the market price of our common stock. In addition, we could become subject to

investigations by Nasdaq, the SEC or other regulatory authorities, which could require additional financial and management resources. These events could have a material adverse effect on our business, financial condition and results of operations.

We have subsidiary operations throughout the United States and are exposed to multiple state and local regulations, as well as federal laws and requirements applicable to government contractors. Changes in laws, regulations or requirements, or a material failure of any of our subsidiaries or us to comply with any of them, could increase our costs and have other negative impacts on our business.

Our branch locations operate in 18 states, which exposes us to a variety of state and local laws and regulations, particularly those pertaining to contractor licensing requirements. These laws and regulations govern many aspects of our business, and there are often different standards and requirements in different locations. In addition, our subsidiaries that perform work for federal government entities are subject to additional federal laws and regulatory and contractual requirements. Changes in any of these laws, or any subsidiary's material failure to comply with them, can adversely impact our operations by, among other things, increasing costs, distracting management's time and attention from other items, and harming our reputation.

As Federal Government Contractors under applicable federal regulations, our subsidiaries are subject to a number of rules and regulations, and our contracts with government entities are subject to audit. Violations of the applicable rules and regulations could result in a subsidiary being barred from future government contracts.

Federal Government Contractors must comply with many regulations and other requirements that relate to the award, administration and performance of government contracts. A violation of these laws and regulations could result in imposition of fines and penalties, the termination of a government contract, or debarment from bidding on government contracts in the future. Further, despite our decentralized nature, a violation at one of our locations could impact the ability of the other locations to bid on and perform government contracts; additionally, because of our decentralized nature, we face risk in maintaining compliance with all local, state and federal government contracting requirements. Prohibition against bidding on future government contracts could have an adverse effect on our financial condition and results of operations.

### Past and future environmental, safety and health regulations could impose significant additional costs on us that reduce our profits.

HVAC systems are subject to various environmental statutes and regulations, including the Clean Air Act and those regulating the production, servicing and disposal of certain ozone-depleting refrigerants used in HVAC systems. There can be no assurance that the regulatory environment in which we operate will not change significantly in the future. Various local, state and federal laws and regulations impose licensing standards on technicians who install and service HVAC systems. And additional laws, regulations and standards apply to contractors who perform work that is being funded by public money, particularly federal public funding. Our failure to comply with these laws and regulations could subject us to substantial fines, the loss of licenses or potentially debarment from future publicly-funded work. It is impossible to predict the full nature and effect of judicial, legislative or regulatory developments relating to health and safety regulations and environmental protection regulations applicable to our operations.

# Unsatisfactory safety performance may subject us to penalties, affect customer relationships, result in higher operating costs, negatively impact employee morale and result in higher employee turnover.

Our projects are conducted at a variety of sites including construction sites and industrial facilities. Each location is subject to numerous safety risks, including electrocutions, fires, explosions, mechanical failures, weather-related incidents, motor vehicle and transportation accidents and damage to equipment. These hazards can cause personal injury and loss of life, severe damage to or destruction of property and equipment and other consequential damages, and could lead to suspension of operations, large damage claims and, in extreme cases, criminal liability. While we have taken what we believe are appropriate precautions to minimize safety risks, we have experienced serious accidents in the past and may experience additional accidents in the future. Serious accidents may subject us to penalties, civil litigation or criminal prosecution. Claims for damages to persons, including claims for bodily injury or loss of life, could result in significant costs and liabilities, which

could adversely affect our financial condition and results of operations. In addition, like other companies in our industry, we track our injury history in the form of an Experience Modification Rate ("EMR"). In the event that the EMR associated with certain of our operating units exceeds the minimum threshold set by customers, we may be unable to pursue certain projects. Poor safety performance could also jeopardize our relationships with our customers and harm our reputation.

### If we do not effectively manage the size and cost of our operations, our existing infrastructure may become either strained or over-burdensome, and we may be unable to increase revenue growth.

The growth that we have experienced in the past, and that we may experience in the future, may provide challenges to our organization, requiring us to expand our personnel and operations. Future growth may strain our infrastructure, operations and other managerial and operating resources. We have also experienced severe constriction in the markets in which we operated in the past and, as a result, in our operating requirements. Failing to maintain the appropriate cost structure for a particular economic cycle may result in us incurring costs that affect our profitability. If our business resources become strained or over-burdensome, our earnings may be adversely affected and we may be unable to increase revenue growth. Further, we may undertake contractual commitments that exceed our labor resources, which could also adversely affect our earnings and ability to increase revenue growth.

### We are susceptible to adverse weather conditions, which may harm our business and financial results.

Our business may be adversely affected by severe weather in areas where we have significant operations. Repercussions of severe weather conditions may include:

- curtailment of services;
- suspension of operations;
- inability to meet performance schedules in accordance with contracts and potential liability for liquidated damages;
- injuries or fatalities;
- weather related damage to facilities;
- disruption of information systems;
- · inability to receive machinery, equipment and materials at jobsites; and
- loss of productivity.

# Force majeure events, including natural disasters and terrorists' actions, could negatively impact our business, which may affect our financial condition, results of operations or cash flows.

Force majeure, or extraordinary events beyond the control of the contracting parties, such as natural and man-made disasters, or terrorist actions, could negatively impact us. We attempt to negotiate contract language seeking to mitigate force majeure events in both public and private client contracts. When successful, we remain obligated to perform our services after most extraordinary events subject to relief that may be available pursuant to a force majeure clause. If we are not able to react quickly to force majeure events, our operations may be affected significantly, which would have a negative impact on our financial position, results of operations and cash flows.

### Deliberate, malicious acts, including terrorism and sabotage, could damage our facilities, disrupt our operations or injure employees, contractors, customers or the public and result in liability to us.

Intentional acts of destruction could damage or destroy our facilities, reducing our operational production capacity and requiring us to repair or replace facilities at substantial cost. Additionally, employees, contractors and the public could suffer substantial physical injury from acts of terrorism for which we could be liable. Governmental authorities may also impose security or other requirements that could make our operations more difficult or costly. The consequences of any such actions could adversely affect our financial position, results of operations and cash flows.

### Our future acquisitions may not be successful.

We expect to pursue selective acquisitions of businesses. We cannot assure that we will be able to locate acquisitions or that we will be able to consummate transactions on terms and conditions acceptable to us, or that acquired businesses will be profitable. Acquisitions may expose us to additional business risks different than those we have traditionally experienced. We also may encounter difficulties integrating acquired businesses and successfully managing the growth we expect to experience from these acquisitions.

We may choose to finance future acquisitions with debt, equity, cash or a combination of the three. Future acquisitions could dilute earnings. To the extent we succeed in making acquisitions, a number of risks will result, including:

- the assumption of material liabilities (including for environmental-related costs and multiemployer pension plans);
- failure of due diligence to uncover situations that could result in legal exposure or to quantify the true liability exposure from known risks;
- the diversion of management's attention from the management of daily operations to the integration of operations;
- difficulties in the assimilation and retention of employees, in the assimilation of different cultures and practices, in the assimilation of broad and geographically dispersed personnel and operations, and the retention of employees generally;
- the risk of additional financial and accounting challenges and complexities in areas such as tax planning, treasury management, financial reporting and internal controls;
- the assumption of multiemployer pension plans ("MEPP") liability in the event of an acquisition with existing unions;
- potential inability to realize the cost savings or other financial benefits anticipated prior to the acquisition; and
- increased exposure to challenges to the validity of our "double breasted" structure (*i.e.*, union and open shop subsidiaries) under the National Labor Relations Act if an "open shop" business is acquired.

The failure to successfully integrate acquisitions could have an adverse effect on our business, financial condition and results of operations. Furthermore, the costs associated with a failed acquisition could also have an adverse effect on our financial position, results of operations and cash flows.

A change in tax laws or regulations of any federal or state jurisdiction in which we operate could increase our tax burden and otherwise adversely affect our financial position, results of operations, cash flows and liquidity.

We continue to assess the impact of various U.S. federal or state legislative proposals that could result in a material increase to our U.S. federal or state taxes. We cannot predict whether any specific legislation will be enacted or the terms of any such legislation. However, if such proposals were to be enacted, or if modifications were to be made to certain existing regulations, the consequences could have a material adverse impact on us, including increasing our tax burden, increasing the cost of tax compliance or otherwise adversely affecting our financial position, results of operations and cash flows.

Our obligation to contribute to multiemployer pension plans could give rise to significant expenses and liabilities in the future.

We contribute to approximately 40 multiemployer pension plans in the United States under collective bargaining agreements that generally provide pension benefits to employees covered by these agreements. Approximately 53% of our current employees are members of collective bargaining units. Our Successor contributions to these plans were approximately \$36.9 million for the year ended December 31, 2017 and \$16.1 million for the period from July 20, 2016 through December 31, 2016. Our Predecessor contributions to

multiemployer pension plans were approximately \$16.7 million for the period from January 1, 2016 through July 19, 2016. The costs of providing benefits through such plans have increased in recent years. The amount of any increase or decrease in our required contributions to these multiemployer pension plans will depend upon many factors, including the outcome of collective bargaining, actions taken by trustees who manage the plans, government regulations, the actual return on assets held in the plans and the potential payment of a withdrawal liability. Based upon the information available to us from the multiemployer pension plans' administrators, we believe that some of these multiemployer pension plans are underfunded. The unfunded liabilities of these plans may result in required increased future payments by us and the other participating employers. Underfunded multiemployer pension plans may impose a surcharge requiring additional pension contributions. Our risk of such increased payments may be greater if any of the participating employers in these underfunded plans withdraws from the plan due to insolvency and is not able to contribute an amount sufficient to fund the unfunded liabilities associated with its participants in the plan.

With limited exception, an employer who is obligated under a collective bargaining agreement to contribute to a multiemployer pension plan is liable, upon termination of such contribution obligation to the plan or withdrawal from a plan, for its proportionate share of the plan's unfunded vested pension liabilities. In the event that we withdraw from participation in a plan, applicable law could require us to make withdrawal liability contributions to such plan, and we would have to reflect that liability and the related expense in our consolidated financial statements. Our withdrawal liability payable to an individual multiemployer pension plan would depend on the extent of the plan's funding of vested benefits. If the multiemployer pension plans in which we participate have significant underfunded liabilities, such underfunding will increase the size of our potential withdrawal liability. No liability for underfunding of multiemployer pension plans was recorded in our Successor Consolidated Financial Statements for the year ended December 31, 2017, or the period from July 20, 2016 through December 31, 2016, or in our Predecessor Consolidated Financial Statements for the period from January 1, 2016 through July 19, 2016.

# Rising inflation and/or interest rates, or deterioration of the United States economy could have a material adverse effect on our business, financial condition and results of operations.

Economic factors, including inflation and fluctuations in interest rates, could have a negative impact on our business. If our costs were to become subject to significant inflationary pressures, we may not be able to fully offset such higher costs through price increases. To the extent that Congress is unable to lower United States debt substantially, a decrease in federal spending could result, which could negatively impact the ability of government agencies to fund existing or new infrastructure projects. In addition, such actions could have a material adverse effect on the financial markets and economic conditions in the United States and throughout the world, which may limit our ability and the ability of our customers to obtain financing and/or could impair our ability to execute our acquisition strategy. These and related economic factors could have a material adverse effect on our financial position, results of operations, cash flows and liquidity.

### Failure to remain in compliance with covenants under our debt and credit agreements or service our indebtedness could adversely impact our business.

Our Credit Agreement and Subordinated Loan Agreement (the "Credit Agreement") and other debt obligations include certain debt covenants, including, certain financial covenants, are more described in "Management's Discussion and Analysis of Financial Condition and Results of Operations." Our failure to comply with any of these covenants, or to pay principal, interest or other amounts when due thereunder, would constitute an event of default under the applicable agreements. Under certain circumstances, the occurrence of an event of default under one of these agreements (or the acceleration of the maturity of the indebtedness under one of these agreements) may constitute an event of default under one or more of our other debt or surety agreements. Default under our debt agreements could result in, among other things, us no longer being entitled to borrow under one or more of the agreements, acceleration of the maturity of outstanding indebtedness under the agreements, and/or foreclosure on any collateral securing the obligations under the agreements. If we are unable to service our debt obligations, or if we are unable to comply with our financial or other debt covenants, and our indebtedness becomes immediately due and payable, we could be forced to curtail our operations, reorganize our capital structure (including through bankruptcy proceedings), or liquidate some or all of our assets in a manner that could cause holders of our securities to experience a partial or total loss of their investment.

### Our variable rate indebtedness subjects us to interest rate risk, which could cause our debt service obligations to increase significantly.

Borrowings under our Credit Agreement are at variable rates of interest and expose us to interest rate risk. If interest rates increase, our debt service obligations on the variable rate indebtedness will increase even though any amount borrowed remains the same, and our net income and cash flows, including cash available for servicing our indebtedness, will correspondingly decrease. As of December 31, 2017, we had \$15.9 million of available capacity under our revolving line of credit, \$5.7 million outstanding under our revolving line of credit and \$17.6 million outstanding under the term loan provided by the Credit Agreement. In addition, we may determine to enter into interest rate swaps that involve the exchange of variable for fixed rate interest payments in order to reduce interest rate volatility. However, we may not maintain interest rate swaps with respect to all of our variable rate indebtedness, and any swaps we enter into may not fully mitigate our interest rate risk and could be subject to credit risk themselves.

#### Risks Related to Our Common Stock

#### The price of our common stock may be volatile.

The market price of our common stock may be volatile and could be subject to wide fluctuations in price in response to various factors, some of which are beyond our control. These factors include, among other things:

- actual or anticipated variations in our quarterly results of operations;
- recommendations by securities analysts;
- operating and stock price performance of other companies that investors deem comparable to us;
- news reports relating to trends, concerns and other issues in the financial services industry generally;
- perceptions in the marketplace regarding us and/or our competitors;
- new technology used, or services offered, by competitors; and
- changes in government regulations.

In addition, if the market for stocks in our industry, or the stock market in general, experiences a loss of investor confidence, the trading price of our common stock could decline for reasons unrelated to our business, financial condition or results of operations. If any of the foregoing occurs, it could cause our stock price to fall and may expose us to lawsuits that, even if unsuccessful, could be costly to defend and a distraction to management.

A significant portion of our common stock is controlled by insiders, who currently own, in the aggregate, approximately 35% of our outstanding shares of common stock and, as a result, are able to exert significant control over matters submitted to our stockholders for approval.

As of December 31, 2017, our officers, directors and holders of greater than 10% of our common stock, in the aggregate, beneficially own approximately 35% of our outstanding shares of common stock. As such, our insiders are able to significantly influence matters requiring approval by our stockholders, including the election of directors, certain decisions relating to our capital structure, amendments to our certificate of incorporation and the approval of mergers or other business combination transactions. The interests of these stockholders may not always coincide with the interests of our other stockholders.

## If equity research analysts publish unfavorable commentary or downgrade our common stock, the price and trading volume of our common stock could decline.

The trading market for our common stock could be affected by equity research analysts' research or reports about us and our business. The price of our stock could decline if one or more securities analysts downgrade our stock or if analysts issue other unfavorable commentary about us or our business. In addition, if any of these analysts ceases coverage of us, we could lose visibility in the market, which in turn could cause our common stock price or trading volume to decline and our common stock to be less liquid.

### Future equity issuances could result in dilution, which could cause our common stock price to decline.

We are generally not restricted from issuing additional shares of our common stock, up to the 100,000,000 shares of voting common stock authorized by our second amended and restated certificate of incorporation, which could be increased by a vote of a majority of our shares. We may issue additional shares of our common stock in the future pursuant to current or future equity compensation plans, upon conversions of preferred stock or debt, upon exercise of warrants or in connection with future acquisitions or financings. If we choose to raise capital by selling shares of our common stock for any reason, the issuance would have a dilutive effect on the holders of our common stock and could have a material negative effect on the market price of our common stock.

### Future sales of our common stock may cause our common stock price to decline.

Any transfer or sales of substantial amounts of our common stock in the public market or the perception that such transfer or sales might occur may cause the market price of our common stock to decline. As of March 30, 2018, we had an aggregate of 7,542,249 shares of common stock outstanding, of which 2,632,391 shares were held by our directors, officers and holders of greater than 10% of our common stock. We registered the resale of the shares held by such stockholders and so they are freely tradeable under the Securities Act, except for any shares purchased by a person who is an affiliate of the Company. Since these shares are now freely tradeable, a substantial number of shares of our common stock may now be sold in the public market, which may cause the trading price of our common stock to decline.

In addition, our board has the power, without stockholder approval, to set the terms of any series of preferred stock that may be issued, including voting rights, dividend rights, preferences over our common stock with respect to dividends or in the event of a dissolution, liquidation or winding up and other terms. In the event that we issue preferred stock in the future that has preference over our common stock with respect to payment of dividends or upon our liquidation, dissolution or winding up, or if we issue preferred stock with voting rights that dilute the voting power of our common stock, the rights of the holders of our common stock or the market price of our common stock could be adversely affected.

# We are an "emerging growth company," and the reduced regulatory and reporting requirements applicable to emerging growth companies may make our common stock less attractive to investors.

We are an "emerging growth company," as described in the JOBS Act. For as long as we continue to be an emerging growth company, we may take advantage of reduced regulatory and reporting requirements that are otherwise generally applicable to public companies. These include, without limitation, not being required to comply with the auditor attestation requirements of Section 404(b) of the Sarbanes-Oxley Act, reduced financial reporting requirements, reduced disclosure obligations regarding executive compensation, and exemptions from the requirements of holding non-binding advisory votes on executive compensation and golden parachute payments. The JOBS Act also permits an "emerging growth company" such as us to take advantage of an extended transition period to comply with new or revised accounting standards applicable to public companies, which we intend to take advantage of.

We may take advantage of these provisions until December 31, 2019, unless we earlier cease to be an emerging growth company, which would occur if our annual gross revenues exceed \$1.07 billion (adjusted for inflation), if we issue more than \$1.0 billion in non-convertible debt in a three-year period, or if the market value of our common stock held by non-affiliates exceeds \$700.0 million as of any June 30 before that time, in which case we would no longer be an emerging growth company as of the following December 31. Investors may find our common stock less attractive if we rely on the exemptions, which may result in a less active trading market and increased volatility in our stock price.

#### FORWARD-LOOKING STATEMENTS

This Annual Report on Form 10-K, including all documents incorporated by reference, contains forward-looking statements regarding the Company and represents our expectations and beliefs concerning future events. These forward-looking statements are intended to be covered by the safe harbor for forward-looking statements provided by the Private Securities Litigation Reform Act of 1995. Forward-looking statements involve known and unknown risks and uncertainties. The forward-looking statements included herein or incorporated herein by reference include or may include, but are not limited to, (and you should read carefully) statements that are predictive in nature, depend upon or refer to future events or conditions, or use or contain words, terms, phrases, or expressions such as "achieve," "forecast," "plan," "propose," "strategy," "envision," "hope," "will," "continue," "potential," "expect," "believe," "anticipate," "project," "estimate," "predict," "intend," "should," "could," "may," "might," or similar words, terms, phrases, or expressions or the negative of any of these terms. Any statements in this Form 10-K that are not based upon historical fact are forward-looking statements and represent our best judgment as to what may occur in the future.

In addition to the material risks listed under Item 1A. "Risk Factors" above that may cause business conditions or our actual results, performance or achievements to be materially different from those expressed or implied by any forward-looking statements, the following are some, but not all, of the factors that might cause business conditions or our actual results, performance or achievements to be materially different from those expressed or implied by any forward-looking statements, or contribute to such differences: our ability to realize cost savings from our expected performance of contracts, whether as a result of improper estimates, performance, or otherwise; uncertain timing and funding of new contract awards, as well as project cancellations; cost overruns on fixed-price or similar contracts or failure to receive timely or proper payments on cost-reimbursable contracts, whether as a result of improper estimates, performance, disputes, or otherwise; risks associated with labor productivity; risks associated with percentage of completion accounting; our ability to settle or negotiate unapproved change orders and claims; changes in the costs or availability of, or delivery schedule for, equipment, components, materials, labor or subcontractors; adverse impacts from weather affecting our performance and timeliness of completion, which could lead to increased costs and affect the quality, costs or availability of, or delivery schedule for, equipment, components, materials, labor or subcontractors; operating risks, which could lead to increased costs and affect the quality, costs or availability of, or delivery schedule for, equipment, components, materials, labor or subcontractors; increased competition; fluctuating revenue resulting from a number of factors, including a decline in energy prices and the cyclical nature of the individual markets in which our customers operate; lower than expected growth in our primary end markets, risks inherent in acquisitions and our ability to complete or obtain financing for acquisitions; our ability to integrate and successfully operate and manage acquired businesses and the risks associated with those businesses; the non-competitiveness or unavailability of, or lack of demand or loss of legal protection for, our intellectual property assets or rights; failure to keep pace with technological changes or innovation; failure to remain competitive, current, in demand and profitable; adverse outcomes of pending claims or litigation or the possibility of new claims or litigation, and the potential effect of such claims or litigation on our business, financial position, results of operations and cash flow; lack of necessary liquidity to provide bid, performance, advance payment and retention bonds, guarantees, or letters of credit securing our obligations under our bids and contracts or to finance expenditures prior to the receipt of payment for the performance of contracts; proposed and actual revisions to U.S. tax laws, which would seek to increase income taxes payable or a downturn, disruption, or stagnation in the economy in general.

Although we believe the expectations reflected in our forward-looking statements are reasonable, we cannot guarantee future performance or results. You should not unduly rely on any forward-looking statements. Each forward-looking statement is made and applies only as of the date of the particular statement, and we are not obligated to update, withdraw, or revise any forward-looking statements, whether as a result of new information, future events or otherwise. You should consider these risks when reading any forward-looking statements. All forward-looking statements attributed or attributable to us or to persons acting on our behalf are expressly qualified in their entirety by this section entitled "Forward-Looking Statements".

### Item 1B. Unresolved Staff Comments

Not applicable.

### Item 2. Properties

As of December 31, 2017, we maintained our principal executive offices and corporate headquarters at 31 – 35<sup>th</sup> Street, Pittsburgh, Pennsylvania. We have nine operating branches and related satellite offices, as well as the Limbach Engineering & Design Center. Those branches and offices (summarized below) are spread throughout the eastern portion of the country and California. All of our branches support both the Construction and Service operating segments.

Location	Owned or Leased	Approximate Size
Warrington, Pennsylvania (Eastern Pennsylvania)		27,443 square feet
Orlando, Florida (Limbach Engineering & Design Center)	Leased	20,445 square feet
Pontiac, Michigan	Owned	74,000 square feet
Lansing, Michigan	Leased	5,000 square feet
Laurel, Maryland (Mid-Atlantic)	Leased	40,318 square feet
Wilmington, Massachusetts (New England)	Leased	60,733 square feet
South Brunswick, New Jersey	Leased	4,800 square feet
Columbus, Ohio	Leased	46,744 square feet
Toledo, Ohio	Leased	40,000 square feet
Athens, Ohio	Leased	3,000 square feet
Lake Mary, Florida	Leased	48,054 square feet
Seal Beach, California (Southern California)	Leased	88,507 square feet
Tampa, Florida	Leased	8,339 square feet
Pittsburgh, Pennsylvania (Corporate/Western Pennsylvania)	Leased	67,025 square feet
Greensburg, Pennsylvania (Western Pennsylvania/Westmoreland County)	Leased	5,000 square feet
Bronxville, New York	Leased	1,000 square feet

#### **Item 3. Legal Proceedings**

#### Scherer Litigation

On May 16, 2017, plaintiffs, Jordan M. Scherer et al., filed a complaint in State Court in Hillsborough County, Florida, against our wholly owned subsidiaries, Limbach Facility Services LLC ("LFS"), and Harper Limbach LLC ("Harper"). The complaint alleged that a Harper employee was in the course and scope of his employment at the time the personal car he was operating collided with another car, causing injuries to three persons and one fatality. The parties have undertaken discovery and certain motions practice. The plaintiffs have made settlement demands within LFS and Harper's insurance coverage limits. The insurance companies for LFS and Harper countered with lower amounts that were not accepted. The Company currently has no estimate of when a trial in this matter may take place or to what extent settlement discussions may continue. The Company cannot reasonably estimate a range of loss at this time and does not believe the outcome will have a material impact on the Company.

On February 19, 2018, the court granted plaintiffs' motion to amend their complaint to add claims for punitive damages against LFS and Harper. As a result, plaintiffs may now seek punitive damages at trial from LFS and Harper, which damages are not covered by insurance. The Company believes the court's ruling on this matter was erroneous and, therefore, filed motions to address the judicial error and to give the court the opportunity to change its ruling before trial. Because the lawsuit remains in the pleading and discovery phase, it is not possible to predict the likelihood of a punitive damages award and the amount of any such award is not reasonably estimable. The amount of punitive damages, if awarded, could be material. The Company intends to vigorously oppose the claims for punitive damages and will file an appeal after trial if punitive damages are awarded. Based on the existence of several significant uncertainties related to punitive damages, the Company cannot currently predict an outcome in this matter and is unable to reasonably estimate a range of loss at this time.

### Garfield Litigation

As previously reported on May 10, 2016, Robert Garfield, on behalf of himself and all other similarly situated public holders of Company's common stock, filed a Verified Class Action and Derivative Complaint (the "Complaint") against the Company, Gordon G. Pratt, Hassan R. Baqar, Larry G. Swets, Jr., John T. Fitzgerald, Joshua Horowitz, Leo Christopher Saenger III, and Thomas D. Sargent (the "Defendants") in the Circuit Court of Du Page County, Illinois. In his Complaint, Mr. Garfield alleged that (1) the Defendants' efforts to consummate the Business Combination were "ultra vires" acts in violation of the Company's amended and restated certificate of incorporation (the "Charter"), (2) the Defendants breached their fiduciary duties to the stockholders in negotiating and approving the merger, and (3) the Defendants filed a proxy statement that was incomplete and misleading. The Company filed a motion to dismiss on November 14, 2016 and, on August 3, 2017, the Circuit Court of Du Page County, Illinois, granted the Company's motion to dismiss, with prejudice. On September 1, 2017, Garfield filed a Notice of Appeal of the trial court's ruling. As of December 31, 2017 the appeal was dismissed with prejudice.

### **Item 4. Mine Safety Disclosures**

Not applicable.

Item 5. Market for Registrant's Common Equity, Related Stockholder Matters and Issuer Purchases of Equity Securities

#### **Market Information**

Our units, common stock, warrants included in the units (our "public warrants"), and rights were traded on The Nasdaq Capital Market under the symbols "TFSCU," "TFSCW," and "TFSCR," respectively from July 16, 2014 to July 13, 2016, when our units, common stock, public warrants and rights commenced trading on the OTCQB under the same trading symbols. Upon the consummation of the Business Combination, our units separated into their component share of common stock and warrant and each outstanding right converted into one-tenth of one share of our common stock. On November 16, 2016, our common stock began trading again on The Nasdaq Capital Market under the symbol "LMB." Our public warrants continue to be quoted on the OTCQB under the symbol "LMBHW." The following table sets forth the high and low sales prices for our common stock and public warrants for the periods presented.

As of December 29, 2017, the closing price of our common stock on The Nasdaq Capital Market was \$13.83 and the closing price of our public warrants on the OTCQB was \$2.15.

	Common Stock		<b>Public Warrants</b>	
	High	Low	High	Low
Fiscal 2017				
First Quarter	\$14.74	\$13.36	\$2.59	\$2.00
Second Quarter	\$13.99	\$11.14	\$2.20	\$1.17
Third Quarter	\$14.15	\$11.61	\$1.99	\$1.56
Fourth Quarter	\$15.22	\$11.95	\$2.25	\$1.47
Fiscal 2016				
First Quarter	\$10.00	\$ 9.77	\$0.25	\$0.11
Second Quarter	\$10.35	\$ 8.00	\$0.45	\$0.12
Third Quarter	\$12.70	\$ 6.75	\$1.43	\$0.20
Fourth Quarter	\$16.20	\$11.55	\$2.87	\$1.20

#### **Holders**

At March 30, 2018, there were approximately 75 holders of record of our common stock and 2 holders of record of our public warrants. In addition, there were approximately 59 holders of record of our Merger Warrants (as defined below) and 59 holders of record of our Additional Merger Warrants (as defined below).

#### **Dividends**

No dividends have been declared or paid on our shares of common stock. We currently intend to retain all available funds and any future earnings for use in the operation of our business, and therefore we do not anticipate paying any cash dividends in the foreseeable future. Any future determination to pay dividends will be at the discretion of our board of directors and will depend upon our financial condition, results of operations, cash flows, capital requirements, and other factors that our board of directors deems relevant. Our ability to pay dividends is limited by our Credit Agreement. Our ability to pay dividends may also be restricted by the terms of any future credit agreement or any future debt or preferred securities.

#### Item 6. Selected Financial Data

We are a smaller reporting company as defined in Rule 12b-2 of the Exchange Act; therefore, pursuant to Item 301(c) of Regulation S-K, we are not required to provide the information required by this Item.

### Item 7. Management's Discussion and Analysis of Financial Condition and Results of Operations

The following discussion should be read in conjunction with the Consolidated Financial Statements and related notes thereto included elsewhere in this Annual Report on Form 10-K. In addition to historical information, this discussion contains forward-looking statements that involve risks, uncertainties and assumptions that could cause actual results to differ materially from our management's expectations. Factors that could cause such differences are discussed in "Forward-Looking Statements" and "Risk Factors" in this annual report. We assume no obligation to update any of these forward-looking statements.

#### Overview

We are an industry-leading commercial specialty contractor in the areas of HVAC, plumbing, electrical and building controls through design and construction of new and renovated buildings, maintenance services, energy retrofits and equipment upgrades for private customers and federal, state, and local public agencies in Florida, California, Massachusetts, New Jersey, Pennsylvania, Delaware, Maryland, Washington DC, Virginia, West Virginia, Ohio and Michigan. We operate our business in two segments, (i) Construction, in which we generally manage large construction or renovation projects that involve primarily HVAC, plumbing, or electrical services, and (ii) Service, in which we provide facility maintenance or services primarily on HVAC, plumbing or electrical systems. Our market sectors primarily include the following:

- Healthcare, including research, acute and outpatient not-for-profit, for-profit facilities and pharmaceutical and biotech;
- Education, including colleges, universities, research centers and K-12 public and private facilities;
- Sports & Amusement, including arenas, rides and related facilities;
- Transportation, including passenger terminals and maintenance facilities for rail and airports;
- Government facilities, including federal, state and local agencies;
- Hospitality, including hotels and resorts;
- Corporate and commercial office buildings, including new builds and interior fit-outs;
- Retail and mixed use:
- Residential multifamily apartment buildings (excluding condominiums);
- Mission Critical, facilities including data centers; and
- Industrial manufacturing.

Limbach was founded in 1901, and maintains an established brand within the industry. We believe we are viewed as a value added and trusted partner by our customers, which include building owners, general contractors ("GCs") and construction managers ("CMs").

We also construct new buildings, additions and provide renovations of existing buildings for owners, GCs and CMs. In addition, we provide services to building owners that are centered on HVAC, plumbing, and electrical building systems, which typically include ongoing maintenance, upgrades to existing building systems, energy retrofits and delivering general construction services.

### Construction Segment

Our construction offerings for owners, GCs, and CMs include the following:

- Competitive lump sum bidding (including plan and specification bidding with select qualified competitors);
- Design/Assist services, for which we typically contract on a negotiated basis to maintain a project budget, and occasionally are contracted on a lump sum basis;
- Integrated project delivery ("IPD"), for which we contract on a negotiated basis to collaborate with a team to establish a target budget and execute on a project within the target budget;

- Design/Build, which services are provided on either a negotiated basis or through competitive bidding; and
- Performance contracting, for which we assess a building owner's facilities and offer a proposal to reduce energy and operating costs, and when successful, we often perform ongoing maintenance of the building systems.

Our specialty contracting is provided through either our special projects division or our construction segment. Special projects typically range in value from \$5,000 to \$1 million. Construction projects typically range in value from \$1 million to \$100 million. Actual contracts may be below or above these stated ranges depending upon the actual project requirements.

We possess the ability to provide design services in-house through our design center located in Orlando, Florida. We sell the majority of our services by leading with our engineered solutions, which we believe are highly valued by our select customer base and drive higher margin outcomes.

### Services Segment

Our services primarily include the following categories:

- Specialty contracting, including the design and construction of HVAC, plumbing and/or electrical systems within commercial and institutional buildings;
- General contracting, including construction on projects that primarily involve HVAC, plumbing and/ or electrical;
- Maintenance of HVAC, plumbing and/or electrical systems;
- Service projects for system and equipment upgrades, including energy retrofits;
- Emergency service work, which we refer to as "Spot Work";
- Water treatment;
- Automatic temperature controls ("ATC"); and
- Performance contracting, including significant building energy retrofits.

Typical maintenance and water treatment agreements range in value from \$2,500 to over \$200,000. Service projects typically range in value from \$1,000 to \$500,000. Spot work varies in value and is typically billed at preapproved billing rates. ATC projects vary in size from \$10,000 to over \$250,000. Specialty contracting, general contracting and performance contracting can range from \$100,000 to \$100 million. The durations of our contracts generally range from six months to three years. While these ranges are typical for our services, certain projects may be below or above these stated ranges.

### **JOBS Act**

We are an "emerging growth company" ("EGC") pursuant to the JOBS Act. The JOBS Act contains provisions that, among other things, reduce certain reporting requirements for qualifying companies. Under the JOBS Act, we will remain an EGC until the earliest of:

- December 31, 2019 (the last day of the fiscal year following the fifth anniversary of our initial public offering of common equity securities);
- the last day of the fiscal year in which we have annual gross revenue of \$1.07 billion or more;
- the date on which we have, during the previous three-year period, issued more than \$1.0 billion in non-convertible debt; and
- the date on which we are deemed to be a "large accelerated filer," which will occur at such time as
  the Company has an aggregate worldwide market value of common equity securities held by
  non-affiliates of \$700.0 million or more as of the last business day of our most recently completed
  second fiscal quarter.

Pursuant to Section 107(b) of the JOBS Act, as an EGC we elected to delay adoption of accounting pronouncements newly issued or revised after April 5, 2012 applicable to public companies until such pronouncements are made applicable to private companies. As a result, our financial statements may not be comparable to the financial statements of issuers who are required to comply with the effective dates for new or revised accounting standards that are applicable to public companies.

#### **Industry Forecast**

Industry forecasting by Dodge Data and Analytics, FMI and the AIA anticipate continued growth in all of our sectors in the near and midterm. As noted in FMI's Fourth Quarter 2017 Construction Outlook report, our top four sectors Healthcare, Education, Sports & Amusement, and Transportation are projected to be relatively stable, with growth in line with the rate of inflation through 2021. Combining the expansion of the market opportunities, our competitive differentiation and the growth strategies we are employing, we believe we will continue to realize steady sales and improve margin opportunities.

Trends that could affect the Company's business are discussed in "Risk Factors-Risks Related to Our Business and Industry" in Item 1A.

#### **Key Components of Consolidated Statements of Operations**

#### Revenue

We generate revenue principally from fixed-price construction contracts to deliver HVAC, plumbing, and electrical construction services to our customers. The duration of our contracts generally range from six months to three years. Revenue from fixed price contracts are recognized on the percentage-of-completion method, measured by the relationship of total cost incurred to total estimated contract costs (cost-to-cost method). Revenue from time and materials service contracts is recognized as services are performed. We believe that our extensive experience in HVAC, plumbing, and electrical projects, and our internal cost review procedures during the bidding process, enable us to reasonably estimate costs and mitigate the risk of cost overruns on fixed price contracts.

We generally invoice customers on a monthly basis, based on a schedule of values that breaks down the contract amount into discrete billing items. Costs and estimated earnings in excess of billings on uncompleted contracts are recorded as an asset until billable under the contract terms. Billings in excess of costs and estimated earnings on uncompleted contracts are recorded as a liability until the related revenue is recognizable.

## Cost of Revenue

Cost of revenue primarily consists of the labor, equipment, material, subcontract, and other job costs in connection with fulfilling the terms of our contracts. Labor costs consist of wages plus taxes, fringe benefits, and insurance. Equipment costs consist of the ownership and operating costs of company-owned assets, in addition to outside-rented equipment. If applicable, job costs include estimated contract losses to be incurred in future periods. Due to the varied nature of our services, and the risks associated therewith, contract costs as a percentage of contract revenue have historically fluctuated and we expect this fluctuation to continue in future periods.

#### Selling, General and Administrative Expenses

Selling, general and administrative expenses consist primarily of personnel costs for our administrative, estimating, human resources, safety, information technology, legal, finance and accounting employees and executives. Also included are non-personnel costs, such as travel-related expenses, legal and other professional fees and other corporate expenses to support the growth of our business and to meet the compliance requirements associated with operating as a public company. Those costs include accounting, human resources, information technology, legal personnel, additional consulting, legal and audit fees, insurance costs, board of directors' compensation and the costs of achieving and maintaining compliance with Section 404 of the Sarbanes-Oxley Act.

#### Amortization of Intangibles

Amortization expense represents periodic non-cash charges that consist of amortization of various intangible assets primarily including leasehold interests, customer relationships — Service and Construction and Service backlogs.

#### Other Income/Expense

Other income/expense consists primarily of interest expense incurred in connection with our debt, net of interest income and gains and losses on the sale of property and equipment. Deferred financing costs are amortized to interest expense using the effective interest method. For the Successor period from July 20, 2016 through December 31, 2016, the Company incurred a loss from early extinguishment of debt.

#### Provision for Income Taxes

The Predecessor financial information included herein reflects our results as a limited liability company taxed as a partnership for federal income purposes. As a partnership, our profits were not taxed at the entity level. Following the Business Combination, we are being taxed as a C Corporation and our financial results include the effects of federal income taxes which will be paid at the parent level.

The Successor's provision for income taxes includes federal, state and local taxes. The Company accounts for income taxes in accordance with ASC Topic 740 — Income Taxes, which requires the use of the asset and liability method. Under this method, deferred tax assets and liabilities and income or expense is recognized for the expected future tax consequences of temporary differences between the financial statement carrying values and their respective tax bases, using enacted tax rates expected to be applicable in the years in which the temporary differences are expected to reverse. Changes in deferred tax assets and liabilities are recorded in the provision for income taxes.

#### **Business Combination**

As a result of the Business Combination, the Company was the acquirer for accounting purposes and LHLLC was the acquiree and accounting predecessor. The Company's financial statement presentation for the combined year 2016 distinguishes the Company's presentations into two distinct periods, the period up to the closing date of the Business Combination (Predecessor) and the period including and after that date (Successor). The Business Combination was accounted for as a business combination using the acquisition method of accounting, and the Successor financial statements reflect a new basis of accounting that is based on the fair value of the net assets acquired. Determining the fair value of certain assets and liabilities assumed is judgmental in nature and often involves the use of significant estimates and assumptions. See Note 4—Business Combination in the Notes to Consolidated Financial Statements for a discussion of the estimated fair values of assets and liabilities recorded in connection with the Company's acquisition of LHLLC.

#### **Operating Segments**

We manage and measure the performance of our business in two operating segments: Construction and Service. These segments are reflective of how the Company's Chief Operating Decision Maker ("CODM") reviews operating results for the purposes of allocating resources and assessing performance. Our CODM is comprised of our Chief Executive Officer, Chief Financial Officer and Chief Operating Officer. The CODM evaluates performance and allocates resources based on operating income, which is profit or loss from operations before "other" corporate expenses, income tax provision (benefit) and dividends on redeemable convertible preferred stock, if any.

The accounting policies of the segments are the same as those described in the summary of significant accounting policies below in Note 2 — Significant Accounting Policies in the Notes to Consolidated Financial Statements. Our CODM evaluates performance based on income from operations of the respective branches after the allocation of corporate office operating expenses. In accordance with ASC Topic 280 — Segment Reporting, the Company has elected to aggregate all of the construction branches into one Construction reportable segment and all of the service branches into one Service reportable segment. All transactions between segments are eliminated in consolidation. Our Corporate departments provide general and administrative support services to our two operating segments. We allocate costs between segments for selling,

general and administrative expenses and depreciation expense. Some selling, general and administrative expenses such as executive and administrative salaries and payroll expenses, corporate marketing, corporate depreciation and amortization, and consulting, accounting and corporate legal fees are not allocated to segments because the allocation method would be arbitrary and would not provide an accurate presentation of operating results of segments; instead these types of expenses are maintained as a corporate expense. See Note 14 — Operating Segments in the Notes to Consolidated Financial Statements.

We do not identify capital expenditures and total assets, including goodwill, by segment in our internal financial reports due in part to the shared use of a centralized fleet of vehicles and specialized equipment. Interest expense is not allocated to segments because of the corporate management of debt service.

The Company had a single construction segment customer that accounted for approximately 15% of consolidated total revenues for the year ended December 31, 2017. For the Successor period from July 20, 2016 through December 31, 2016 and for the Predecessor period from January 1, 2016 through July 19, 2016, this same construction segment customer represented approximately 24% and 11% of the Company's consolidated total revenues, respectively. This resulted from a construction project which commenced in early 2016, of which the majority of the construction work was completed by the fourth quarter of 2017 with the contract to be closed out in 2018.

## Comparison of Results of Operations for the year ended December 31, 2017 (Successor), July 20, 2016 through December 31, 2016 (Successor) and January 1, 2016 through July 19, 2016 (Predecessor)

The following table presents operating results for the year ended December 31, 2017 (Successor), July 20, 2016 through December 31, 2016, (Successor) and January 1, 2016 through July 19, 2016 (Predecessor) in absolute terms and expressed as a percentage of total revenue:

	Successor		Successor		Predecessor			
(Amounts in thousands except	January throu December	ıgh	July 20, 2016 through December 31, 2016		through throu		January 1 throug July 19, 2	h
for percentages)	(\$)	(%)	(\$)	(%)	(\$)	(%)		
<b>Statement of Operations Data:</b>								
Revenue:								
Construction	\$391,364	80.6%	\$181,663	80.5%	\$183,100	82.7%		
Service	94,375	<u>19.4</u> %	43,941	19.5%	38,291	<u>17.3</u> %		
Total revenue	485,739	100.0%	225,604	100.0%	221,391	100.0%		
Gross profit:								
Construction	44,790	$11.4\%^{(1)}$	17,821	$9.8\%^{(1)}$	20,300	$11.1\%^{(1)}$		
Service	20,833	$22.1\%^{(2)}$	9,356	21.3%(2)	8,180	$21.4\%^{(2)}$		
Total gross profit	65,623	13.5%	27,177	12.0%	28,480	12.9%		
Selling, general and administrative:								
Construction	25,764	$6.6\%^{(1)}$	10.628	5.9% <sup>(1)</sup>	11.680	$6.4\%^{(1)}$		
Service	13,888	$14.7\%^{(2)}$	5,460	12.4% <sup>(2)</sup>	6,302	16.5% <sup>(2)</sup>		
Corporate	16,371	$3.4\%^{(3)}$	8,337	$3.7\%^{(3)}$	6,033	$2.7\%^{(3)}$		
Total selling, general and								
administrative expenses	56,023	11.5%	24,425	10.8%	24,015	10.8%		
Amortization of intangibles	3,582	0.7%	3,103	1.4%		0.0%		
Operating income (loss):								
Construction	19.026	$4.9\%^{(1)}$	7.193	$4.0\%^{(1)}$	8.620	$4.7\%^{(1)}$		
Service	6,945	$7.4\%^{(2)}$	3,896	$8.9\%^{(2)}$	1,878	$4.9\%^{(2)}$		
Corporate	(19,953)	_	(11,440)	_	(6,033)	_		
Total operating income (loss)	6,018	1.2%	(351)	-0.2%	4,465	2.0%		
Other expenses (Corporate)	2,155	0.4%	4,218	1.9%	1,897	0.9%		
(Loss) income before provision for								
income taxes	3,863	0.8%	(4,569)	2.0%	2,568	1.2%		
Income tax (provision) benefit	(3,151)	0.6%	3,871	1.7%		0.0%		
Net (loss) income	<u>\$ 712</u>	0.1%	<u>\$ (698)</u>	0.3%	\$ 2,568	1.2%		

<sup>(1)</sup> As a percentage of Construction revenue.

<sup>(2)</sup> As a percentage of Service revenue.

<sup>(3)</sup> As a percentage of Total revenue.

#### Comparison of select financial data:

	Successor	Successor	Predecessor		
	January 1, 2017 through December 31, 2017	July 20, 2016 through December 31, 2016	January 1, 2016 through July 19, 2016	2017 Con Increase/(D	
(Amounts in thousands except for percentages)	(\$)	(\$)	(\$)	\$	%
Revenue:					
Construction	\$391,364	\$181,663	\$183,100	\$26,601	7.3%
Service	94,375	43,941	38,291	12,143	14.8%
Total revenue	485,739	225,604	221,391	38,744	8.7%
Gross profit:					
Construction	44,790	17,821	20,300	6,669	17.5%
Service	20,833	9,356	8,180	3,297	18.8%
Total gross profit	65,623	27,177	28,480	9,966	17.9%
Selling, general and administrative expenses:					
Construction	25,764	10,628	11,680	3,456	15.5%
Service	13,888	5,460	6,302	2,126	18.1%
Corporate	16,371	8,337	6,033	2,001	13.9%
Total selling, general and administrative					
expenses	56,023	24,425	24,015	7,583	15.7%
Amortization of intangibles	3,582	3,103	_	479	15.4%
Operating income (loss):					
Construction	19,026	7,193	8,620	3,213	20.3%
Service	6,945	3,896	1,878	1,171	20.3%
Corporate	(19,953)	(11,440)	(6,033)	(2,480)	<u>-14.2</u> %
Operating income (loss)	\$ 6,018	\$ (351)	\$ 4,465	\$ 1,904	46.3%

#### Revenue

Revenue was \$485.7 million for the year ended December 31, 2017 (Successor) as compared to \$225.6 million for July 20, 2016 through December 31, 2016 (Successor) and \$221.4 million for January 1, 2016 through July 19, 2016 (Predecessor). Revenue increased \$38.7 million, or 8.7%, for the year ended December 31, 2017 (Successor) as compared to the comparable 2016 period. Construction revenue increased by \$26.6 million, or 7.3%, and Service revenue increased by \$12.1 million, or 14.8%. The increase in Construction revenue was primarily driven by growth in the Mid-Atlantic, Michigan, and Eastern Pennsylvania regions and partially offset by a decline in the Southern California and New England regions. The \$12.1 million increase in Service revenue resulted primarily from the Company's focus over recent years on developing longer term customer relationships and sales of larger service owner-direct projects and contracts and growth in the maintenance contract base. Growth in Michigan, Florida and Southern California caused the overall service revenue increase.

#### Gross Profit

Gross profit was \$65.6 million for the year ended December 31, 2017 (Successor) as compared to \$27.2 million for July 20, 2016 through December 31, 2016 (Successor) and \$28.5 million for January 1, 2016 through July 19, 2016 (Predecessor). Gross profit increased \$10.0 million, or 17.9% during calendar 2017 as compared to 2016. Construction gross profit increased \$6.7 million, or 17.5%. Service gross profit increased \$3.3 million, or 18.8%. The total gross profit percentage increased from 12.5% for the combined periods in 2016 to 13.5% for the year ended December 31, 2017, mainly driven by improved project execution in certain branches, favorable contract terms, and overall market pricing improvement. The construction segment gross profit percentage increased from 10.4% for the combined periods in 2016 to 11.4%

for the year ended December 31, 2017 for the same reasons. The service segment gross profit percentage increased from 21.3% for the combined periods in 2016 to 22.1% for the year ended December 31, 2017 because of the growing maintenance contract base and accompanying gross profit percentage and growth in spot revenue and margin.

#### Selling, General and Administrative Expenses

Selling, general and administrative expenses were \$56.0 million for the year ended December 31, 2017 (Successor) as compared to \$24.4 million for July 20, 2016 through December 31, 2016 (Successor) and \$24.0 million for January 1, 2016 through July 19, 2016 (Predecessor). Selling, general and administrative expenses increased \$7.6 million, or 15.7%, during the year ended December 31, 2017 as compared to 2016. This increase comprises \$1.7 million of 2017 stock-based compensation expenses from the issuance of service-based and performance-based restricted stock units as well as other incremental public company expenses totaling \$1.4 million. These public company expenses included incremental professional accounting, legal and consulting fees related to the transition from private company status to public company status, some of which will be nonrecurring, and becoming Sarbanes Oxley compliant. Additionally, we incurred \$3.3 million in higher salary and benefits costs related to new hires at several branches and corporate. We also incurred \$0.4 million pre-engineering costs, \$0.1 million of incremental rent costs in our Florida location and another \$0.3 million in incremental rent and other relocation-related charges at our Southern California location. The higher compensation and rental costs were incurred in support of the Company's growth and plans for continued expansion. Selling, general and administrative expenses as a percentage of revenues were 11.5% for the successor periods for the year ended December 31, 2017 and 10.8% for the period from July 20, 2016 through December 31, 2016 and 10.8% for the period from January 1, 2016 through July 19, 2016.

For the period from January 1, 2016 through July 19, 2016 (Predecessor), the Company incurred \$1.5 million related to stock option compensation expense incurred in connection with the Business Combination, as compared to the period from July 20, 2016 to December 31, 2016, when the Company incurred transaction costs of \$0.1 million and other compensation expense of \$0.6 million related to the Business Combination, along with an increase in professional fees of \$2.6 million in conjunction with the Business Combination and public company reporting related expenses, and legal fees related to a specific construction project. Depreciation included in selling, general and administrative expense increased by approximately \$0.4 million due in large part to the revaluation of assets related to the Business Combination. The remaining increase was primarily due to an increase in the salary and benefits for selling and support staff at corporate, additional incentive accrual and additional staff in Michigan, New England, Eastern Pennsylvania and Southern California to support backlog.

#### Amortization of Intangibles

Total amortization expense for the amortizable intangible assets was \$3.6 million for the year ended December 31, 2017 (Successor) and \$3.1 million for July 20, 2016 through December 31, 2016 (Successor). There were no intangible assets in the Predecessor periods, and accordingly no amortization expense.

#### Other Expenses

Other expenses totaled \$2.2 million for the year ended December 31, 2017 (Successor) as compared to \$4.2 million for July 20, 2016 through December 31, 2016 (Successor) and \$1.9 million for January 1, 2016 through July 19, 2016 (Predecessor). Other expense decreased \$4.0 million, or 64.8%, for the year ended December 31, 2017 as compared to the comparable period for 2016, due to a decrease in interest expense of \$1.7 million and the absence of subordinated debt in the year ended December 31, 2017. The 2016 Successor period also included a \$2.2 million loss from the early extinguishment of subordinated debt.

#### Provision for Income Taxes

The Company's current income tax expense and deferred income tax expense was \$2.5 million and \$0.6 million, respectively, for the year ended December 31, 2017. The Company's current income tax expense and deferred income tax expense was \$17 thousand and \$3.9 million, respectively, for the period from July 20, 2016 through December 31, 2016 (Successor). The Company had a net deferred tax asset of

\$3.7 million as of December 31, 2017 and \$4.3 million as of December 31, 2016. There were no valuation allowances recorded as of December 31, 2017 or December 31, 2016. Prior to the Business Combination, the Company had a deferred tax asset of \$2.4 million which was offset by an equivalent valuation allowance. The valuation allowance was recorded due to management's assumptions and judgments regarding the recoverability of the deferred tax asset, based on the more likely than not criterion. Upon the consummation of the Business Combination, management determined that no valuation allowance was required and it was reversed. This resulted in \$2.4 million of deferred income tax benefit.

As part of purchase accounting, the Company was required to record all of the Predecessor's acquired assets and liabilities at their acquisition date fair value. The Company established deferred tax assets as well as deferred tax liabilities related to various asset classes through the purchase price allocation.

On December 22, 2017, the U.S. Tax Cuts and Jobs Act ("Tax Reform Act") was signed into law. The Tax Reform Act significantly revised the U.S. corporate income tax regime by, among other things, lowering the U.S. corporate tax rate from 35% to 21%, effective January 1, 2018. As a result of the Tax Reform Act, the Company recorded a tax expense of \$1.7 million due to a remeasurement of deferred tax assets and liabilities in the fourth quarter of 2017.

See Note 13 — Income Taxes in the Notes to Consolidated Financial Statements.

#### **Construction and Service Backlog Information**

Our contract backlog consists of the remaining unearned revenue on awarded contracts. Backlog is not a term recognized under GAAP; however, it is a common measurement used in our industry. Once we have successfully negotiated a project and have received written confirmation of the contract being awarded to us, we record the value of the contract as backlog. Consequently, contract backlog is also an important factor we use to monitor our business. The duration of our contracts vary significantly from months to years and our backlog is subject to increases as projects are added. Our backlog does not necessarily represent the amount of work that we are currently negotiating or pursuing at any given time. It is also subject to change as contract backlog can increase or decrease due to contract change orders.

Given the multi-year duration of many of our contracts, backlog revenue is expected to be earned over a period that will extend one year. Many of our contracts contain provisions that allow the contract to be canceled at any time; however, if this occurs, we can generally recover costs incurred up to the date of cancellation.

Construction backlog at December 31, 2017 and December 31, 2016 was \$426.7 million and \$390.2 million, respectively. The increase in Construction backlog was driven by an increase in new construction projects in the Mid-Atlantic and Michigan branches, offset by decreases in construction projects in Florida, Ohio and New England. Of the Construction backlog at December 31, 2017, we expect to recognize approximately \$302.0 million by the end of 2018. In addition, Service backlog as of December 31, 2017 and December 31, 2016 was \$34.7 million and \$44.1 million, respectively. Service backlog decreased due to lower than expected sales of owner direct and MEP prime projects in the Mid-Atlantic and Florida branches. Because of the short duration of our service work, we expect approximately 90% of this backlog to be recognized by the end of 2018.

Upon the closing of the Business Combination, the Company recognized intangible assets for the fair value of both Construction and Service backlogs. See Note 4 — Business Combination in the Notes to Consolidated Financial Statements.

#### Seasonality, Cyclicality and Quarterly Trends

Severe weather can impact our operations. In the northern climates where we operate, and to a lesser extent the southern climates as well, severe winters can slow our productivity on construction projects, which shifts revenue and gross profit recognition to a later period. Our maintenance operations may also be impacted by mild or severe weather. Mild weather tends to reduce demand for our maintenance services, whereas severe weather may increase the demand for our maintenance and spot services. Our operations also experience mild cyclicality, as building owners typically work through maintenance and capital projects at an increased level during the third and fourth calendar quarters of each year.

#### **Liquidity and Capital Resources**

#### **Cash Flows**

Our liquidity needs relate primarily to the provision of working capital (defined as current assets less current liabilities) to support operations, funding of capital expenditures, and investment in strategic opportunities. Historically, liquidity has been provided by operating activities and borrowing from commercial banks and institutional lenders.

The following table presents summary cash flow information for the periods indicated:

	Successor		Predecessor		
(in thousands)	January 1, 2017 through December 31, 2017	July 20, 2016 through December 31, 2016	January 1, 2016 through July 19, 2016		
Net cash provided by (used in)					
Operating activities	\$(4,065)	\$ 3,114	\$ 1,639		
Investing activities	(3,234)	(13,353)	(2,107)		
Financing activities	519	17,623	(5,401)		
Net increase (decrease) in cash	<u>\$(6,780)</u>	<u>\$ 7,384</u>	<u>\$(5,869)</u>		
Noncash investing and financing transactions:					
Property and equipment financed with capital leases	\$ 1,801	\$ 1,259	\$ 1,014		
Interest paid	\$ 1,882	\$ 3,390	\$ 693		
Financed insurance premium	\$ 2,135	\$ —	\$ —		

Our cash flows are primarily impacted from period to period by fluctuations in working capital. Factors such as our contract mix, commercial terms, days sales outstanding ("DSO"), and delays in the start of projects may impact our working capital. In line with industry practice, we accumulate costs during a given month then bill those costs in the current month for many of our contracts. While labor costs associated with these contracts are paid weekly and salary costs associated with the contracts are paid bi-weekly, certain subcontractor costs are generally not paid until we receive payment from our customers (contractual "pay-if-paid" terms). We have not historically experienced a large volume of write-offs related to our receivables and our unbilled revenue on contracts in progress. We regularly assess our receivables and costs in excess of billings for collectability and provide allowances for doubtful accounts where appropriate. We believe that our reserves for doubtful accounts are appropriate as of December 31, 2017, but adverse changes in the economic environment may impact certain of our customers' ability to access capital and compensate us for our services, as well as impact project activity for the foreseeable future.

The following table represents our summarized working capital information:

	As of Dec	December 31,		
(in thousands, except ratios)	2017	2016		
Current assets	\$ 166,260	\$ 155,183		
Current liabilities	(135,484)	(126,729)		
Net working capital	\$ 30,776	\$ 28,454		
Current ratio*	1.23	1.22		

<sup>\*</sup> Current ratio is calculated by dividing current assets by current liabilities.

#### Cash Flows Provided by (Used in) Operating Activities

Cash flows provided by (used in) operating activities were \$(4.1) million for the year ended December 31, 2017 (Successor) as compared to \$3.1 million for the period from July 20, 2016 through December 31, 2016 (Successor) and \$1.6 million for the period from January 1, 2016 through July 19, 2016 (Predecessor). For the year ended December 31, 2017 and the combined calendar year 2016, operating activities used \$(4.1) million and provided \$4.8 million of cash and cash equivalents, respectively. For the

year ended December 31, 2017, we experienced an increase in net receivables of \$15.6 million and an increase in costs and estimated earnings in excess of billings on uncompleted contracts ("underbilled position") of \$1.0 million along with a decrease in billings in excess of costs and estimated earnings on uncompleted contracts ("overbilled position") of \$10.6 million and an increase in accounts payable of \$10.4 million. The increase in receivables and payables was due to an increase in revenue volume. Our combined 2017 cash usage pertaining to over and underbilled positions was \$11.7 million, of which \$11.2 million results from the winding down of three major projects in two of our locations. Our accrued taxes payable at December 31, 2017 (Successor) increased by \$2.2 million from December 31, 2016 (Successor) due to positive income before income taxes during the period ending December 31, 2017 (Successor) when compared to a pre-tax loss for the Successor period July 20, 2016 through December 31, 2016. Non-cash charges for depreciation and amortization increased by \$1.8 million to \$9.1 million for the year ended December 31, 2017 from \$5.7 million for the period July 20, 2016 through December 31, 2016 (Successor) and \$1.6 million for the period January 1, 2016 through July 19, 2016 (Predecessor) due primarily to the amortization of intangible assets acquired as part of the acquisition of LHLLC beginning in the third quarter of 2016. The decrease in deferred tax assets of \$0.6 million year over year is comprised of a \$1.1 million increase through operations as a result of increasing deductible temporary differences (primarily related to accrued expenses and intangibles) that was offset by a \$1.7 million reduction due to the remeasurement of the deferred tax assets and liabilities on December 22, 2017 as a result of the Tax Cuts and Jobs Act (the "Tax Reform Act"), which reduces the federal corporate tax rate from 35% to 21% effective January 1, 2018.

#### Cash Flows Used in Investing Activities

Cash flows used in investing activities were \$3.2 million for the year ended December 31, 2017 (Successor) as compared to \$13.4 million for the period from July 20, 2016 through December 31, 2016 (Successor) and \$2.1 million for the period from January 1, 2016 through July 19, 2016 (Predecessor). Cash used in investing activities for the year ended December 31, 2017 of \$3.2 million represented cash outflows for capital expenditures, offset by \$0.1 million in proceeds from the sale of property and equipment. The change in cash flows used in investing activities for the Successor period is primarily as a result of \$32.2 million cash used in the acquisition of LHLLC offset by the receipt of \$18.0 million that was released from the 1347 Capital trust account. Cash used in investing activities for the Predecessor period from January 1, 2016 through July 19, 2016 of \$2.1 million represented cash outflows for capital expenditures.

The majority of our 2017 capital additions pertain to additional vehicles, tools and equipment, computer software and hardware purchases, new leaseholds, and office furniture and office-related leasehold improvements. We also obtained the use of various assets through operating and capital leases, which reduced the level of capital expenditures that would have otherwise been necessary to operate our business.

#### Cash Flows Provided by (Used in) Financing Activities

Cash flows provided by (used in) financing activities was \$0.5 million for the year ended December 31, 2017 (Successor) as compared to \$17.6 million for July 20, 2016 through December 31, 2016 (Successor) and \$(5.4) million for January 1, 2016 through July 19, 2016 (Predecessor). At December 31, 2017, the Company had a bank overdraft of \$7.8 million, representing an increase in the Company's short-term obligation to its bank. Bank overdrafts represent outstanding checks in excess of cash on hand with a specific financial institution as of any balance sheet date. For the year ended December 31, 2017, we borrowed \$111.6 million and repaid a total of \$105.9 million on the Credit Agreement Revolver (as defined below), paid \$4.1 million to redeem 120,000 preferred shares (including \$0.2 million of a preferred stock share redemption premium), made repayments of \$4.9 million on the Credit Agreement Term Loan (as defined below), made capital lease payments of \$1.7 million, and paid \$2.1 million for insurance premiums previously financed.

The following table reflects our available funding capacity as of December 31, 2017:

(in thousands)			
Cash & cash equivalents		\$	626
Credit agreement:			
Undrawn amount on revolving credit facility	\$19,342		
Outstanding letters of credit	(3,490)		
Net credit agreement capacity available		_1:	5,852
Total available funding capacity		\$10	6,478

On July 20, 2016, concurrently with the closing of the Business Combination, the Company entered into a \$25.0 million revolving credit facility (the "Credit Agreement Revolver"), a \$24.0 million term loan (the "Credit Agreement Term Loan") and a \$13.0 million subordinated loan. The Company repaid in full its previous subordinated debt facility of \$23.6 million, its revolving credit facility of \$8.3 million and made term loan payments of \$1.3 million. At the closing of the Business Combination, the Company also received proceeds of \$9.9 million from the issuance of redeemable preferred convertible preferred stock. In December 2016, the Company repaid all amounts outstanding under the Subordinated Loan Agreement, including deferred interest and prepayment penalties, totaling \$15.3 million in full settlement of the Subordinated Loan Agreement.

For January 1, 2016 through July 19, 2016 (Predecessor), we used cash and cash equivalents of \$5.4 million, in financing activities, primarily due to net reduction of long-term debt in the form of revolver credit of \$3.5 million, term loan payments of \$1.0 million, and capital lease payments of \$0.7 million.

#### **Cash Flow Summary**

Our cash used in operating activities for the year ended December 31, 2017 was due to the commencement of new projects and billing and collections that were not at a sufficient level to support the short-term needs for project start-ups. Billing and collections on both construction and service projects are increasing on a monthly basis and management expects this operating cash flow trend will improve as these projects mature, cash is collected, and profits increase. Management further expects that high volumes of service work, which is less sensitive to the cash flow issues presented by large construction projects, will further continue to positively impact our cash flow trends.

We believe our current cash and cash equivalents of \$0.6 million, cash to be received from existing and new customers, and availability of borrowing under a revolving line of credit under our Credit Agreement (pursuant to which we had \$15.9 million of availability as of December 31, 2017) will be sufficient to meet our working capital and capital expenditure requirements for at least the next 12 months. Additionally, we expect that certain non-cash items, certain permanent book-tax differences originating in the ordinary course of business, and certain additional temporary differences between book and tax basis resulting from the Business Combination will mitigate our cash outflow until such items are completely utilized, and therefore add to liquidity in the near term.

Our future capital requirements will depend on many factors, including revenue growth and costs incurred to support it, and increased selling, general and administrative expenses to support the anticipated growth in our operations and regulatory requirements as a new public company. Our capital expenditures in future periods are expected to grow in line with our business. To the extent that existing cash and cash from operations are not sufficient to fund our future operations, we may need to raise additional funds through public or private equity or additional debt financing. Although we currently are not a party to any agreement with any third parties with respect to potential investments in, or acquisitions of, businesses, we may enter into these types of arrangements in the future, which could also require us to seek additional equity or debt financing. Additional funds may not be available on terms favorable to us or at all.

#### **Debt and Related Obligations**

In January 2016, we amended our prior credit facility, resulting in a \$35.0 million line of credit with a commercial bank, which contained variable interest at one-month LIBOR plus 2.75%, and was due to expire May 2018. This line of credit was refinanced in connection with the Business Combination as disclosed below. The line of credit was subject to certain financial covenants.

On July 20, 2016, in connection with the Business Combination, a subsidiary of the Company, Limbach Facility Services LLC ("LFS") refinanced its existing debt by entering into the Credit Agreement and Subordinated Loan Agreement (the "Credit Agreement"), and incurred lender and third party costs which were all capitalized on our balance sheet. The refinancing qualified as debt extinguishment under GAAP. The Credit Agreement provides for a \$25.0 million line of credit and a \$24.0 million term loan with a consortium of four commercial banks. The loans have a variable interest rate based on one-month LIBOR and expire in July 2021. The loans are subject to certain financial covenants. LFS entered into the Subordinated Loan Agreement, which provided for a \$13.0 million subordinated note at 16.0% interest with 13.0% interest paid in cash and the option to pay the additional 3.0% interest in cash or allow it to accrue into the note balance, as payment in kind. The subordinated loan was set to mature in July 2022. On December 21, 2016, the Company repaid all amounts outstanding under the Subordinated Loan Agreement, including deferred interest and prepayment penalties, totaling \$15.3 million to the subordinated lender in full settlement of the Subordinated Loan Agreement. This repayment was funded by the proceeds from the sale of 1,405,500 shares of its common stock at an offering price of \$13.50 per share. The loss from the extinguishment of the subordinated loan recorded by the Company was \$2.2 million, which is reflected separately as a financial statement line item in the Consolidated Statement of Operations for the year ended December 31, 2016.

Effective December 31, 2017, the Company was required to remit an amount equal to 50% of its excess cash flow (as defined in the Credit Agreement), which percentage may be reduced based on the Senior Leverage Ratio (as defined therein). Based on the Company's related computation as of December 31, 2017, \$1.6 million will be due and payable to the lenders on or before May 1, 2018. This amount was reclassified from long-term debt to the current portion of long-term debt at December 31, 2017.

On January 12, 2018 (the "Effective Date"), LFS and LHLLC entered into the second amendment and limited waiver to the Credit Agreement (the "Second Amendment and Limited Waiver") with the lenders party thereto and Fifth Third Bank, as administrative agent. The Second Amendment and Limited Waiver provides for a new term loan under the Credit Agreement in the aggregate principal amount of \$10,000,000 (the "New Term Loan") to be used for the purpose of financing the repurchase (the "Repurchase") of all of the Company's remaining 280,000 shares of Class A Preferred Stock, including accrued but unpaid dividends, and the payment of certain fees and expenses associated therewith.

Loans under the Credit Agreement bear interest, at the Borrower's option, at either Adjusted LIBOR ("Eurodollar") or a base rate ("Base Rate"), in each case, plus an applicable margin. With respect to the New Term Loan, from the Effective Date to, but excluding, the sixth month anniversary thereof, the applicable margin with respect to any Base Rate loan will be 4.00% per annum and with respect to any Eurodollar loan will be 5.00% per annum. From the six-month anniversary of the Effective Date to, but excluding, the twelve-month anniversary thereof, the applicable margin with respect to any Base Rate loan will be 4.50% per annum and with respect to any Eurodollar loan will be 5.50% per annum. From the twelve-month anniversary of the Effective Date and all times thereafter, the applicable margin with respect to any Base Rate loan will be 5.00% per annum and with respect to a Eurodollar loan will be 6.00% per annum.

The Borrower is required to make principal payments on the New Term Loan in the amount of \$250,000 on the last business day of March, June, September and December of each year, commencing March 31, 2018. The New Term Loan will mature on April 12, 2019. The New Term Loan is guaranteed by the same Guarantors and secured (on a pari passu basis) by the same Collateral as the existing Loans under the Credit Agreement.

On January 12, 2018, the proceeds from the New Term Loan were used to finance the Repurchase for an aggregate purchase price of \$9,100,000, plus accrued but unpaid dividends of \$0.9 million, pursuant to the previously disclosed preferred stock purchase agreement, dated as of July 14, 2017, by and among the Company and 1347 Investors LLC ("1347 Investors").

On March 21, 2018, the Company, LFS and LHLLC entered into the Third Amendment to Credit Agreement (the "Third Amendment") with the lenders party thereto and Fifth Third Bank, as administrative agent and L/C Issuer. The Third Amendment provides for an increase in the amount that may be drawn against the Credit Agreement Revolver for the issuances of letters of credit from \$5.0 million to \$8.0 million, modifies the definition of EBITDA to include certain one-time costs and non-cash charges and joins the Company as a guarantor under the Credit Agreement and related loan documents.

As of December 31, 2017, we were in compliance with all the financial and other covenants related to the Credit Agreement. As of December 31, 2017, there was \$15.9 million of available capacity under the line of credit and \$17.6 million outstanding under the term loan provided by the Credit Agreement. At December 31, 2017, the Company had irrevocable letters of credit in the amount of \$3.5 million with its lender to secure obligations under its self-insurance program.

#### **Surety Bonding**

In connection with our business, we are occasionally required to provide various types of surety bonds that provide an additional measure of security to our customers for our performance under certain government and private sector contracts. Our ability to obtain surety bonds depends upon our capitalization, working capital, past performance, management expertise and external factors, including the capacity of the overall surety market. Surety companies consider such factors in light of the amount of our backlog that we have currently bonded and their current underwriting standards, which may change from time-to-time. The bonds, if any, we provide typically reflect the contract value. As of December 31, 2017, we had approximately \$93.8 million in surety bonds outstanding. We believe that our \$600 million bonding capacity provides us with a significant competitive advantage relative to many of our competitors which have limited bonding capacity.

#### **Insurance and Self-Insurance**

We purchase workers' compensation and general liability insurance under policies with per-incident deductibles of \$250,000 per occurrence. Losses incurred over primary policy limits are covered by umbrella and excess policies up to specified limits with multiple excess insurers. We accrue for the unfunded portion of costs for both reported claims and claims incurred but not reported. The liability for unfunded reported claims and future claims is reflected on the consolidated balance sheets as current and non-current liabilities. The liability is determined by determining a reserve for each reported claim on a case-by-case basis based on the nature of the claim and historical loss experience for similar claims plus an allowance for the cost of incurred but not reported claims. The current portion of the liability is included in accrued expenses and other current liabilities on the Consolidated Balance Sheet. The non-current portion of the liability is included in other long-term liabilities on the Consolidated Balance Sheet.

We are self-insured related to medical and dental claims under policies with annual per-claimant and annual aggregate stop-loss limits. We accrue for the unfunded portion of costs for both reported claims and claims incurred but not reported. The liability for unfunded reported claims and future claims is reflected on the Consolidated Balance Sheets as a current liability in accrued expenses and other current liabilities.

The components of the self-insurance are reflected below as of December 31, 2017 and December 31, 2016, respectively:

(in thousands)	December 31, 2017	December 31, 2016
Current liability – workers' compensation and general liability	\$ 408	\$ 479
Current liability – medical and dental	508	493
Non-current liability	412	601
Total liability	\$1,328	\$1,573
Restricted cash	\$ 113	\$ 113

The restricted cash balance represents cash set aside for the funding of workers' compensation and general liability insurance claims. This amount is replenished when depleted, or at the beginning of each month.

#### **Multiemployer Plans**

We participate in approximately 40 MEPPs that provide retirement benefits to certain union employees in accordance with various collective bargaining agreements ("CBAs"). As one of many participating employers in these MEPPs, we are responsible with the other participating employers for any plan underfunding. Our contributions to a particular MEPP are established by the applicable CBAs; however, required contributions may increase based on the funded status of an MEPP and legal requirements of the Pension Protection Act of 2006 (the "PPA"), which requires substantially underfunded MEPPs to implement a funding improvement plan ("FIP") or a rehabilitation plan ("RP") to improve their funded status. Factors that could impact funded status of an MEPP include, without limitation, investment performance, changes in the participant demographics, decline in the number of contributing employers, changes in actuarial assumptions and the utilization of extended amortization provisions. Assets contributed to the MEPPs by us may be used to provide benefits to employees of other participating employers. If a participating employer stops contributing to an MEPP, the unfunded obligations of the MEPP may be borne by the remaining participating employers.

An FIP or RP requires a particular MEPP to adopt measures to correct its underfunding status. These measures may include, but are not limited to an increase in a company's contribution rate as a signatory to the applicable CBA, or changes to the benefits paid to retirees. In addition, the PPA requires that a 5.0% surcharge be levied on employer contributions for the first year commencing shortly after the date the employer receives notice that the MEPP is in critical status and a 10.0% surcharge on each succeeding year until a CBA is in place with terms and conditions consistent with the RP.

We could also be obligated to make payments to MEPPs if we either cease to have an obligation to contribute to the MEPP or significantly reduce our contributions to the MEPP because we reduce the number of employees who are covered by the relevant MEPP for various reasons, including, but not limited to, layoffs or closure of a subsidiary assuming the MEPP has unfunded vested benefits. The amount of such payments (known as a complete or partial withdrawal liability) would equal our proportionate share of the MEPPs' unfunded vested benefits. We believe that certain of the MEPPs in which we participate may have unfunded vested benefits. Due to uncertainty regarding future factors that could trigger withdrawal liability, we are unable to determine (a) the amount and timing of any future withdrawal liability, if any, and (b) whether our participation in these MEPPs could have a material adverse impact on our financial condition, results of operations or liquidity.

#### **Recent Accounting Pronouncements**

We review new accounting standards to determine the expected financial impact, if any, that the adoption of such standards will have on our financial position and/or results of operations. See Note 3 — Accounting Standards in the Notes to Consolidated Financial Statements for further information regarding new accounting standards, including the anticipated dates of adoption and the effects on our consolidated financial position, results of operations, or liquidity.

#### **Critical Accounting Policies**

Our critical accounting policies are based upon the significance of the accounting policy to our overall financial statement presentation, as well as the complexity of the accounting policy and our use of estimates and subjective assessments. Our most critical accounting policy is revenue recognition. As discussed elsewhere in this annual report on Form 10-K, our business has two operating segments: (1) Construction, for which we account for using the percentage-of-completion method and (2) Service, for which revenue is recognized as services are provided. In addition, we believe that some of the more critical judgment areas in the application of accounting policies that affect our financial condition and results of operations are the impact of changes in the estimates and judgments pertaining to: (a) collectability or valuation of accounts receivable; (b) the recording of our self-insurance liabilities; (c) valuation of deferred tax assets; and (d) recoverability of goodwill and identifiable intangible assets. These accounting policies, as well as others, are described in Note 2 — Significant Accounting Policies in the Notes to Consolidated Financial Statements.

#### Revenue and Cost Recognition

We believe our most significant accounting policy is revenue recognition from long-term construction contracts for which we use the percentage-of-completion method of accounting. Under

the percentage-of-completion method, contract revenue recognizable at any time during the life of a contract is determined by multiplying expected total contract revenue by the percentage of contract costs incurred to total estimated contract costs. Revenue from fixed price and modified fixed price contracts are recognized on the percentage-of-completion method, measured by the relationship of total cost incurred to total estimated contract costs (cost-to-cost method).

Contract costs include direct labor, material, and subcontractor costs, and those indirect costs related to contract performance, such as indirect labor, supplies, tools, repairs, depreciation, and insurance. These contract costs are included in our results of operations under the caption "Cost of revenue". Then, as we perform under those contracts, we measure costs incurred, compare them to total estimated costs to complete the contract, and recognize a corresponding proportion of contract revenue. Labor costs are considered to be incurred as the work is performed. Subcontractor labor is recognized as the work is performed, but is generally subjected to approval as to milestones or other evidence of completion. Non-labor project costs consist of purchased equipment, prefabricated materials and other materials. Purchased equipment on our projects is substantially produced to job specifications and is a value added element to our work. The costs are considered to be incurred when title is transferred to us, which typically is upon delivery to the worksite. Prefabricated materials, such as ductwork and piping, are generally performed at our shops and recognized as contract costs when fabricated for the unique specifications of the job. Other materials costs are not significant and are generally recorded when delivered to the worksite. This measurement and comparison process requires updates to the estimate of total costs to complete the contract, and these updates may include subjective assessments.

We generally do not incur significant costs prior to receiving a contract, and therefore, these costs are expensed as incurred. Upon receiving the contract, these costs are included in contract costs. Selling, general, and administrative costs are charged to expense as incurred. Bidding and proposal costs are also recognized as an expense in the period in which such amounts are incurred. Total estimated contract costs are based upon management's current estimate of total costs at completion. As changes in estimates of contract costs at completion and/or estimated total losses on projects are identified, appropriate earnings adjustments are recorded during the period that the change or loss is identified. Contract revenue for long-term construction contracts is based upon management's estimate of contract prices at completion, including revenue for additional work on which contract pricing has not been finalized (claims). Changes in job performance, job conditions, and estimated profitability, including those arising from contract penalty provisions and final contract settlements, may result in revisions to estimated costs and income, and are recognized in the period in which such losses are determined. Provisions for estimated losses on uncompleted contracts are recognized in the period in which such losses are determined.

With respect to the Company's service segment, there are two basic types of service contracts: fixed price service contracts which are signed in advance for maintenance, repair, and retrofit work over a period, typically of one year, and service contracts not signed in advance for similar maintenance, repair, and retrofit work on an as-needed basis. Fixed price service contracts are generally performed evenly over the contract period, and accordingly, revenue is recognized on a pro rata basis over the life of the contract. Revenue derived from other service contracts are recognized when the services are performed. Expenses related to all service contracts are recognized as services are provided.

Project contracts typically provide for a schedule of billings or invoices to the customer based on reaching agreed upon milestones or as we incur costs. The schedules for such billings usually do not precisely match the schedule on which costs are incurred. As a result, contract revenue recognized in the statement of operations can and usually does differ from amounts that can be billed or invoiced to the customer at any point during the contract. Amounts by which cumulative contract revenue recognized on a contract as of a given date exceed cumulative billings to the customer under the contract are reflected as a current asset in our balance sheet under the caption "Costs and estimated earnings in excess of billings." Amounts by which cumulative billings to the customer under a contract as of a given date exceed cumulative contract revenue recognized on the contract are reflected as a current liability in our balance sheet under the caption "Billings in excess of costs and estimated earnings."

The percentage of completion method of accounting is also affected by changes in job performance, job conditions, and final contract settlements. These factors may result in revisions to estimated costs and, therefore, revenue. Such revisions are frequently based on further estimates and subjective assessments. The effects of these revisions are recognized in the period in which revisions are determined. When such revisions lead to a conclusion that a loss will be recognized on a contract, the full amount of the estimated ultimate loss is recognized in the period such conclusion is reached, regardless of the percentage of completion of the contract.

Revisions to project costs and conditions can give rise to change orders under which the customer agrees to pay additional contract price. Revisions can also result in claims we might make against the customer to recover project variances that have not been satisfactorily addressed through change orders with the customer. Claims and unapproved change orders are recorded at estimated net realizable value when realization is probable and can be reasonably estimated. No profit is recognized on the construction costs incurred in connection with claim amounts. See Note 6 — Contracts in Progress in the Notes to Consolidated Financial Statements for information related to unresolved change orders and claims.

Variations from estimated project costs could have a significant impact on our operating results, depending on project size, and the recoverability of the variation via additional customer payments.

In accordance with industry practice, we classify as current all assets and liabilities relating to the performance of long-term contracts. The term of our contracts generally ranges from one month to three years and, accordingly, collection or payment of amounts relating to these contracts may extend beyond one year.

#### Accounts Receivable

We are required to estimate the collectability of accounts receivable and provide an allowance for doubtful accounts for receivable amounts we believe we will not ultimately collect. This requires us to make certain judgments and estimates involving, among others, the creditworthiness of our customers, prior collection history with our customers, ongoing relationships with our customers, the aging of past due balances, our lien rights, if any, in the property where we performed the work, and the availability, if any, of payment bonds applicable to the contract. These estimates are evaluated and adjusted as needed when additional information is received.

#### Self-insurance Liabilities

We are substantially self-insured for workers' compensation, employer's liability, auto liability, general liability and employee group health claims in view of the relatively high per-incident deductibles we absorb under our insurance arrangements for these risks. Losses are estimated and accrued based upon known facts, historical trends and industry averages. Estimated losses in excess of our deductible, which have not already been paid, are included in our accrual with a corresponding receivable from our insurance carrier.

We believe the liabilities recognized on our balance sheets for these obligations are adequate. However, insurance liabilities are difficult to estimate due to unknown factors, including the severity of any injury, the determination of our liability in proportion to other parties, timely reporting of occurrences, ongoing treatment or loss mitigation, general trends in litigation recovery outcomes and the effectiveness of safety and risk management programs. Therefore, if actual experience differs from the assumptions and estimates used for recording the liabilities, adjustments may be required and would be recorded in the period that such experience becomes known.

#### Deferred Tax Assets

We regularly evaluate the need for valuation allowances related to deferred tax assets for which future realization is uncertain. We perform this evaluation quarterly. In assessing the realizability of deferred tax assets, we must consider whether it is more-likely-than-not some portion, or all, of the deferred tax assets will not be realized. We consider all available evidence, both positive and negative, in determining whether a valuation allowance is required. Such evidence includes the scheduled reversal of deferred tax liabilities, projected future taxable income, taxable income in prior carryback years and tax planning strategies in making this assessment, and judgment is required in considering the relative weight of negative and positive evidence.

#### Goodwill and Identifiable Intangible Assets

Goodwill is the excess of purchase price over the fair value of the net assets of acquired businesses. We assess goodwill for impairment each year, and more frequently if circumstances suggest an impairment may have occurred. When the carrying value of a given reporting unit exceeds its fair value, an impairment loss is recorded to the extent that the implied fair value of the goodwill of the reporting unit is less than its carrying value. If other reporting units have had increases in fair value, such increases may not be recorded. Accordingly, such increases may not be netted against impairments at other reporting units. The requirements for assessing whether goodwill has been impaired involve market-based information. This information, and its use in assessing goodwill, entails some degree of subjective assessment.

We perform our annual impairment testing as of October 1<sup>st</sup> and any impairment charges resulting from this process are reported in the fourth quarter. We segregate our operations into reporting units based on the degree of operating and financial independence of each unit and our related management of them. We perform our annual goodwill impairment analysis at the reporting unit level. Each of our operating units represents an operating segment, and our operating segments are our reporting units.

We also review intangible assets with definite lives subject to amortization whenever events or circumstances indicate that a carrying amount of an asset may not be recoverable. Events or circumstances that might require impairment testing include the identification of other impaired assets within a reporting unit, loss of key personnel, the disposition of a significant portion of a reporting unit, a significant decline in stock price or a significant adverse change in business climate or regulations. Changes in strategy and/or market condition, may also result in adjustments to recorded intangible asset balances or their useful lives.

#### Off-Balance Sheet and Other Arrangements

Aside from the \$3.5 million in irrevocable letters of credit outstanding in connection with the Company's self-insurance program at December 31, 2017, we did not have any relationships with any entities or financial partnerships, such as structured finance or special purpose entities established for the purpose of facilitating off-balance sheet arrangements or other purposes.

#### Item 7A. Quantitative and Qualitative Disclosures About Market Risk

We are a smaller reporting company as defined in Rule 12b-2 of the Exchange Act; therefore, pursuant to Item 301(c) of Regulation S-K, we are not required to provide the information required by this Item.

## Item 8. Financial Statements and Supplementary Data

## LIMBACH HOLDINGS, INC.

## **Index to Financial Statements**

Report of Independent Registered Public Accounting Firm	45
Financial Statements:	
Consolidated Balance Sheets as of December 31, 2017 and December 31, 2016	46
Consolidated Statements of Operations for the period from January 1, 2017 through December 31, 2017 (Successor), the period from July 20, 2016 through December 31, 2016 (Successor) and the period from January 1, 2016 through July 19, 2016 (Predecessor)	47
Consolidated Statement of Stockholders' Equity for the period from January 1, 2017 through December 31, 2017 (Successor) and the period from July 20, 2016 through December 31, 2016 (Successor)	48
Consolidated Statement of Members' Equity for the period from January 1, 2016 through July 19, 2016 (Predecessor)	49
Consolidated Statements of Cash Flows for the period from January 1, 2017 through December 31, 2017 (Successor), the period from July 20, 2016 through December 31, 2016 (Successor) and the period January 1, 2016 through July 19, 2016 (Predecessor)	50
Notes to Consolidated Financial Statements	52

#### Report of Independent Registered Public Accounting Firm

Stockholders and the Board of Directors of Limbach Holdings, Inc. Pittsburgh, Pennsylvania

#### **Opinion on the Financial Statements**

We have audited the accompanying consolidated balance sheets of Limbach Holdings, Inc. (the "Company") as of December 31, 2017 (Successor) and 2016 (Successor), the related consolidated statements of operations, stockholders' equity, and cash flows, for the year ended December 31, 2017 (Successor) and for the period from July 20, 2016 to December 31, 2016 (Successor), and the related notes. We have also audited the accompanying consolidated statements of operations, members' equity, and cash flows of Limbach Holdings, LLC and Subsidiaries for the period from January 1, 2016 to July 19, 2016 (Predecessor) and the related notes (collectively referred to as the "financial statements"). In our opinion, the financial statements present fairly, in all material respects, the financial position of the Company as of December 31, 2017 (Successor) and 2016 (Successor), and the results of its operations and its cash flows for the year ended December 31, 2017 (Successor) and for the period from July 20, 2016 to December 31, 2016 (Successor), in conformity with accounting principles generally accepted in the United States of America. It is also our opinion that the financial statements referred to above present fairly, in all material respects, the results of its operations and its cash flows for the period from January 1, 2016 to July 19, 2016 (Predecessor), in conformity with accounting principles generally accepted in the United States of America.

#### **Basis for Opinion**

These financial statements are the responsibility of the Company's management. Our responsibility is to express an opinion on the Company's financial statements based on our audits. We are a public accounting firm registered with the Public Company Accounting Oversight Board (United States) ("PCAOB") and are required to be independent with respect to the Company in accordance with the U.S. federal securities laws and the applicable rules and regulations of the Securities and Exchange Commission and the PCAOB.

We conducted our audits in accordance with the standards of the PCAOB. Those standards require that we plan and perform the audit to obtain reasonable assurance about whether the financial statements are free of material misstatement, whether due to error or fraud. The Company is not required to have, nor were we engaged to perform, an audit of its internal control over financial reporting in accordance with the standards of the PCAOB. As part of our audits we are required to obtain an understanding of the internal control over financial reporting but not for the purpose of expressing an opinion on the effectiveness of the Company's internal control over financial reporting. Accordingly, we express no such opinion in accordance with the standards of the PCAOB.

Our audits included performing procedures to assess the risks of material misstatement of the financial statements, whether due to error or fraud, and performing procedures that respond to those risks. Such procedures included examining, on a test basis, evidence regarding the amounts and disclosures in the financial statements. Our audits also included evaluating the accounting principles used and significant estimates made by management, as well as evaluating the overall presentation of the financial statements. We believe that our audits provide a reasonable basis for our opinion.

/s/ Crowe Horwath LLP

We have served as the Company's auditor since 2012.

Indianapolis, Indiana April 2, 2018

#### **Consolidated Balance Sheets**

(in thousands, except share data)	December 31, 2017	December 31, 2016
ASSETS		
Current assets		
Cash and cash equivalents	\$ 626	\$ 7,406
Restricted cash	113	113
Accounts receivable, net	129,343	113,972
Costs and estimated earnings in excess of billings on uncompleted contracts	33,006	31,959
Advances to and equity in joint ventures, net	11	10
Other current assets	3,161	1,723
Total current assets	166,260	155,183
Property and equipment, net	17,918	18,541
Intangible assets, net	14,225	17,807
Goodwill	10,488	10,488
Deferred tax asset	3,664	4,268
Other assets	465	588
Total assets	\$213,020	\$206,875
LIABILITIES		
Current liabilities		
Current portion of long-term debt	\$ 6,358	\$ 4,476
Accounts payable, including retainage	67,438	57,034
Billings in excess of costs and estimated earnings on uncompleted contracts	28,543	39,190
Accrued income taxes	2,220	_
Accrued expenses and other current liabilities	30,925	26,029
Total current liabilities	135,484	126,729
Long-term debt	20,556	21,507
Other long-term liabilities	861	817
Total liabilities	156,901	149,053
Commitments and contingencies	_	_
Redeemable convertible preferred stock, net, par value \$0.0001,		
1,000,000 shares authorized, 280,000 issued and outstanding as of		
December 31, 2017 and 400,000 issued and outstanding as of December 31,		
2016 (\$7,853 and \$10,365 redemption value as of December 31, 2017 and December 31, 2016, respectively)	7,959	10,374
STOCKHOLDERS' EQUITY Common stock, \$.0001 par value; 100,000,000 shares authorized, 7,504,133		
issued and outstanding at December 31, 2017 and 7,454,491 at December 31,		
2016	1	1
Additional paid-in capital	54,738	55,162
Accumulated deficit	(6,579)	(7,715)
Total stockholders' equity	48,160	47,448
Total liabilities and stockholders' equity	\$213,020	\$206,875

## **Consolidated Statements of Operations**

	Successor	Successor	Predecessor
(in thousands, except share and per share data)	January 1, 2017 through December 31, 2017	July 20, 2016 through December 31, 2016	January 1, 2016 through July 19, 2016
Revenue	\$ 485,739	\$ 225,604	\$221,391
Cost of revenue	420,116	198,427	192,911
Gross profit	65,623	27,177	28,480
Operating expenses:			
Selling, general and administrative	56,023	24,425	24,015
Amortization of intangibles	3,582	3,103	
Total operating expenses	59,605	27,528	24,015
Operating income (loss)	6,018	(351)	4,465
Other income (expenses):			
Interest income (expense), net	(2,034)	(1,796)	(1,898)
Loss from early extinguishment of debt		(2,172)	
Gain (loss) on sale of property and equipment	(121)	(250)	1
Total other expenses	(2,155)	(4,218)	(1,897)
Income (loss) before income taxes	3,863	(4,569)	2,568
Income tax (provision) benefit	(3,151)	3,871	
Net income (loss)	712	(698)	2,568
Dividends on cumulative redeemable convertible preferred stock	809	423	_
Premium paid on partial preferred redemption	847		
Net loss attributable to Limbach Holdings, Inc. common			
stockholders	\$ (944)	\$ (1,121)	
Net income attributable to Limbach Holdings LLC member unit			
holders			\$ 2,568
Successor EPS			
Basic earnings (loss) per share for common stock:			
Net loss attributable to Limbach common stockholders	\$ (0.13)	\$ (0.19)	
Diluted earnings (loss) per share for common stock:  Net loss attributable to Limbach common stockholders	\$ (0.13)	<u>\$ (0.19)</u>	
Weighted average number of shares outstanding:			
Basic	7,471,371	6,039,875	
Diluted	7,471,371	6,039,875	

## (Successor) Consolidated Statement of Stockholders' Equity

July 20, 2016 through December 31, 2016 and January 1, 2017 through December 31, 2017

	Common Stock				
(in thousands, except share amounts)	Number of shares outstanding	Par value amount	Additional paid-in capital	Accumulated deficit	Stockholders' equity/(deficit)
Balance at July 20, 2016	1,952,081	\$	\$ 6,514	\$(6,594)	\$ (80)
Reclassify common shares subject to					
possible redemption	3,995,919	1	39,959	_	39,960
Issuance of merger shares	2,200,005	_	17,465		17,465
Issuance of warrants	_	_	1,087	_	1,087
Repurchase of shares from					
redeeming stockholders	(2,800,000)	_	(28,000)		(28,000)
Conversion of stock rights	479,813	_		_	_
Issuance of shares to underwriter	100,000	_	901	_	901
Exercise of underwriter purchase					
options	121,173	_			
Issuance of stock	1,405,500	_	17,236	_	17,236
Dividends on redeemable					
convertible preferred stock		_		(423)	(423)
Net loss				(698)	(698)
Balance at December 31, 2016	7,454,491	\$ 1	\$ 55,162	\$(7,715)	\$ 47,448
Dividends on redeemable					
convertible preferred stock	_	_	(809)	_	(809)
Reclassification of cumulative					
dividends on redeemable					
convertible preferred stock	_	_	$(424)^{(1)}$	$424^{(1)}$	_
Partial redemption of redeemable					
convertible preferred stock	_	_	(847)	_	(847)
Stock-based compensation	_	_	1,656	_	1,656
Shares issued related to vested					
Restricted stock units	48,835	_	_	_	_
Exercise of warrants	807	_		_	_
Net income				712	712
Balance at December 31, 2017	7,504,133	<u>\$ 1</u>	\$ 54,738	\$(6,579)	\$ 48,160

<sup>(1)</sup> See Note 12 — Cumulative Redeemable Convertible Preferred Stock for further discussion of the reclassification.

## LIMBACH HOLDINGS LLC

# (Predecessor) Consolidated Statement of Members' Equity January 1, 2016 through July 19, 2016

(in thousands, except member units)	Number of Class A units outstanding	Number of Class C units outstanding	Members' equity
Balance at December 31, 2015	10,000,000	_	\$ 8,209
Net income	_	_	2,568
Stock based compensation	_	_	1,349
Distributions		_	(195)
Balance at July 19, 2016	10,000,000	=	\$11,931

## **Consolidated Statements of Cash Flows**

Consolidated Statements of Cash Flows						
	Successor	Predecessor				
(in thousands)	January 1, 2017 through December 31, 2017	July 20, 2016 through December 31, 2016	January 1, 2016 through July 19, 2016			
Cash flows from operating activities:						
Net income (loss)	\$ 712	\$ (698)	\$ 2,568			
Adjustments to reconcile net income (loss) to cash provided by operating activities:						
Depreciation and amortization	9,118	5,756	1,582			
Allowance for doubtful accounts	259	219	50			
Stock-based compensation expense	1,656	_	1,349			
Capitalized deferred interest on subordinated debt		84	1,395			
Amortization of debt issuance costs	181	492	_			
Deferred tax provision (benefit)	603	(3,888)	_			
Accretion of preferred stock discount to redemption value	21	4	_			
Loss from early extinguishment of debt		2,172				
Loss on sale of property and equipment	121	250	1			
Changes in operating assets and liabilities:  Increase in restricted cash	_	(50)				
(Increase) decrease in accounts receivable	(15,630)	(33,606)	5,722			
excess of billings on uncompleted contracts	(1,046)	6,256	(18,698)			
(Increase) decrease in other current assets	698	549	(662)			
(Increase) decrease in other assets	1	95	(95)			
Increase (decrease) in accounts payable	10,404	16,661	(6,973)			
estimated earnings on uncompleted contracts	(10,647)	9,123	4,276			
Increase in accrued taxes	2,220	_	_			
Increase (decrease) in accrued expenses and other current						
liabilities	(2,780)	(478)	10,847			
Increase (decrease) in other long-term liabilities	44	173	277			
Net cash provided by (used in) operating activities	(4,065)	3,114	1,639			
Cash flows from investing activities:  Proceeds from sale of property and equipment	70	2,085	7			
Advances to joint ventures	(1)	(4)	/			
Purchase of property and equipment	(3,303)	(1,281)	(2,114)			
Acquisition of Limbach Holdings LLC, net of cash acquired.	(5,505)	(32,158)	(2,114)			
Proceeds from trust account	_	18,005				
Net cash used in investing activities	(3,234)	$\frac{18,003}{(13,353)}$	(2,107)			
The cubit used in investing activities	(3,237)	(13,333)	(2,107)			

#### **Consolidated Statements of Cash Flows – (continued)**

	Successor	Successor	Predecessor
(in thousands)	January 1, 2017 through December 31, 2017	July 20, 2016 through December 31, 2016	January 1, 2016 through July 19, 2016
Cash flows from financing activities:			
Increase (decrease) in bank overdrafts	7,780	_	_
Proceeds from revolving credit facility	_	_	60,122
Payments on revolving credit facility		(3,492)	(63,630)
Proceeds from Credit Agreement term loan		24,000	
Payments Credit Agreement term loan	(4,865)	(1,500)	
Proceeds from Subordinated Loan		13,084	
Payments on Subordinated Loan		(15,340)	
Proceeds from Credit Agreement revolver	111,562	34,501	
Payments on Credit Agreement revolver	(105,904)	(34,501)	_
Payments on term loan	(33)	(539)	(1,038)
Payments on subordinated debt facility	_	(23,604)	_
Payments on financed insurance premium	(2,135)	_	_
Payments on capital leases	(1,690)	(730)	(660)
Repayment of promissory note to affiliate	_	(125)	_
Proceeds from issuance of redeemable convertible preferred stock	_	9,946	_
Convertible preferred stock redeemed	(3,847)	_	_
Convertible preferred stock dividends paid	(245)	_	_
Proceeds from sale of common stock	_	17,236	_
Taxes paid related to net-share settlement of equity awards	(104)	_	_
Debt issuance costs	_	(1,313)	_
Distributions to members	_	_	(195)
Net cash provided by (used in) financing activities	519	17,623	(5,401)
Increase (decrease) in cash and cash equivalents	(6,780)	7,384	(5,869)
Cash and cash equivalents, beginning of period – Limbach Holdings,			
Inc	7,406	22	
Cash and cash equivalents, beginning of period – Limbach Holdings			
LLC		_	6,107
Cash and cash equivalents, end of period	\$ 626	\$ 7,406	\$ 238
Supplemental disclosures of cash flow information			
Noncash investing and financing transactions:	ф 1001	¢ 1.250	¢ 1014
Property and equipment acquired financed with capital leases		\$ 1,259	\$ 1,014
Interest paid		\$ 3,390	\$ 693
Financed insurance premium	\$ 2,135	\$ —	\$ —

On July 20, 2016, pursuant to the Merger Agreement, as amended, the Company completed the Business Combination with Limbach Holdings LLC ("LHLLC") in a transaction accounted for as a purchase. The excess of the purchase price of \$51.0 million over the fair value of the net assets acquired of \$40.5 million was allocated to goodwill. As part of the consideration paid the Company issued 2,200,005 shares of common stock and 1,666,676 warrants with a fair value consideration of \$18.6 million. See Note 4 — Business Combination for further discussion.

During the year ended December 31, 2017 and for the period from July 20, 2016 through December 31, 2016, the Company recorded redeemable convertible preferred stock dividends totaling \$0.8 million and \$0.4 million, respectively.

In connection with the Business Combination, the Company issued 100,000 shares of common stock valued at \$0.9 million to its underwriter in exchange for their services.

The Accompanying Notes are an Integral Part of these Consolidated Financial Statements

#### Notes to Consolidated Financial Statements December 31, 2017

#### Note 1 — Organization and Plan of Business Operations

Limbach Holdings, Inc. (the "Company" or "Successor"), formerly known as 1347 Capital Corp. ("1347 Capital"), is a Delaware corporation headquartered in Pittsburgh, Pennsylvania. The Company's Consolidated Financial Statements include the accounts of Limbach Holdings, Inc. and its wholly owned subsidiaries, including Limbach Holdings LLC ("LHLLC"), Limbach Facility Services LLC, Limbach Company LLC, Limbach Company LP, Harper Limbach LLC, and Harper Limbach Construction LLC.

The Company was originally incorporated as a special purpose acquisition company, formed for the purpose of effecting a merger, equity interest exchange, asset acquisition, stock purchase, reorganization or similar business combination with one or more businesses. On July 20, 2016 (the "Acquisition Date" or the "Closing Date"), the Company consummated a business combination ("Business Combination") with LHLLC pursuant to the agreement and plan of merger dated as of March 23, 2016 by and among 1347 Capital Corp. (now Limbach Holdings Inc.), LHLLC and FdG HVAC, LLC ("FdG"), as stockholders' representative (the "Merger Agreement"). In connection with the closing of the Business Combination, the Company changed its name from 1347 Capital Corp. to Limbach Holdings, Inc. See Note 4 — Business Combination for further discussion.

We operate our business in two segments, (i) Construction, in which we generally manage large construction or renovation projects that involve primarily HVAC, plumbing, or electrical services, and (ii) Service, in which we provide maintenance or service primarily on HVAC, plumbing or electrical systems. This work is primarily performed under fixed price, modified fixed price, and time and material contracts over periods of typically less than two years. The Company's customers operate in several different industries, including healthcare, education, government, commercial, manufacturing, mission critical, entertainment, and leisure. The Company operates primarily in the Northeast, Mid-Atlantic, Southeast, Midwest, and Southwestern regions of the United States.

#### **Emerging Growth Company**

Section 102(b)(1) of the JOBS Act exempts emerging growth companies from being required to comply with new or revised financial accounting standards until private companies (that is, those that have not had a Securities Act registration statement declared effective or do not have a class of securities registered under the Exchange Act) are required to comply with the new or revised financial accounting standards. The JOBS Act provides that a company can elect to opt out of the extended transition period and comply with the requirements that apply to non-emerging growth companies but any such election to opt out is irrevocable. The Company has elected not to opt out of such extended transition period which means that when a standard is issued or revised and it has different application dates for public or private companies, the Company, as an emerging growth company, can adopt the new or revised standard at the time private companies adopt the new or revised standard. This may make comparison of the Company's financial statements with another public company which is neither an emerging growth company nor an emerging growth company which has opted out of using the extended transition period difficult or impossible because of the potential differences in accounting standards used.

#### Note 2 — Significant Accounting Policies

#### **Basis of Presentation**

Predecessor and Successor Financial Statements

The accompanying Consolidated Financial Statements have been prepared in accordance with generally accepted accounting principles in the United States of America ("GAAP") and the rules and regulations of the Securities and Exchange Commission ("SEC").

#### Notes to Consolidated Financial Statements December 31, 2017

#### Note 2 — Significant Accounting Policies – (continued)

As a result of the Business Combination, the Company is the acquirer for accounting purposes and LHLLC is the acquiree and accounting predecessor. The Company's financial statement presentation distinguishes the Company's presentations into two distinct periods, the period up to the Acquisition Date (labeled "Predecessor") and the period including and after that date (labeled "Successor"). The merger was accounted for as a Business Combination using the acquisition method of accounting, and the Successor financial statements reflect a new basis of accounting that is based on the fair value of the net assets acquired. Determining the fair value of certain assets and liabilities assumed is judgmental in nature and often involves the use of significant estimates and assumptions. See Note 4 — Business Combination for a discussion of the fair values of assets and liabilities recorded in connection with the Company's acquisition of LHLLC.

As a result of the application of the acquisition method of accounting as of the effective date of the Business Combination, the accompanying Consolidated Financial Statements include a black line division which indicates that the Predecessor and Successor reporting entities shown are presented on a different basis and are, therefore, not comparable.

The Company's accompanying Consolidated Balance Sheets are presented for the Successor periods as of December 31, 2017, and December 31, 2016, and its Statements of Operations and Cash Flows are presented for the post-acquisition periods for the year ended December 31, 2017 and from July 20, 2016 through December 31, 2016 (Successor), and for the pre-acquisition period from January 1, 2016 through July 19, 2016 (Predecessor). For the Consolidated Statements of Stockholders' Equity and Members' Equity, the Predecessor results reflect the equity balances and activities of LHLLC from January 1, 2016 through July 19, 2016 (prior to the closing of the Business Combination), and the Successor results reflect the Company's equity balances at July 20, 2016 (just prior to the closing of the Business Combination) and the activities for the Company through December 31, 2017.

The historical financial information of 1347 Capital, a special purpose acquisition company, or "SPAC" prior to the Business Combination, has not been reflected in the Predecessor financial statements as these historical amounts have been considered *de minimis*. SPACs deposit the proceeds from their initial public investor offerings into a segregated trust account until a business combination occurs, where such funds are then used to pay consideration for the acquiree or stockholders who elect to redeem their shares of common stock in connection with the vote to approve such business combination, and to fund the SPAC operations until the closing of a business combination. Accordingly, no other activity was reported for periods prior to July 19, 2016 besides LHLLC's operations as Predecessor.

#### **Principles of Consolidation**

The Successor Consolidated Financial Statements include all amounts of Limbach Holdings, Inc. and its subsidiaries. The Predecessor Consolidated Financial Statements include all amounts of LHLLC and its subsidiaries. All intercompany balances and transactions have been eliminated.

#### **Use of Estimates**

The preparation of the Consolidated Financial Statements in conformity with GAAP requires management to make estimates and assumptions that affect the amounts reported in the Consolidated Financial Statements for assets and liabilities and disclosure of contingent assets and liabilities at the date of the financial statements, the reported amounts of revenues and expenses during the reported period, and the accompanying notes. Management believes that its most significant estimates and assumptions have been based on reasonable and supportable assumptions and the resulting estimates are reasonable for use in the preparation of the Consolidated Financial Statements. The Company's significant estimates include estimates associated with revenue recognition on construction contracts, costs incurred through each balance sheet date, impairment of goodwill, intangibles, property and equipment, fair valuation in business combinations, insurance reserves, income tax valuation allowances, and contingencies. If the underlying estimates and assumptions upon which

#### Notes to Consolidated Financial Statements December 31, 2017

#### Note 2 — Significant Accounting Policies – (continued)

the Consolidated Financial Statements are based change in the future, actual amounts may differ from those included in the accompanying Consolidated Financial Statements.

#### Cash and Cash Equivalents

Cash and cash equivalents consist principally of currency on hand, demand deposits at commercial banks, and liquid investment funds having maturity of three months or less at the time of purchase. The Company maintains demand accounts at several domestic banks. From time to time, account balances have exceeded the maximum available Federal Deposit Insurance Corporation (FDIC) coverage limit.

#### **Restricted Cash**

Restricted cash is cash held at a commercial bank in an imprest account held for the purpose of funding workers' compensation and general liability claims against the Company. This amount is replenished either when depleted or at the beginning of each month.

#### **Accounts Receivable**

Accounts receivable include amounts billed to customers under retention provisions in construction contracts. Such provisions are standard in the Company's industry and usually allow for a small portion of progress billings or the contract price, typically 10%, to be withheld by the customer until after the Company has completed work on the project. Based on the Company's experience with similar contracts in recent years, billings for such retention balances at each balance sheet date are finalized and collected after project completion. Generally, unbilled amounts will be billed and collected within one year.

The carrying value of the receivables, net of the allowance for doubtful accounts, represents their estimated net realizable value. Management provides for probable uncollectible accounts through a charge to earnings and a credit to the valuation account based on its assessment of the current status of individual accounts, type of service performed, and current economic conditions. Balances that are still outstanding after management has used reasonable collection efforts are written off through a charge to the valuation allowance and an adjustment of the account receivable.

#### **Joint Ventures**

The Company accounts for its participation in certain special purpose, project specific joint ventures under the equity method of accounting. The Company's entry into these joint ventures is for the purpose of bidding, negotiating and completing specific projects. The Company and its joint venture partner(s) separately enter into their own sub-contracts with the joint venture for each party's respective portion of the work. All revenue and expenses and the related contract assets and liabilities related to Limbach's sub-contract are recorded within the Company's statement of operations and balance sheet, similarly to any other construction project. The joint venture itself does not accumulate any profits or losses, as the joint venture revenue is equal to the sub-contracts it issues to the joint venture partners. The voting power and management of the joint ventures is shared equally by the joint venture partners, qualifying these entities for joint venture treatment under GAAP. The shared voting power and management responsibilities allow the Company to exercise significant influence without controlling the joint venture entity. As such, the Company applies the equity method of accounting as defined in ASC Topic 323 — Investments — Equity Method and Joint Ventures.

#### **Revenues and Cost Recognition**

Revenues from fixed price and modified fixed price contracts are recognized on the percentage-of-completion method, measured by the relationship of total cost incurred to total estimated contract costs (cost-to-cost method). Contract revenue for long-term construction contracts is based upon management's estimate of contract values at completion, including revenue for additional work on which the contract value has not been finalized (claims and

#### Notes to Consolidated Financial Statements December 31, 2017

#### Note 2 — Significant Accounting Policies – (continued)

unapproved change orders) but is considered probable. Changes in job performance, job conditions, and estimated profitability, including those arising from contract penalty provisions and final contract settlements, may result in revisions to estimated costs and income, and are recognized in the period in which the revisions are determined.

Provisions for estimated losses on uncompleted contracts are recognized in the period in which such losses are determined. During the year ended December 31, 2017, the Company recorded revisions in contract estimate on three projects resulting in cumulative write downs of \$4.2 million. For the period from July 20, 2016 through December 31, 2016 (Successor), the Company recorded a revision in contract estimate on a project resulting in a write down to this individual project of \$2.1 million. Certain operating locations recorded revisions in their contract estimates on five projects resulting in gross profit write ups totaling \$5.1 million for the year ended December 31, 2017.

Contract costs include direct labor, material, and subcontractor costs, and those indirect costs related to contract performance, such as indirect labor, supplies, tools, repairs, depreciation, and insurance. Total estimated contract costs are based upon management's current estimate of total costs at completion.

There are two basic types of service contracts: fixed price service contracts which are signed in advance for maintenance, repair, and retrofit work over a period of typically one year, and service contracts not signed in advance for similar maintenance, repair, and retrofit work on an as-needed basis. Fixed price service contracts are generally performed evenly over the contract period, and accordingly, revenue is recognized on a pro rata basis over the life of the contract. Revenues derived from other service contracts are recognized when the services are performed. Expenses related to all service contracts are recognized as services are provided.

Costs and estimated earnings in excess of billings on uncompleted contracts reflected in the Consolidated Financial Statements arise when revenues have been recognized but the amounts cannot be billed under the terms of the contracts. Also included in costs and estimated earnings in excess of billings on uncompleted contracts are amounts the Company seeks or will seek to collect from customers or others for errors or changes in contract specifications or design, contract change orders in dispute or unapproved as to scope and price, or other customer-related causes of unanticipated additional contract costs (claims and unapproved change orders). Such amounts are recorded at estimated net realizable value when realization is probable and can be reasonably estimated. No profit is recognized on the construction costs incurred in connection with claim amounts. Claims and unapproved change orders made by the Company may involve negotiation and, in rare cases, litigation. Claims and unapproved change orders involve the use of estimates, and it is reasonably possible that revisions to the estimated recoverable amounts of recorded claims and unapproved change orders may be made in the near term. Claims against the Company are recognized when a loss is considered probable and amounts are reasonably determinable. Billings in excess of costs and estimated earnings on uncompleted contracts represent billings in excess of revenues recognized.

In accordance with industry practice, we classify as current all assets and liabilities relating to the performance of contracts. The terms of our contracts generally range from six months to three years.

Selling, general, and administrative costs are charged to expense as incurred. Bidding and proposal costs are also recognized as an expense in the period in which such amounts are incurred.

#### **Goodwill and Intangible Assets**

Goodwill and indefinite-lived intangible assets are not amortized, but are reviewed for impairment at least annually, or more frequently when events or changes in circumstances indicate that the carrying value may not be recoverable. Judgments regarding indicators of potential impairment are based on market conditions and operational performance of the business. The Company performs its annual impairment assessment for goodwill and other indefinite-life intangible assets as of October 1<sup>st</sup> or more frequently if events or changes in circumstances indicate that the asset might be impaired. In 2017, the Company performed a qualitative assessment to determine whether it was more likely than not that the fair value of each of the reporting units

#### Notes to Consolidated Financial Statements December 31, 2017

#### Note 2 — Significant Accounting Policies – (continued)

or indefinite-life intangible is less than its carrying value. In conducting a qualitative assessment, the Company analyzes a variety of events or factors that may influence the fair value of the reporting unit or indefinite-life intangible, including, but not limited to: if applicable; changes in the carrying amount of the reporting unit or indefinite-life intangible; actual and projected revenue and operating margin; relevant market data for both the Company and its peer companies; industry outlooks; macroeconomic conditions; liquidity; changes in key personnel; and the Company's competitive position. Significant judgment is used to evaluate the totality of these events and factors to make the determination of whether it is more likely than not that the fair value of the reporting units or indefinite-life intangible is less than its carrying value.

The Company reviews intangible assets with definite lives subject to amortization whenever events or changes in circumstances (triggering events) indicate that the carrying amount of an asset may not be recoverable. Intangible assets with definite lives subject to amortization are amortized on a straight-line or accelerated basis with estimated useful lives ranging from 1 to 15 years. Events or circumstances that might require impairment testing include the identification of other impaired assets within a reporting unit, loss of key personnel, the disposition of a significant portion of a reporting unit, a significant decline in stock price, or a significant adverse change in the Company's business climate or regulations affecting the Company.

#### **Long-Lived Assets**

We evaluate the carrying value of long-lived assets including definite-lived intangibles whenever events or changes in circumstances (triggering events) indicate that a potential impairment has occurred. A potential impairment has occurred if the projected future undiscounted cash flows are less than the carrying value of the assets. The estimate of cash flows includes management's assumptions of cash inflows and outflows directly resulting from the use of the asset in operations. When a potential impairment has occurred, an impairment charge is recorded if the carrying value of the long-lived asset exceeds its fair value. Fair value is measured based on a projected discounted cash flow model using a discount rate which we feel is commensurate with the risk inherent in our business.

#### Property and Equipment, net

Property and equipment, including purchases financed through capital leases, are recorded at cost and depreciated on a straight-line basis over their estimated useful lives. For buildings and leasehold improvements, the Company's useful lives range from 5 to 40 years; for machinery and equipment, useful lives range from 3 to 10 years. Expenditures for maintenance and repairs are expensed as incurred. Leasehold improvements for operating leases are amortized over the lesser of the term of the related lease or the estimated useful lives of the improvements.

#### **Deferred Financing Costs**

Deferred financing costs representing third-party, lender debt issuance costs are deferred and amortized using the effective interest rate method over the term of the related long-term debt agreement, and the straight-line method for the revolving credit agreement.

Debt issuance costs related to term loans are reflected as a direct deduction from the carrying amount of Long-term debt liability. Debt issuance costs related to revolving credit facilities are capitalized and reflected as an other asset.

#### Notes to Consolidated Financial Statements December 31, 2017

**Note 2** — Significant Accounting Policies – (continued)

#### **Stock-Based Compensation**

Successor

Upon approval of the Business Combination, the Company adopted the Limbach Holdings, Inc. Omnibus Incentive Plan (the "2016 Plan"). Certain employees, directors and consultants will be eligible to be granted awards under the 2016 Plan, other than incentive stock options, which may be granted only to employees. The Company has reserved 800,000 shares of the Company's common stock for issuance under the 2016 Plan. The number of shares issued or reserved pursuant to the 2016 Plan will be adjusted by the plan administrator, as they deem appropriate and equitable, as a result of stock splits, stock dividends, and similar changes in the Company's common stock. In connection with the grant of an award, the plan administrator may provide for the treatment of such award in the event of a change in control.

During 2017, the Company granted restricted stock units ("RSUs") under the 2016 Plan. Stock-based compensation awards granted to executives, employees, and non-employee directors are measured at fair value and recognized as an expense. For awards with service conditions only, the Company recognizes compensation expense on a straight-line basis over the requisite service period based on the closing market price of the Company's common stock at the grant date. For awards with service and performance conditions ("PRSUs"), the Company recognizes compensation expense based on the closing market price of the Company's common stock at the grant date using the graded vesting method over the requisite service period. Estimates of compensation expense for an award with performance conditions are based on the probable outcome of the performance conditions. The cumulative effect of changes in the probability outcomes are recorded in the period in which the changes occur. For awards with market-based conditions ("MRSUs"), the Company uses a Monte Carlo simulation model to estimate the grant-date fair value. The fair value related to market-based awards is recorded as compensation expense using the graded vesting method regardless of whether the market condition is achieved or not. The Company has elected to account for forfeitures as they occur to determine the amount of compensation expense to be recognized each period. At December 31, 2016, no stock-based awards had been granted under the 2016 Plan.

#### Predecessor

The Company measured future compensation expense for all stock options and warrants based on the fair value of the awards at the grant date using the Black-Scholes option pricing model. The Company's Predecessor stock options could only be exercised in connection with a change in control of the Company, consummation of an initial public offering, or dissolution of the Company, as defined by the agreement. In conjunction with the Business Combination on July 20, 2016, the Predecessor options were exercised in a cashless exercise and compensation expense for all outstanding options was recorded in the Predecessor period from January 1, 2016 to July 19, 2016.

#### **Income Taxes**

#### Successor

The provision for income taxes includes federal, state and local taxes. The Company accounts for income taxes in accordance with ASC Topic 740 — Income Taxes, which requires the use of the asset and liability method. Under this method, deferred tax assets and liabilities and income or expense is recognized for the expected future tax consequences of temporary differences between the financial statement carrying values and their respective tax bases, using enacted tax rates expected to be applicable in the years in which the temporary differences are expected to reverse. Changes in tax rates are recorded to deferred tax assets and liabilities and reflected in the provision for income taxes during the period that includes the enactment date.

#### Notes to Consolidated Financial Statements December 31, 2017

#### **Note 2** — Significant Accounting Policies – (continued)

The Company evaluates the realizability of its deferred tax assets and establishes a valuation allowance when it is more likely than not that all or a portion of the deferred tax assets will not be realized. Potential for recovery of deferred tax assets is evaluated by estimating the future taxable profits expected, scheduling of anticipated reversals of taxable temporary differences, and considering prudent and feasible tax planning strategies.

Any interest or penalties incurred related to unrecognized tax benefits are recorded as tax expense in the provision for income tax expense line item of the accompanying Consolidated Statements of Operations. The Company has not incurred interest expense or penalties related to income taxes during any period presented in the Consolidated Financial Statements. The Consolidated Financial Statements reflect expected future tax consequences of such positions presuming the taxing authorities have full knowledge of the position and all relevant facts, but without considering time values.

#### Predecessor

The Predecessor was a limited liability company treated as a partnership for federal and state income tax purposes with all income tax liabilities and/or benefits of the Predecessor being passed through to its members. As such, no recognition of federal or state income taxes for the Predecessor or its subsidiaries that are organized as limited liability companies or limited partnerships was provided for in the accompanying Predecessor Consolidated Financial Statements.

#### **Fair Value Measurements**

The Company measures the fair value of financial assets and liabilities in accordance with ASC Topic 820 — Fair Value Measurements and Disclosures, which defines fair value, establishes a framework for measuring fair value and expands disclosures about fair value measurements. ASC Topic 820 establishes a fair value hierarchy that prioritizes the inputs to valuation techniques used to measure fair value and requires an entity to maximize the use of observable inputs and minimize the use of unobservable inputs. The hierarchy gives the highest priority to unadjusted quoted prices in active markets for identical assets or liabilities (Level 1 measurements) and the lowest priority to measurements involving significant unobservable inputs (Level 3 measurements). The three levels of the fair value hierarchy are as follows:

- Level 1 inputs are quoted prices (unadjusted) in active markets for identical assets or liabilities that are accessible at the measurement date;
- Level 2 inputs other than quoted prices included in Level 1 that are observable for the asset or
  liability either directly or indirectly such as quoted prices in active markets for similar assets and
  liabilities, quoted prices for identical or similar assets or liabilities in markets that are not active, or
  other inputs that are observable or can be corroborated by observable market data for substantially
  the full term of assets or liabilities; and
- Level 3 unobservable inputs in which little or no market data exists, therefore requiring an entity to develop its own assumptions.

#### Successor

The Company believes that the carrying amounts of its financial instruments, including cash and cash equivalents, trade accounts receivable, and accounts payable, consist primarily of instruments without extended maturities, which approximate fair value primarily due to their short-term maturities and low risk of counterparty default. We also believe that the carrying value of the term portion of the new senior credit facility approximates its fair value due to the variable rate on such debt. As of December 31, 2017, the Company determined the fair value of its senior credit facility term loan was \$17.6 million and its revolver loan was \$5.6 million. Such fair value was determined using discounted estimated future cash flows using level 3 inputs.

#### Notes to Consolidated Financial Statements December 31, 2017

#### Note 2 — Significant Accounting Policies – (continued)

To determine the fair value of the warrants issued in connection with the Business Combination, the Company utilized the Black-Scholes model. See Note 4 — Business Combination for further discussion.

#### **Cumulative Redeemable Convertible Preferred Stock**

The Company's cumulative redeemable convertible preferred stock is classified as temporary equity and is shown net of issuance costs. Unpaid cumulative preferred dividends are compounded and accumulated at each quarterly dividend date using the straight-line method and presented within the carrying value of the preferred stock. As of December 31, 2017, the difference between the carrying value and redemption value is due to the issuance costs and the difference between the accrual of dividends using the straight-line method and the actual stated dividend amount. On the six-year anniversary of its issuance, the preferred stock is to be redeemed by the Company. As of this date, the carrying value will equal its redemption value.

#### **Earnings per Share**

Successor

The Company calculates earnings per share in accordance with ASC Topic 260 — Earnings per Share ("EPS"). Basic earnings per common share applicable to common stockholders is computed by dividing earnings applicable to common stockholders by the weighted-average number of common shares outstanding and assumed to be outstanding.

Diluted EPS assumes the dilutive effect of outstanding common stock warrants, unit purchase options ("UPOs") and RSUs, all using the treasury stock method, and the dilutive effect of the Series A cumulative convertible preferred stock, using the "if-converted" method.

Warrants to purchase 600,000 shares of common stock at \$15.00 per share were outstanding but were not included in the computation of diluted earnings per share for the period ended December 31, 2017 because the warrants' exercise price was greater than the average market price of the common shares during the period. These warrants, which expire on various dates through July 20, 2023, were still outstanding at December 31, 2017. In addition, 400,000 shares of preferred stock were not included in the year-to-date 2017 computation of diluted earnings per share because their effects would have been anti-dilutive. Our 176,965 unvested outstanding service-based RSUs were also not included in the year-to-date 2017 diluted earnings per share computation because their effects would have been antidilutive. Lastly, 146,500 PRSUs and 66,500 MRSUs were not included in the computation of diluted earnings per share because the performance and market conditions were not satisfied during 2017 and they would also not be satisfied if the reporting date was at the end of the contingency period.

#### Notes to Consolidated Financial Statements December 31, 2017

#### Note 2 — Significant Accounting Policies – (continued)

The computation of diluted EPS for the Successor for the period from July 20, 2016 through December 31, 2016 excluded 688,219 potential shares related to preferred stock under the "if-converted" method and 206,428 potential shares from warrants using the treasury stock method, which although "in the money" (the average market price exceeded the exercise price), would have been antidilutive for the period. Diluted EPS also excluded 51,304 potential shares under the treasury stock method in connection with 300,000 UPOs (issued in 2014) as to do so would also have been antidilutive for that period. On December 7, 2016, 282,900 UPOs were exercised, thereby leaving 17,100 UPOs outstanding and available for exercise at December 31, 2016.

	For the Period from January 1, 2017 through December 31,	For the Period from July 20, 2016 through December 31,
(in thousands, except per share amounts)	2017	2016
EPS numerator:		
Net income (loss)	\$ 712	(698)
Less: Undistributed preferred stock dividends	(809)	(423)
Less: Premium paid on partial preferred redemption	(847)	
Net loss attributable to Limbach Holdings, Inc. common stockholders	\$ (944)	(1,121)
EPS denominator:		
Weighted average shares outstanding – basic	7,471	6,040
Impact of dilutive securities		
Warrants in the money		_
Nonvested Restricted Stock Units	_	_
UPOs in the money		
Weighted average shares outstanding – diluted	7,471	6,040
Basic EPS attributable to common stockholders:		
Net loss attributable to Limbach Holdings, Inc. common stockholders	<u>\$ (0.13)</u>	<u>\$ (0.19)</u>
Diluted EPS attributable to common stockholders:		
Net loss attributable to Limbach Holdings, Inc. common stockholders	<u>\$ (0.13)</u>	<u>\$ (0.19)</u>

#### **Segment Disclosure**

The Company manages and measures performance of its business in two distinct operating segments: Construction and Service. The significant accounting policies described in this note are utilized within our segment reporting. The accounting policies of the segments are the same as those described in the summary of significant accounting policies. Management evaluates performance based on income from operations of the respective branches after the allocation of Corporate office operating expenses. Transactions between segments are eliminated in consolidation. Our Corporate office provides general and administrative support services to our two operating segments. Management allocates costs between segments for selling, general and administrative expenses and depreciation expense.

The Company does not identify capital expenditures and total assets by segment in its internal financial reports due in part to the shared use of a centralized fleet of vehicles and specialized equipment. Interest expense is also not allocated to segments because of the Company's corporate management of debt service, including interest.

#### Notes to Consolidated Financial Statements December 31, 2017

#### Note 3 — Accounting Standards

Recently Adopted Accounting Standards

In March 2016, the FASB issued ASU 2016-09, "Compensation—Stock Compensation: Improvements to Employee Share-Based Payment Accounting" to simplify accounting for employee share-based payment transactions, including the income tax consequences, classification of awards as either equity or liabilities and classification on the statement of cash flows. The guidance is effective for financial statements issued for annual periods beginning after December 15, 2017, and for interim periods within fiscal years beginning after December 15, 2018. The Company early adopted this standard during the quarter ended September 30, 2017, and accordingly, followed such guidance when accounting for the stock-based compensation awards which were granted by the Company during the quarter ended September 30, 2017. The adoption of this standard had no impact on the Consolidated Financial Statements.

In August 2016, the FASB issued ASU 2016-15, "Statement of Cash Flows: Classification of Certain Cash Receipts and Cash Payments" to address diversity in practice in how certain cash receipts and cash payments are presented and classified in the statement of cash flows. The guidance is effective for financial statements issued for annual periods beginning after December 15, 2018, and for interim periods within fiscal years beginning after December 15, 2019. Early adoption is permitted, including adoption in an interim period. If an entity early adopts the amendments in an interim period, any adjustments should be reflected as of the beginning of the fiscal year that includes that interim period. An entity that elects early adoption must adopt all of the amendments in the same period. The amendments should be applied using a retrospective transition method to each period presented. The Company early adopted this standard during the quarter ended September 30, 2017. The adoption of this standard had no material impact on the Consolidated Financial Statements.

In January 2017, the FASB issued ASU 2017-03, "Accounting Changes and Error Corrections (Topic 250) and Investments — Equity Method and Joint Ventures (Topic 323)," which applies to ASU 2014-09 and ASU 2016-02 and provides an SEC staff view that a Company must evaluate ASUs not yet adopted to determine the appropriate financial statement disclosures about the potential material impacts of those ASUs on the financial statements when adopted in a future period according to Staff Accounting Bulletin ("SAB") Topic 11.M. If the Company does not know or cannot reasonably estimate the impact that adoption of the ASU is expected to have on the financial statements, a statement should be made to that effect and additional qualitative financial statement disclosures should be made to assist the financial statement reader in assessing the significance of the impact that the standard will have on the financial statements when adopted. This guidance was effective upon issuance and has been adopted.

#### Recent Accounting Pronouncements

The effective dates shown in the following pronouncements are private company effective dates, based upon the Company's election to conform to private company effective dates based on the relief provided to Emerging Growth Companies ("EGC") under the JOBS Act.

In May 2014, the Financial Accounting Standards Board ("FASB") issued Accounting Standards Update ("ASU") 2014-09, "Revenue from Contracts with Customers — Topic 606," which supersedes the revenue recognition requirements in FASB Accounting Standard Codification ("ASC") 605. The new guidance established principles for reporting revenue and cash flows arising from an entity's contracts with customers. This new revenue recognition standard will replace all of the recognition guidance within GAAP. This guidance was deferred by ASU 2015-14, Revenue from Contracts with Customers (Topic 606): Deferral of the Effective Date, issued by the FASB in August 2015, which deferred the effective date of ASU 2014-09 from annual and interim periods beginning after December 15, 2017 to annual and interim periods beginning after December 15, 2018. In March 2016, the FASB issued ASU 2016-08, Revenue from Contracts with Customers: Principal versus Agent Considerations, which further clarifies the implementation guidance in ASU 2014-09. In April 2016, the FASB issued ASU 2016-10, Revenue from Contracts with Customers

#### Notes to Consolidated Financial Statements December 31, 2017

#### **Note 3** — Accounting Standards – (continued)

(Topic 606): Identifying Performance Obligations and Licensing, to expand the guidance on identifying performance obligations and licensing within ASU 2014-09. In May 2016, the FASB issued ASU 2016-12, Revenues from Contracts with Customers: Narrow-Scope Improvements and Practical Expedients, which amends the guidance in the new revenue standard on collectability, noncash consideration, presentation of sales tax, and transition. The amendments are intended to address implementation issues that were raised by stakeholders and provide additional practical expedients to reduce the cost and complexity of applying the new revenue standard. The guidance can be applied on a full retrospective or modified retrospective basis whereby the entity records a cumulative effect of initially applying this update at the date of initial application. In December 2016, the FASB issued ASU 2016-20, "Technical Corrections and Improvements to Topic 606, Revenue from Contracts with Customers" intended to clarify the codification or to correct unintended application of the guidance which clarifies the definition of loan guarantee fees, what should be considered in contract costs impairment testing, a requirement that provisions for losses on construction-type and production-type contracts be determined at the least at the contract level, exclusion of insurance contracts from scope, specific disclosures regarding remaining performance obligations, disclosure of prior-period performance obligations and gives an example of contract modifications. These standards are required to be implemented by the Company for its fiscal year beginning January 1, 2019, including interim periods within that reporting period. Since the Company has not yet commenced its analysis of the new revenue recognition standard or selected the basis on which it will be applied, we cannot estimate the impact of its adoption on the Consolidated Financial Statements. Beginning in the third quarter of 2017, we initiated a request for proposal to identify a firm to assist the Company in evaluating the impact of the new pronouncement on our contracts. During the first quarter of 2018, the Company selected a firm to provide this assistance and will be commencing our assessment of the new standard, which will include a review of our various types of revenue arrangements, consideration of our existing accounting policies and an evaluation of the effects of the new disclosure requirements on our business processes, controls and systems.

In February 2016, FASB issued ASU No. 2016-02, "Leases (Topic 842)." ASU 2016-02 provides an approach for classifying leases as either finance leases or operating leases. For either classification, a right-of-use asset and a lease liability will be required to be recognized, unless the term of the lease is one year or less. The guidance is required to be applied using a modified retrospective approach which includes optional practical expedients. It is effective for annual periods beginning after December 15, 2019, and for interim periods within fiscal years beginning after December 15, 2020. The Company has not yet commenced its evaluation of this standard to determine the impact of its adoption on the Consolidated Financial Statements.

In November 2016, the FASB issued ASU 2016-18, "Statement of Cash Flows: Restricted Cash" to address diversity in practice in the classification and presentation of changes in restricted cash on the statement of cash flows. The guidance is effective for financial statements issued for annual periods beginning after December 15, 2018, and for interim periods within years beginning after December 15, 2019. Early adoption is permitted, including adoption in an interim period. If an entity early adopts the amendments in an interim period, any adjustments should be reflected as of the beginning of the year that includes that interim period. An entity that elects early adoption must adopt all of the amendments in the same period. The amendments should be applied using a retrospective transition method to each period presented. The adoption of this standard is expected to have no material impact on the Consolidated Financial Statements.

In January 2017, the FASB issued ASU 2017-01, "Business Combinations (Topic 805): Clarifying the Definition of a Business" to assist entities with evaluating whether transactions should be accounted for as acquisitions (or disposals) of assets or businesses. The amendments provide a screen to determine when a set of assets and activities is not a business. If the screen is not met, the amendments require further consideration of inputs, substantive processes and outputs to determine whether the transaction is an acquisition of a business. This guidance is effective for financial statements issued for annual periods beginning after

#### Notes to Consolidated Financial Statements December 31, 2017

#### Note 3 — Accounting Standards – (continued)

December 15, 2018, and for interim periods within annual periods beginning after December 15, 2019. The amendments in this update are to be applied prospectively on or after the effective date. The Company is currently evaluating this standard to determine the impact on its Consolidated Financial Statements.

In January 2017, the FASB issued ASU 2017-04, "Intangibles — Goodwill and Other — Simplifying the Test for Goodwill Impairment" to address the cost and complexity of the goodwill impairment test which resulted in the elimination of Step 2 from the goodwill impairment test. Step 2 measured a goodwill impairment loss by comparing the implied fair value of goodwill by assigning fair value of a reporting unit to all of its assets and liabilities as if that reporting unit had been acquired in a business combination. Rather, the Company would be required to do its annual and interim goodwill impairment tests by comparing the fair value of the reporting unit with its carrying amount and to recognize an impairment charge for the amount by which the carrying amount is greater than the reporting unit's fair value, not to exceed the total amount of goodwill allocated to that reporting unit. Income tax effects measuring the goodwill impairment loss, if applicable, from any tax deductible goodwill on the carrying amount on the reporting unit should also be considered. The guidance is effective for financial statements issued for its annual or any interim goodwill impairment tests in fiscal years beginning after December 15, 2021. Early adoption is permitted for interim or annual goodwill impairment tests performed on testing dates after January 1, 2017. The amendments in this Update are to be applied on a prospective basis along with a disclosure of the nature and reason for the change in accounting principle upon initial adoption. The Company is currently evaluating this standard to determine the impact on the Consolidated Financial Statements.

#### Note 4 — Business Combination

On July 20, 2016, pursuant to the Merger Agreement, a wholly owned subsidiary of the Company merged with and into LHLLC in a transaction accounted for as a business combination. Following this transaction, 1347 Capital changed its name to Limbach Holdings, Inc. The fair value of the assets acquired and liabilities assumed were as follows:

(in thousands)	As of July 20, 2016
Cash and cash equivalents	\$ 238
Restricted cash	63
Accounts receivable	80,930
Property and equipment	20,990
Intangible assets	20,910
Costs and estimated earnings in excess of billings on uncompleted contracts	38,215
Other current assets	2,272
Other assets	130
Advances to and equity in joint ventures, net	6
Deferred tax assets	380
Total assets acquired	164,134
Accounts payable, including retainage	35,596
Accrued expenses and other current liabilities	26,507
Billings in excess of costs on and estimated earnings on uncompleted contracts	30,068
Long-term debt	30,858
Other long term liabilities	645
Total liabilities assumed	123,674
Net assets acquired	\$ 40,460

#### Notes to Consolidated Financial Statements December 31, 2017

#### **Note 4 — Business Combination – (continued)**

LHLLC's equity holders and option holders received consideration comprised of (a) \$32.4 million in cash, (b) 2,200,005 shares of Company common stock, (c) 666,670 merger warrants, each exercisable for one share of Company common stock at an exercise price of \$12.50 per share, and (d) 1,000,006 additional warrants, each exercisable for one share of Company common stock at an exercise price of \$11.50 per share. Certain of the shares and warrants are subject to lockup agreements and securities law restrictions. Additional cash in excess of fair value of \$0.6 million was paid to LHLLC (Predecessor) Class C Unit Option holders, resulting in share-based compensation expense to Limbach Holdings, Inc. (Successor) of \$0.6 million for the period from July 20, 2016 through December 31, 2016. Total cash paid, including the additional share-based compensation, was \$33.0 million.

The fair value of the consideration paid was as follows:

(in thousands, except shares and per share amounts)		As of July 20, 2016
Purchase price		
Cash consideration paid for Limbach Facilities common shares		\$32,396
Number of 1347 Capital common shares delivered	2,200,005	
Fair value on July 20, 2016		17,465
Number of 1347 Capital warrants delivered, 5 year, \$11.50 strike		
price	1,000,006	
Fair value on July 20, 2016		599
Number of 1347 Capital warrants delivered, 7 year, \$12.50 strike		
price	666,670	
Fair value on July 20, 2016		488
Total consideration paid		\$50,948

As part of the consideration in the Business Combination, the Company issued equity securities to LHLLC's equity holders pursuant to an effective registration statement (common stock and Merger Warrants) and pursuant to a private placement (Additional Merger Warrants) under Section 4(a)(2) of the Securities Act of 1933, as amended ("Securities Act"). Securities Act restrictions on the resale of such securities constitute a security-specific restriction under fair value guidance; therefore, a price adjustment to the fair value is appropriate for affiliates of the Company who own in excess of 10% of the outstanding securities. Fair value determinations for the securities used as consideration are valued at market prices, unless they have a security-specific restriction. Fair value determination for securities with security-specific restrictions under federal securities laws incorporate a price adjustment to the market price.

In connection with the Business Combination, 2,800,000 shares of the former 1347 Capital Corp. common stock were redeemed for cash totaling \$28.0 million by stockholders who elected to redeem their existing shares in connection with the vote to approve the merger transaction. There were 3,995,919 public shares of 1347 Capital Corp. common stock subject to mandatory conversion prior to the Business Combination. This conditionally convertible common stock (including stock that featured conversion rights that were either within the control of the holder or subject to conversion upon the occurrence of uncertain events not solely within 1347 Capital Corp.'s control) was reclassified from a liability to stockholders' equity at the time of conversion in connection with the Business Combination.

#### Notes to Consolidated Financial Statements December 31, 2017

#### Note 4 — Business Combination – (continued)

As of July 20, 2016, non-affiliated shareholders (as defined under federal securities laws), who received securities resulting from the Business Combination, owned the following Company securities:

- 457,005 shares of common stock, valued at \$9.01 (Merger Shares)
- 137,569 Merger Warrants, 7-year expiration, each exercisable for one share of common stock at a price of \$12.50 per share, valued at \$1.13 per warrant
- 206,355 Additional Warrants, 5-year expiration, each exercisable for one share of common stock at a price of \$11.50 per share, valued at \$0.98 per warrant

One shareholder entity, which qualified as an affiliate of the Company under federal securities laws, owned securities that were subject to a price adjustment in the fair value computation of consideration paid via the Business Combination at July 20, 2016. As of July 20, 2016, this affiliate received the following securities, all of which resulted from the business combination:

- 1,743,000 Merger Shares, valued at \$7.66
- 529,101 Merger Warrants, 7-year expiration, each exercisable for one share of common stock at a price of \$12.50 per share, valued at \$0.63 per warrant
- 793,651 Additional Warrants, 5-year expiration, each exercisable for one share of common stock at a price of \$11.50 per share, valued at \$0.50 per warrant

As of July 20, 2016, the valuation of the warrants issued in connection with the Business Combination was performed using the Black-Scholes option model with the following inputs:

#### Merger Shares:

Current stock price	**************************************	<b>Non-Affiliates</b> \$9.01 <sup>(2)</sup>
\$12.50 Merger Warrants:		
	Affiliate	Non-Affiliates
Current stock price	\$ 7.66 <sup>(1)</sup>	\$ 9.01 <sup>(2)</sup>
Exercise price	12.50	12.50
Risk-free rate	1.27%	1.27%
Expected term (in years)	7.00	7.00
Expected volatility	20%	20%
Expected dividend yield	0.00%	0.00%
\$11.50 Merger Warrants:		
	Affiliate	Non-Affiliates
Current stock price	\$ 7.66 <sup>(1)</sup>	\$ 9.01 <sup>(2)</sup>
Exercise price	11.50	11.50
Risk-free rate	1.15%	1.15%
Expected term (in years)	5.00	5.00
Expected volatility	20%	20%
Expected dividend yield	0.00%	0.00%

<sup>(1)</sup> A price adjustment of 15% to the stock price input was made for the securities held by the affiliate.

<sup>(2)</sup> The stock price input used for non-affiliates' shares was 100% of the stock price fair value at July 20, 2016.

#### Notes to Consolidated Financial Statements December 31, 2017

#### Note 4 — Business Combination – (continued)

The following is a reconciliation of the purchase price paid in connection with the acquisition over the estimated fair value of net assets acquired, as allocated to goodwill:

(in thousands)	As of July 20, 2016
Total consideration paid	\$50,948
Less: Net assets acquired	40,460
Goodwill	\$10,488

Direct transaction-related costs consist of costs incurred in connection with the Merger Agreement and the Business Combination. These costs, totaling \$0.1 million for the period from July 20, 2016 through December 31, 2016 (Successor), are reflected in selling, general and administrative expenses in the respective Consolidated Statement of Operations. 1347 Capital also incurred transaction costs of \$5.9 million independently prior to the Business Combination, and since the SPAC is not consolidated with the Predecessor (see Note 2 — Significant Accounting Policies, Basis of Presentation), those costs are not reflected in the Predecessor financial statements.

Additional costs consisting of stock option and other compensation-related expenses were recorded in connection with the Business Combination. These costs, totaling \$0.6 million for the period from July 20, 2016 through December 31, 2016 (Successor), and \$1.5 million for the period July 1, 2016 through July 19, 2016 (Predecessor), are reflected in selling, general and administrative expenses in the respective Consolidated Statements of Operations. This Predecessor amount reflects compensation expense associated with stock options which became fully vested and exercisable in connection with the Business Combination.

The following table summarizes the Company's final allocation of the identifiable intangible assets acquired as of July 20, 2016, the closing date of the Business Combination:

(in thousands)	Gross Amount at Acquisition Date	Average Amortization Period (in Years)
Trade Name	\$ 9,960	Indefinite
Backlog – Construction	4,830	2.5 Years
Backlog – Service	880	1 Year
Customer Relationships – Service	4,710	15 Years
Favorable Leasehold Interests	530	8.67 Years
Total Intangible assets, excluding Goodwill	\$20,910	

Weighted

Goodwill represents the excess of the purchase price over the estimated fair value assigned to tangible and identifiable intangible assets acquired and liabilities assumed from the Predecessor. Goodwill of \$10.5 million was associated with the Business Combination, and is deductible for tax purposes.

Per ASC Topic 805 — Business Combinations, a qualitative description of the factors that make up the goodwill amount recognized includes expected synergies from combining the ability to raise new investment for acquisition and growth in public capital markets, and other intangible assets, such as acquired workforce and growth opportunities, which do not qualify as separately recognizable intangible assets under GAAP.

The Company estimated the fair value of its acquired intangible assets using the relief from royalty method for the Trade Name, and the profit contribution method for the Backlog — Construction, Backlog — Service, and Customer Relationships — Service. Under the relief from royalty method, the Company's fair value estimate of their acquired trade name was determined based on the present value of the

#### Notes to Consolidated Financial Statements December 31, 2017

#### Note 4 — Business Combination – (continued)

economic royalty savings associated with the ownership or possession of the trade name based on an estimated royalty rate applied to the cash flows to be generated by the business. Under the profit contribution method, the value of the intangible asset is equal to the present value of the after-tax cash flows attributable solely to the subject intangible asset.

The following unaudited pro forma financial information summarizes the combined results of operations for the Company as though the Business Combination had occurred on January 1, 2015:

(in thousands)	Statement of Operation for the year ended December 31, 2016
Pro forma revenues	\$446,994
Pro forma net income (loss) attributable to common stockholders	\$ (568)

The pro forma financial information does not include any costs related to the Business Combination. In addition, the pro forma financial information does not assume any impacts from revenue, cost or other operating synergies that could be generated as a result of the Business Combination. The unaudited pro forma financial information is not necessarily indicative of what the Company's results would have been had the Business Combination been consummated on such dates or project results of operations for any future period.

The following pro forma adjustments were incorporated into the presentation:

- 1. Successor and Predecessor periods have been combined in the pro forma for the year ended December 31, 2016.
- 2. Transaction costs related to the Business Combination were eliminated.
- 3. Intangible amortization is based on the economic values derived from definite-lived intangible assets.
- 4. Depreciation is incorporated based on the new fair values and estimated useful lives of fixed assets.
- 5. Interest expense is recognized on new debt financing.
- 6. Preferred dividends are recognized on the new issue of cumulative redeemable convertible preferred stock.
- 7. Statutory provision for income taxes was used.
- 8. The activities of 1347 Capital have been excluded for the period from January 1, 2016 through July 19, 2016 because it was not consolidated and its operations were *de minimis*, as discussed in Note 2 Significant Accounting Policies, Basis of Presentation.

#### Note 5 — Accounts Receivable and Allowance for Doubtful Accounts

Accounts receivable and the allowance for doubtful accounts are comprised of the following:

(in thousands)	December 31, 2017	December 31, 2016
Accounts receivable – trade	\$103,506	\$ 90,296
Retainage	26,070	23,868
Allowance for doubtful accounts	(233)	(192)
Accounts receivable, net	\$129,343	\$113,972

#### Notes to Consolidated Financial Statements December 31, 2017

#### Note 6 — Contracts in Progress

(in thousands)	December 31, 2017	December 31, 2016
Revenue earned on uncompleted contracts	\$ 557,164	\$ 532,549
Less: Billings to date	(552,701)	(539,780)
Net underbilling (overbilling)	\$ 4,463	(7,231)
The above is reflected in the accompanying consolidated balance sheets as follows:		
Costs and estimated earnings in excess of billing on uncompleted		
contracts	33,006	31,959
Billings in excess of costs and estimated earnings on uncompleted		
contracts	(28,543)	(39,190)
Net underbilling (overbilling)	\$ 4,463	\$ (7,231)

Accounts payable includes retainage due to subcontractors totaling \$11.1 million and \$8.9 million as of December 31, 2017 and 2016, respectively.

The Company has asserted claims and may have unresolved change orders on certain construction projects. These occur typically as a result of scope changes and project delays. Management continually evaluates these items and estimates the recoverable amounts and, if significant, these recoverability estimates are evaluated to determine the net realizable value. If additional amounts are recovered, additional contract revenue would be recognized. The current estimated net realizable value on such items as recorded in costs and estimated earnings in excess of billings on uncompleted contracts in the consolidated balance sheets was \$10.3 million and \$7.9 million as of December 31, 2017 and 2016, respectively. The Company anticipates that the majority of such amounts will be earned as revenue within one year.

#### Note 7 — Property and Equipment

Property and equipment consist of the following at December 31:

(in thousands)	2017	2016
Land and improvements	\$ 400	\$ 400
Buildings and leasehold improvements	6,102	5,022
Machinery and equipment	19,256	15,712
Gross property and equipment	25,758	21,134
Less: Accumulated depreciation	(7,840)	(2,593)
Property and equipment, net of accumulated depreciation	\$17,918	\$18,541

The cost of assets recorded under capital leases was \$7.8 million and \$6.2 million at December 31, 2017 and 2016, respectively. Accumulated depreciation on these capital leases was \$4.0 million and \$1.4 million at December 31, 2017 and 2016, respectively. The depreciation expense from assets recorded under capital leases is included in depreciation.

Depreciation expense was \$5.5 million for the year ended December 31, 2017 (Successor), \$2.6 million for the period from July 20, 2016 through December 31, 2016 (Successor) and \$1.6 million for the period from January 1, 2016 through July 19, 2016 (Predecessor).

On December 30, 2016 the Company sold a building and land in Sanford, Florida for total consideration received of \$2.0 million. As a result of the sales transaction, the Company recorded a net loss on the sale in the amount of \$0.2 million which is recorded in the Successor Consolidated Statement of Operations for the period July 20, 2016 through December 31, 2016.

#### Notes to Consolidated Financial Statements December 31, 2017

# Note 8 — Goodwill and Intangibles

Intangible assets, including goodwill, are comprised of the following:

(in thousands)	Gross carrying	Accumulated amortization	Net intangible assets
(in thousands) December 31, 2017	amount	amortization	assets
Amortized intangible assets:			
Backlog – Construction	\$ 4,830	\$(4,347)	\$ 483
<u> </u>	880	(880)	<b>ў 4</b> 63
Backlog – Service	4,710	(1,359)	3,351
Favorable Leasehold Interests	530	(1,339)	431
		<del></del>	
Total amortized intangible assets	10,950	(6,685)	4,265
Unamortized intangible assets:			
Trade Name	9,960		9,960
Total unamortized intangible assets	9,960	_	9,960
Total amortized and unamortized assets,			
excluding goodwill	\$20,910	\$(6,685)	\$14,225
Goodwill	\$10,488	<u> </u>	\$10,488
(in thousands)	Gross carrying amount	Accumulated amortization	Net intangible
(in thousands) December 31, 2016		Accumulated amortization	Net intangible assets
December 31, 2016	carrying		
December 31, 2016 Amortized intangible assets:	carrying amount	amortization	assets
December 31, 2016  Amortized intangible assets:  Backlog – Construction	carrying	s(2,222)	
December 31, 2016  Amortized intangible assets:  Backlog – Construction  Backlog – Service	\$ 4,830	\$(2,222) (398)	\$ 2,608 482
December 31, 2016  Amortized intangible assets:  Backlog – Construction  Backlog – Service  Customer Relationships – Service	\$ 4,830 880 4,710	\$(2,222) (398) (452)	\$ 2,608 482 4,258
December 31, 2016  Amortized intangible assets:  Backlog – Construction  Backlog – Service  Customer Relationships – Service  Favorable Leasehold Interests	\$ 4,830 880 4,710 530	\$(2,222) (398) (452) (31)	\$ 2,608 482 4,258 499
December 31, 2016  Amortized intangible assets:  Backlog – Construction  Backlog – Service  Customer Relationships – Service  Favorable Leasehold Interests  Total amortized intangible assets	\$ 4,830 880 4,710	\$(2,222) (398) (452)	\$ 2,608 482 4,258
December 31, 2016  Amortized intangible assets:  Backlog – Construction  Backlog – Service  Customer Relationships – Service  Favorable Leasehold Interests  Total amortized intangible assets  Unamortized intangible assets:	\$ 4,830 880 4,710 530 10,950	\$(2,222) (398) (452) (31)	\$ 2,608 482 4,258 499 7,847
December 31, 2016  Amortized intangible assets:  Backlog – Construction  Backlog – Service  Customer Relationships – Service  Favorable Leasehold Interests  Total amortized intangible assets  Unamortized intangible assets:  Trade Name	\$ 4,830 880 4,710 530 10,950	\$(2,222) (398) (452) (31)	\$ 2,608 482 4,258 499 7,847
December 31, 2016  Amortized intangible assets:  Backlog – Construction  Backlog – Service  Customer Relationships – Service  Favorable Leasehold Interests  Total amortized intangible assets  Unamortized intangible assets:  Trade Name  Total unamortized intangible assets	\$ 4,830 880 4,710 530 10,950	\$(2,222) (398) (452) (31)	\$ 2,608 482 4,258 499 7,847
December 31, 2016  Amortized intangible assets:  Backlog – Construction  Backlog – Service  Customer Relationships – Service  Favorable Leasehold Interests  Total amortized intangible assets  Unamortized intangible assets:  Trade Name	\$ 4,830 880 4,710 530 10,950	\$(2,222) (398) (452) (31)	\$ 2,608 482 4,258 499 7,847
December 31, 2016  Amortized intangible assets:  Backlog – Construction  Backlog – Service  Customer Relationships – Service  Favorable Leasehold Interests  Total amortized intangible assets  Unamortized intangible assets:  Trade Name  Total unamortized intangible assets  Total amortized and unamortized assets,	\$ 4,830 880 4,710 530 10,950 9,960 9,960	\$(2,222) (398) (452) (31) (3,103)	\$ 2,608 482 4,258 499 7,847 9,960 9,960

The definite-lived intangible assets are amortized over the period the Company expects to receive the related economic benefit, which for customer relationships is based upon estimated future net cash inflows. The Company has previously determined that its trade name has an indefinite useful life. The Limbach trade name has been in existence since the Company's founding in 1901 and therefore is an established brand within the industry.

#### Notes to Consolidated Financial Statements December 31, 2017

## Note 8 — Goodwill and Intangibles – (continued)

The estimated remaining useful lives of definite-lived intangible assets are as follows:

Asset	Amortization Method	Estimated Remaining Useful Life
Backlog – Construction	Pattern of economic benefit	1.5 Years
Customer Relationships - Service	Pattern of economic benefit	14.0 Years
Favorable Leasehold Interests	Straight line	7.67 Years

The Successor's estimated amortization expense is as follows for the years ending December 31:

(in thousands)	Estimated Amortization Expense
2018	\$1,272
2019	\$ 642
2020	\$ 525
2021	\$ 431
2022	\$ 357
2023 and thereafter	\$1,038
Total	\$4,265

Total amortization expense for these amortizable intangible assets was \$3.6 million for the year ended December 31, 2017 and \$3.1 million for the Successor period from July 20, 2016 to December 31, 2016. There were no intangible assets in the Predecessor periods, and accordingly, there was no amortization expense.

The Company did not recognize any impairment charges related to goodwill or definite and indefinite-lived intangible assets for the year ended December 31, 2017 or the period from July 20, 2016 to December 31, 2016.

#### Note 9 — Accrued Expenses and Other Current Liabilities

Accrued expenses and other current liabilities are comprised of the following as of December 31:

(in thousands)	2017	2016
Accrued payroll and related liabilities	\$ 5,430	\$ 4,658
Accrued bonus and commissions	4,542	5,169
Accrued insurance liabilities	1,005	1,096
Accrued job costs	9,818	12,659
Bank overdraft	7,780	_
Other accrued liabilities	2,350	2,447
Total	\$30,925	\$26,029

#### Notes to Consolidated Financial Statements December 31, 2017

#### Note 10 — Debt

Long-term debt consists of the following obligations as of December 31:

2017	2016
\$ 5,658	\$ —
17,635	22,500
_	33
3,830	3,719
27,123	26,252
(6,358)	(4,476)
(209)	(269)
\$20,556	\$21,507
	\$ 5,658 17,635 

As of December 31, 2017, the scheduled contractual repayments on long-term debt and capital leases are as follows:

Voor ending

(in thousands)	December 31
2018	\$ 6,358
2019	4,847
2020	4,402
2021	11,512
2022	4
Total	\$27,123

Successor

#### Credit Agreement

In conjunction with the completion of the Business Combination, all amounts outstanding under the Company's previous senior credit facility were paid in full and a subsidiary of the Company, Limbach Facility Services LLC ("LFS"), entered into a senior credit facility with multiple lenders (the "Credit Agreement"). This senior credit facility consists of a \$25.0 million revolving line of credit ("Credit Agreement Revolver") and a \$24.0 million term loan ("Credit Agreement Term Loan"), both with a maturity date of July 20, 2021. It is collateralized by substantially all of the assets of LFS and its subsidiaries. Principal payments of \$750,000 on the term loan are due quarterly through June 30, 2018. Principal payments of \$900,000 are due at the end of subsequent quarters through maturity of the loan, with any remaining amounts due at maturity. Outstanding borrowings on both the term loan and the revolving line of credit bear interest at either the Base Rate (as defined in the Credit Agreement) or LIBOR (as defined in the Credit Agreement), plus the applicable additional margin, payable monthly. At December 31, 2017, the interest rates in effect were 5.62% on the term loan and 7.50% on the revolver.

The Credit Agreement includes restrictions on, among other things and subject to certain exceptions, the Company and its subsidiaries' ability to incur additional indebtedness, pay dividends or make other distributions, redeem or purchase capital stock, make investments and loans and enter into certain transactions, including selling assets, engaging in mergers or acquisitions and entering into transactions with affiliates.

#### Notes to Consolidated Financial Statements December 31, 2017

#### Note 10 — Debt – (continued)

The Credit Agreement requires that the Company comply with certain financial performance covenants including with respect to total leverage, senior leverage, fixed charges and tangible net worth. As of December 31, 2017 and 2016, the Company was in compliance with all covenants under the Credit Agreement.

Mandatory prepayments are required upon the occurrence of certain events, including, among other things and subject to certain exceptions, equity issuances, changes of control of the Company, certain debt issuances, assets sales and excess cash flow. Commencing with the fiscal year ended December 31, 2017, the Company is required to remit an amount equal to 50% of the excess cash flow (as defined in the Credit Agreement) of the Company, which percentage will be reduced based on the Senior Leverage Ratio (as defined therein). Effective December 31, 2017, the Company was required to remit an excess cash flow payment of \$1.6 million, due and payable to the lenders on or before May 1, 2018. This amount was reclassified from long-term debt to the current portion of long-term debt at December 31, 2017. The Company may voluntarily prepay the loans at any time subject to the limitations set forth in the Credit Agreement.

The equity interests of the Company's subsidiaries have been pledged as security for the obligations under the Credit Agreement. The Credit Agreement includes customary events of default, including, among other items, payment defaults, cross-defaults to other indebtedness, a change of control default, and events of default with respect to certain material agreements. Additionally, with respect to the Company, an event of default occurs if the Company's securities cease to be registered with the SEC pursuant to Section 12(b) of the Securities and Exchange Act of 1934, as amended (the "Exchange Act"). In case of an event of default, the administrative agent would be entitled to, among other things, accelerated payment of amounts due under the new senior credit facility, foreclose on the equity of the Company's subsidiaries, and exercise all rights of a secured creditor on behalf of the lenders.

The additional margin applicable to both the Credit Agreement Revolver and Credit Agreement Term Loan is determined based on levels achieved under the Company's Senior Leverage Ratio covenant, which reflects the ratio of indebtedness divided by EBITDA for the most recently ended four quarters.

The following is a summary of the additional margin and commitment fees payable on the available revolving credit commitment:

Level	Senior Leverage Ratio	Margin for Base Rate loans	Margin for Libor Rate loans	Commitment Fee
I	Greater than or equal to 2.50 to 1.00	3.00%	4.00%	0.50%
II	Less than 2.50 to 1.00, but greater than or equal to 2.00 to 1.00	2.75%	3.75%	0.50%
III	Less than 2.00 to 1.00, but greater than or equal to 1.50 to 1.00	2.50%	3.50%	0.50%
IV	Less than 1.50 to 1.00	2.25%	3.25%	0.50%

A 3 3 4 2 .... 1

The Company had \$15.9 million of availability under its Credit Agreement Revolver at December 31, 2017.

#### Subordinated Debt

In conjunction with the completion of the Business Combination on July 20, 2016, the Company's previous subordinated debt was paid in full and LFS entered into a new subordinated debt agreement. This subordinated debt agreement consisted of a \$13.0 million loan with a maturity date of July 20, 2022 (the "Subordinated Loan"). Principal payments were not required prior to maturity. Outstanding borrowings bore interest at 16.0%, with 13.0% payable quarterly in cash, and the Company had the option either to pay the remaining 3.0% in cash or have it deferred and capitalized into the Subordinated Loan balance.

#### Notes to Consolidated Financial Statements December 31, 2017

#### Note 10 — Debt – (continued)

Upon a Conversion Event (defined as a prepayment of more than 75% of the original principal of the loans, an acceleration, a Change of Control or maturity), the Subordinated Loan holders could have elected to receive, in satisfaction of all or a portion of the outstanding principal of the Subordinated Loan (which constitutes the deferred interest portion of the loan), the number of shares of Limbach common stock equal to the deferred interest portion of the loan divided by \$10.00 per share (the "Conversion Shares"). The Subordinated Loan holders could have further elected to be paid entirely in Limbach common stock or to receive a cash payment equal to the deferred interest portion of the loan being converted, plus shares of Limbach common stock determined by a formula equal to the Conversion Shares, minus the Liquidation Shares (defined as the portion of the deferred interest portion of the loan being converted, divided by the five-day weighted trading average of a share of Limbach common stock for the five business days preceding the trigger date). Upon a Conversion Event, the subordinated debt holders had registration rights with respect to such shares, including one demand registration right and usual and customary "piggy-back" registration rights, pursuant to a registration rights agreement.

Mandatory prepayments were required upon the occurrence of certain events, including, among other things and subject to certain exceptions, equity issuances, a change of control of the Company or its subsidiaries, certain debt issuances and asset sales.

On December 21, 2016, the Company voluntarily repaid all amounts outstanding under the Subordinated Loan, including deferred interest and a prepayment fee, totaling \$15.3 million. Because this prepayment occurred prior to July 20, 2017, the prepayment fee was 3.0% as calculated on the principal amount of the loan plus all interest that would have been due on the loan if it had remained outstanding until July 20, 2017. The Subordinated Loan holders did not elect to receive any shares of Limbach common stock as noted above. The loss on the extinguishment of the Subordinated Loan recorded by the Company was \$2.2 million, which is reflected as a separate line item in the Consolidated Statement of Operations for the year ended December 31, 2016.

#### Predecessor

#### Senior Credit Facility

The Predecessor had a senior credit facility with a single lender. The revolving credit facility permitted borrowings up to \$30.0 million. In January 2016, the credit facility was increased to \$35.0 million and the maturity date was extended to May 2018. It was collateralized by substantially all of the Company's assets except for real property. The credit facility contained certain restrictive covenants, which, among other things, required the Company to maintain certain financial ratios. The credit facility also contained cross-default provisions related to the subordinated debt facility and the underwriting agreement with the Company's surety. Also in January 2016, the term loan was converted into a "draw term" loan facility and the amount of the facility was increased to \$7.5 million, of which \$5.5 million was available to be drawn in increments not to exceed \$2.0 million.

#### Subordinated Debt

The subordinated debt was unsecured and bore paid in kind interest at 13%. The subordinated debt contained similar covenants to the senior credit facility. This debt was held entirely by the majority owner of the Company. The Company was permitted to pay monthly on the subordinated interest as long as the Company exceeded certain tangible net worth and working capital baselines. The Company exceeded those thresholds but management elected to suspend interest payments. In January 2016, the maturity date of the principal and the paid in kind interest was extended to December 2018.

#### Notes to Consolidated Financial Statements December 31, 2017

#### Note 11 — Equity

Successor

The Company's second amended and restated certificate of incorporation currently authorizes the issuance of 100,000,000 shares of common stock, par value \$0.0001, and 1,000,000 shares of preferred stock, par value \$0.0001. Prior to the Business Combination, there were 5,948,000 shares of common stock issued and outstanding.

In connection with its initial public offering in July 2014, the Company sold 4,798,000 units comprised of one common share, one warrant, and one right to automatically obtain one-tenth of a common share upon the consummation of a business combination. At the time of the Business Combination, these 4,798,000 outstanding rights were automatically converted into 479,800 common shares.

At December 31, 2017, the Company had outstanding warrants exercisable for 4,659,472 shares of common stock, consisting of: (i) 4,600,000 Public Warrants; (ii) 198,000 warrants, each exercisable for one-half of one share of common stock at an exercise price of \$5.75 per half share (\$11.50 per whole share) ("Sponsor Warrants"); (iii) 600,000 warrants, each exercisable for one share of common stock at an exercise price of \$15.00 per share ("\$15 Exercise Price Warrants"); (iv) 664,188 warrants, each exercisable for one share of common stock at an exercise price of \$12.50 per share ("Merger Warrants"); and (v) 996,284 warrants, each exercisable for one share of common stock at an exercise price of \$11.50 per share ("Additional Merger Warrants").

At December 31, 2016, the Company had outstanding warrants exercisable for 4,665,676 shares of common stock, consisting of: (i) 4,600,000 Public Warrants; (ii) 198,000 warrants, each exercisable for one-half of one share of common stock at an exercise price of \$5.75 per half share (\$11.50 per whole share) ("Sponsor Warrants"); (iii) 600,000 warrants, each exercisable for one share of common stock at an exercise price of \$15.00 per share ("\$15 Exercise Price Warrants"); (iv) 666,670 warrants, each exercisable for one share of common stock at an exercise price of \$12.50 per share ("Merger Warrants"); and (v) 1,000,006 warrants, each exercisable for one share of common stock at an exercise price of \$11.50 per share ("Additional Merger Warrants").

The Public Warrants, Sponsor Warrants and \$15 Exercise Price Warrants were issued under a warrant agreement dated July 15, 2014, between Continental Stock Transfer & Trust Company, as warrant agent, and the Company. The Merger Warrants and Additional Merger Warrants were issued to the sellers of LHLLC.

On July 21, 2014, a total of 300,000 Unit Purchase Options ("UPOs") were issued by 1347 Capital to a representative of the underwriter and its designees. On December 7, 2016, the Company issued 121,173 shares of common stock in connection with the cashless exercise of 282,900 of these UPOs. At December 31, 2017 and 2016, a total of 17,100 UPOs remained outstanding and will be exercisable, either for cash or on a cashless basis, through July 21, 2019.

On December 21, 2016, the Company closed on a public offering of 1,780,500 shares of common stock of the Company at a price to the public of \$13.50 per share, for gross proceeds of \$22.8 million. The Company sold 1,405,500 shares, including 153,907 shares pursuant to the partial exercise of the underwriters' overallotment option, and a selling stockholder sold 375,000 shares. The net proceeds to the Company from this sale of shares, after deducting the underwriting discounts and other offering expenses, was approximately \$17.2 million.

On May 2, 2017, the Company issued 111 shares of common stock in connection with the cashless exercise of 310 Merger Warrants and 465 Additional Merger Warrants.

On August 30, 2017, the Compensation Committee of the Board of Directors of the Company granted an aggregate of 438,800 restricted stock units ("RSUs") under the Limbach Holdings, Inc. Omnibus Incentive Plan to certain executive officers, non-executive employees and non-employee directors of the Company in the

#### Notes to Consolidated Financial Statements December 31, 2017

#### Note 11 — Equity – (continued)

forms of an inaugural RSU award to executives (the "Inaugural RSU Award"), an annual long-term incentive RSU award (the "LTI RSU Award"), and an RSU award to non-employee directors ("Director RSU Award"). A total of 800,000 shares of the Company's common stock were authorized and reserved for issuance under this plan. The Inaugural RSU Awards contain service based and market based awards; and the LTI awards contain service based and performance based awards. Director RSU Awards only include service based grants. An additional 1,067 service based RSUs were granted to an executive officer and former director on November 28, 2017. As a result, the Company recognized \$1.7 million in stock-based compensation as selling, general and administrative expenses in its Consolidated Statements of Operations for the year ended December 31, 2017. As of December 31, 2017, unrecognized compensation expense totaling \$2.3 million associated with the RSUs is expected to be recognized through December 31, 2019.

On November 1, 2017, the Company issued 696 shares of common stock in connection with the cashless exercise of 2,172 Merger Warrants and 3,257 Additional Merger Warrants.

#### Predecessor

The Predecessor's LLC agreement authorized the Predecessor to issue up to 10,000,000 Class A Member Units and 2,000,000 Class C Units.

In conjunction with the Business Combination (see Note 4 — Business Combination), the securities that were in existence in the Predecessor periods were settled and no longer outstanding subsequent to July 20, 2016.

#### Note 12 — Cumulative Redeemable Convertible Preferred Stock

#### Successor

The Company's second amended and restated certificate of incorporation authorizes the issuance of 1,000,000 shares of preferred stock with such designation, rights and preferences as may be determined from time to time by its board of directors. In connection with the Business Combination, the Company issued 400,000 shares of Class A preferred stock ("Preferred Stock") on July 20, 2016. Each share of Preferred Stock may be converted (at the holder's election) into 2 shares of the Company's common stock (as may be adjusted for any stock splits, reverse stock splits or similar transactions), representing a conversion price of \$12.50 per share; provided, that such conversion is in compliance with NASDAO's listing requirements. The Preferred Stock ranks senior to all classes and series of outstanding capital stock. The Company has agreed to not issue any other shares of capital stock that rank senior or pari passu to the Preferred Stock while the Preferred Stock is outstanding, unless at least 30% of the proceeds from such issuance are used to redeem Preferred Stock. The holders of the Preferred Stock will, in priority to any other class or series of capital stock, be entitled to receive, as and when declared by the board of directors, fixed, cumulative, preferential dividends at a rate of: (i) 8% per annum in years one through three from issuance; (ii) 10% per annum in years four through five from issuance; and (iii) 12% per annum thereafter, payable in equal quarterly installments. Dividends on outstanding Preferred Stock will accrue from day to day from the date of issuance of the Preferred Stock. No dividends may be made in excess of the accrued and unpaid preferred yield in respect of the Preferred Stock.

So long as the Preferred Stock is outstanding, the Company is restricted from repurchasing, redeeming or retiring any shares of its capital stock other than the Preferred Stock. In the event of liquidation, dissolution or winding up, the holders of the Preferred Stock will be entitled to receive \$25.00 per share of Preferred Stock, plus accrued but unpaid dividends thereon, whether declared or not, before any amount is paid or any assets are distributed to holders of junior capital stock. After payment to the holders of the Preferred Stock of the liquidation amounts, such holders shall not be entitled to share in any further distribution payment in respect of the assets of the Company. The Company will redeem all outstanding shares of the Preferred Stock on the six-year anniversary from the date of issuance for the price of \$25.00 per share of Preferred Stock (as may be

#### Notes to Consolidated Financial Statements December 31, 2017

#### Note 12 — Cumulative Redeemable Convertible Preferred Stock – (continued)

adjusted for any stock splits, reverse stock splits or similar transactions), plus accrued but unpaid dividends thereon, whether or not declared, up to and including the date specified for redemption. The Preferred Stockholders are not entitled to vote.

On July 14, 2017, the Company entered into a preferred stock repurchase agreement (the "Preferred Stock Repurchase Agreement") with 1347 Investors LLC ("1347 Investors") pursuant to which (a) the Company repurchased from 1347 Investors a total of 120,000 shares of the Preferred Stock for an aggregate sum of \$4,092,153 in cash, (b) for a period of six months after such repurchase, the Company will have the right to repurchase from 1347 Investors, in one or more transactions, all or a portion of the remaining 280,000 shares of Preferred Stock owned by 1347 Investors for a purchase price equal to 130% of the liquidation value per share plus 130% of any and all accrued but unpaid dividends thereon as of the date of closing of the purchase of such shares and (c) 1347 Investors will not, with respect to the 509,500 shares of common stock held in escrow pursuant to its current lock-up arrangement that expired on July 20, 2017, sell or otherwise transfer such shares of common stock during the period from such expiration through October 20, 2017.

This repurchase was funded through permitted borrowings under the Company's Credit Agreement Revolver and closed on July 14, 2017. The Company has retired the repurchased shares.

Through June 30, 2017, dividends on redeemable convertible preferred stock were reflected as an increase to accumulated deficit. During the year ended December 31, 2017, a reclassification of approximately \$0.4 million was made to reflect cumulative dividends as a decrease to additional paid-in capital given the Company's accumulated deficit position. There is no impact to historically reported net income, earnings per share or its statement of cash flows.

#### Note 13 — Income Taxes

The Company is taxed as a C Corporation. The historical audited financial results and other Predecessor financial information included herein reflect the Predecessor results as a limited liability company, which was taxed as a partnership for federal income tax purposes and not at the entity level. Following the Business Combination, LHLLC was treated as a disregarded entity (i.e., a business entity that is separate from its owner for liability purposes but is the same as its owner for income tax purposes); therefore, the financial results include the effects of federal and state income taxes at the parent level.

On December 22, 2017, the U.S. Tax Cuts and Jobs Act (the "Tax Reform Act") was signed into law. The Tax Reform Act significantly revised the U.S. corporate income tax regime by, among other things, lowering the U.S. corporate tax rate from 35% to 21% effective January 1, 2018. U.S. GAAP requires that the impact of tax legislation be recognized in the period in which the law was enacted. As a result of the Tax Reform Act, the Company recorded a tax expense of \$1.7 million due to a remeasurement of deferred tax assets and liabilities.

On December 22, 2017, the SEC issued Staff Accounting Bulletin ("SAB 118"), which provides guidance on accounting for tax effects of the Tax Reform Act. SAB 118 provides a measurement period that should not extend beyond one year from the Tax Reform Act enactment date for companies to complete the accounting under ASC Topic 740 — Income Taxes. In accordance with SAB 118, a company must reflect the income tax effects of those aspects of the Tax Reform Act for which the accounting under ASC Topic 740 — Income Taxes is complete. To the extent that a company's accounting for certain income tax effects of the Tax Reform Act is incomplete but it is able to determine a reasonable estimate, it must record a provisional estimate to be included in the financial statements. The company has recorded its best estimate for the remeasurement of the deferred tax assets and liabilities. The final impact of the Tax Reform Act may differ from these estimates, due to, among other things, changes in our interpretations and assumptions and additional guidance that may be issued by the Internal Revenue Service.

#### Notes to Consolidated Financial Statements December 31, 2017

#### Note 13 — Income Taxes – (continued)

The provision (benefit) for income taxes for the 2017 and 2016 Successor periods consists of the following:

(in thousands)	January 1, 2017 through December 31, 2017	July 20, 2016 through December 31, 2016
Current tax provision		
U.S. Federal	\$1,796	\$ —
State and local	752	17
Total current tax provision	2,548	17
Deferred tax provision (benefit)		
U.S. Federal	832	(3,219)
State and local	(229)	(669)
Total deferred tax provision (benefit)	603	(3,888)
Provision (benefit) for income taxes	\$3,151	\$(3,871)

Prior to the Business Combination, the Company had a deferred tax asset of \$2.4 million which was offset by an equivalent valuation allowance. The valuation allowance was recorded due to management's assumptions and judgments regarding the recoverability of the deferred tax asset, based on the more likely than not criterion. After considering the Business Combination on July 20, 2016, the projected post-combination results and all available evidence, the Successor released \$2.4 million of valuation allowance that was previously provided against the Company's deferred tax assets. In accordance with ASC Topic 740 — Income Taxes, the Company recorded this release as income tax benefit during the period from July 20, 2016 through December 31, 2016 (Successor). This resulted in \$2.4 million of deferred income tax benefit. No valuation allowance was required as of December 31, 2017 and December 31, 2016.

The components of deferred tax assets (liabilities) were as follows:

(in thousands)	As of December 31, 2017	As of December 31, 2016
Deferred tax assets:		
Accrued expenses	\$ 818	\$ 340
Allowance for doubtful accounts	62	74
Intangibles	1,219	974
Goodwill	4,124	6,832
Startup costs	122	176
Deferred rent	119	84
Percentage of completion	_	38
Stock-based compensation	269	
Net operating losses		280
Total deferred tax assets	6,733	8,798
Deferred tax liabilities:		
Fixed assets	(3,050)	(4,530)
Percentage of completion	(19)	
Total deferred tax liabilities	(3,069)	(4,530)
Net deferred tax asset	\$ 3,664	\$ 4,268

#### Notes to Consolidated Financial Statements December 31, 2017

#### Note 13 — Income Taxes – (continued)

The Company performed an analysis of its tax positions and determined that no material uncertain tax positions exist. Accordingly, there is no liability for uncertain tax positions as of December 31, 2017. Based on the provisions of ASC Topic 740 — Income Taxes, the Company had no material unrecognized tax benefits as of December 31, 2017 and 2016.

A reconciliation of the federal statutory income tax rate to the Company's effective tax rate is as follows:

	January 1, 2017 through December 31, 2017	July 20, 2016 through December 31, 2016
Federal statutory income tax rate	34.0%	34.0%
State income taxes, net of federal tax effect	4.6%	4.6%
Change in federal tax rate	43.2%	_
Change in valuation allowance		49.0%
Permanent differences	-0.2%	-9.6%
Tax credits	-3.5%	_
Other	3.5%	-0.4%
Effective tax rate	81.6%	<u>77.6</u> %

#### Note 14 — Operating Segments

The Company determined its operating segments on the same basis that it assesses performance and makes operating decisions. The Company manages and measures the performance of its business in two distinct operating segments: Construction and Service. These segments are reflective of how the Company's Chief Operating Decision Maker ("CODM") reviews operating results for the purposes of allocating resources and assessing performance. The Company's CODM is comprised of its Chief Executive Officer, Chief Financial Officer and Chief Operating Officer.

The accounting policies of the segments are the same as those described in the summary of significant accounting policies. The CODM evaluates performance based on income from operations of the respective branches after the allocation of Corporate office operating expenses. In accordance with ASC Topic 280 — Segment Reporting, the Company has elected to aggregate all of the construction branches into one Construction reportable segment and all of the service branches into one Service reportable segment. All transactions between segments are eliminated in consolidation. Our Corporate departments provide general and administrative support services to our two operating segments. The CODM allocates costs between segments for selling, general and administrative expenses and depreciation expense.

All of the Company's identifiable assets are located in the United States, which is where the Company is domiciled. The Company does not have sales outside of the United States. The Company had a single construction segment customer that accounted for approximately 15% of consolidated total revenues for the year ended December 31, 2017. For the Successor period from July 20, 2016 through December 31, 2016 and for the Predecessor period from January 1, 2016 through July 19, 2016, this same construction segment customer represented approximately 24% and 11%, respectively, of the Company's consolidated total revenues. This resulted from a construction project which commenced in early 2016, of which the majority of the construction work was completed by the fourth quarter of 2017 with the contract to be closed out by the second quarter of 2018.

The Company does not identify capital expenditures and total assets, including goodwill, by segment in its internal financial reports due in part to the shared use of a centralized fleet of vehicles and specialized equipment. Interest expense is not allocated to segments because of the corporate management of debt service including interest.

#### Notes to Consolidated Financial Statements December 31, 2017

**Note 14 — Operating Segments – (continued)** 

Segment information for the periods presented is as follows:

	Successor	Successor	Predecessor
(in thousands)	January 1, 2017 through December 31, 2017	July 20, 2016 through December 31, 2016	January 1, 2016 through July 19, 2016
Statement of Operations Data:			
Revenue:			
Construction	\$391,364	\$181,663	\$183,100
Service	94,375	43,941	38,291
Total revenue	485,739	225,604	221,391
Gross profit:			
Construction	44,790	17,821	20,300
Service	20,833	9,356	8,180
Total gross profit	65,623	27,177	28,480
Selling, general and administrative expenses:			
Construction	25,764	10,628	11,680
Service	13,888	5,460	6,302
Corporate	16,371	8,337	6,033
Total selling, general and administrative expenses	56,023	24,425	24,015
Amortization of intangibles	3,582	3,103	
Operating income (loss)	\$ 6,018	(351)	\$ 4,465
Operating income (loss) for reportable segments	\$ 6,018	\$ (351)	\$ 4,465
Less Unallocated amounts:			
Interest expense	2,034	1,796	1,898
Loss from early extinguishment of debt	_	2,172	_
(Gain) loss on sale of property and equipment	121	250	(1)
Total unallocated amounts	2,155	4,218	1,897
Total consolidated income (loss) before income taxes	\$ 3,863	<u>\$ (4,569)</u>	\$ 2,568
Other Data:			
Depreciation and amortization:			
Construction	3,304	1,724	953
Service	1,496	693	333
Corporate	4,318	3,339	296
Total other data	\$ 9,118	5,756	\$ 1,582

# Note 15 — Commitments and Contingencies

*Leases.* Operating leases consist primarily of leases for real property and equipment. These leases frequently include renewal options, escalation clauses, and require the Company to pay certain occupancy expenses. Lease expense was \$4.3 million for the year ended December 31, 2017, \$1.7 million for the period from July 20, 2016 through December 31, 2016 (Successor) and \$1.7 million for the period from January 1, 2016 through July 19, 2016 (Predecessor).

#### Notes to Consolidated Financial Statements December 31, 2017

#### Note 15 — Commitments and Contingencies – (continued)

Capital leases consist primarily of leases for vehicles (see Note 10 — Debt). The leases are collateralized by the vehicles and require monthly payments of principal and interest. All leases transfer title at lease end for a nominal cash buyout.

The approximate future minimum payments under capital leases and non-cancelable operating leases are as follows as of December 31, 2017:

Year ending December 31:	Capital Leases	Operating Leases
2018	\$1,691	\$ 3,767
2019	1,416	3,617
2020	912	3,453
2021	327	3,471
2022	3	3,431
Thereafter		6,696
Total minimum lease payments	4,349	24,435
Amounts representing interest	(519)	
Present value of net minimum lease payments	\$3,830	

*Legal.* The Company is continually engaged in administrative proceedings, arbitrations, and litigation with owners, general contractors, suppliers, and other unrelated parties, all arising in the ordinary courses of business. In the opinion of the Company's management, the results of these actions will not have a material adverse effect on the financial position, results of operations, or cash flows of the Company.

Limbach Facility Services LLC ("LFS") and Harper Limbach LLC ("Harper"), wholly owned subsidiaries of the Company, are parties to a lawsuit involving a Harper employee who was alleged to be in the course and scope of his employment at the time the personal car he was operating collided with another car causing injuries to three persons and one fatality. The plaintiffs have made settlement demands within LFS and Harper's insurance coverage limits. Insurance companies for LFS and Harper countered with lower amounts that were not accepted. The Company currently has no estimate of when a trial in this matter may take place or to what extent settlement discussions may continue. The Company cannot reasonably estimate a range of loss at this time and does not believe the outcome will have a material impact on the Company.

Subsequent to year end, the court granted plaintiffs' motion to amend their complaint to add claims for punitive damages against LFS and Harper. The amount of punitive damages, if awarded, could be material. The Company intends to vigorously oppose the claims for punitive damages and will file an appeal after trial if punitive damages are awarded. Based on the existence of several significant uncertainties related to punitive damages, the Company cannot currently predict an outcome in this matter and is unable to reasonably estimate a range of loss at this time.

Surety. The terms of our construction contracts frequently require that we obtain from surety companies, and provide to our customers, payment and performance bonds ("Surety Bonds") as a condition to the award of such contracts. The Surety Bonds secure our payment and performance obligations under such contracts, and we have agreed to indemnify the surety companies for amounts, if any, paid by them in respect of Surety Bonds issued on our behalf. In addition, at the request of labor unions representing certain of our employees, Surety Bonds are sometimes provided to secure obligations for wages and benefits payable to or for such employees. Public sector contracts require Surety Bonds more frequently than private sector contracts, and accordingly, our bonding requirements typically increase as the amount of public sector work increases. As of December 31, 2017, we had approximately \$93.8 million in Surety Bonds outstanding. The Surety Bonds are issued by surety companies in return for premiums, which vary depending on the size and type of bond.

#### Notes to Consolidated Financial Statements December 31, 2017

#### Note 15 — Commitments and Contingencies – (continued)

Collective Bargaining Agreements. Many of the Company's craft labor employees are covered by collective bargaining agreements. The agreements require the Company to pay specified wages, provide certain benefits, and contribute certain amounts to multi-employer pension plans. If the Company withdraws from any of the multi-employer pension plans or if the plans were to otherwise become underfunded, the Company could incur additional liabilities related to these plans. Although the Company has been informed that some of the multi-employer pension plans to which it contributes have been classified as "critical" status, the Company is not currently aware of any significant liabilities related to this issue. See Note 20 — Multiemployer Pension Plans for further discussion.

#### Note 16 — Self-Insurance

The Company purchases workers' compensation and general liability insurance under policies with per-incident deductibles of \$250 thousand and a maximum aggregate deductible loss limit of \$2.8 million per year.

The components of the self-insurance as of December 31, 2017 and December 31, 2016 are as follows:

(in thousands)	December 31, 2017	December 31, 2016
Current liability – workers' compensation and general liability	\$ 408	\$ 479
Current liability – medical and dental	508	493
Non-current liability	412	601
Total liability	\$1,328	\$1,573
Restricted cash	\$ 113	\$ 113

The restricted cash balance represents an imprest cash balance set aside for the funding of workers' compensation and general liability insurance claims. This amount is replenished either when depleted or at the beginning of each month.

#### Note 17 — Retirement Plan

The Company maintains a 401(k) plan for eligible, participating employees. The Company contributes an amount equal to 100% of an employee's salary reduction contributions up to 4% of such employee's compensation in a given year, as defined by the plan and subject to IRS limitations. The Successor's mandatory contributions were \$1.8 million for the year ended December 31, 2017 as compared to \$0.7 million for the period from July 20, 2016 through December 31, 2016, and the Predecessor's mandatory contributions were \$0.8 million for the period from January 1, 2016 through July 19, 2016. The Company may make a discretionary profit sharing contribution to the 401(k) plan in accordance with plan provisions. The Company has full discretion to determine whether to make such a contribution, and the amount of such contribution. In order to share in the profit sharing contribution, employees must have satisfied the 401(k) Plan's eligibility requirements and be employed on the last day of the year. Employees are not required to contribute any money to the 401(k) Plan in order to qualify for the Company profit sharing contribution. Any discretionary profit sharing contribution would be divided among participants eligible to share in the contribution for the year in the same proportion that the participant's pay bears to the total pay of all participants. This means the amount allocated to each eligible participant's account would, as a percentage of pay, be the same. No discretionary profit sharing contributions were made in any of the Successor or Predecessor periods.

#### Notes to Consolidated Financial Statements December 31, 2017

#### Note 18 — Backlog (Unaudited)

At December 31, 2017 and December 31, 2016, the Company's contractual Construction backlog, which represents the amount of revenue the Company expects to realize from work to be performed on uncompleted construction contracts in progress, was \$426.7 million and \$390.2 million, respectively. In addition, Service backlog as of December 31, 2017 and December 31, 2016 was \$34.7 million and \$44.1 million, respectively.

#### Note 19 — Related-Party Transactions

Successor

Upon consummation of the Business Combination, a note receivable due from Limbach Management Holding Company, LLC ("LMHC") together with accrued interest, was repaid, a management services agreement with LMHC and an affiliate of another equity member, FdG Associates LLC, to perform certain advisory and consulting services was terminated, and the subordinated debt held by the majority owner of the Company was repaid and terminated. See Predecessor discussion below.

#### Predecessor

In 2002, LMHC contributed capital of \$4.0 million to LHLLC, of which \$1.0 million was evidenced by a note payable to the Company which was included in Members' Equity. The interest rate on the note was 6.0%. The note matured upon the earlier of the date of a change in control (as defined in the note), the date that was one year after the consummation of an initial public offering of the Company, or the date on which there was a dissolution of the Company. If accrued interest was outstanding, interest receivable related to the note was included in other assets. The note, together with accrued interest, totaling \$1.0 million, was paid at the consummation of the Business Combination on July 20, 2016.

LHLLC also had a management services agreement with LMHC and an affiliate of another equity member, FdG, for LMHC and FdG to perform certain advisory and consulting services. In consideration for such services, the Company was charged a quarterly fee of \$0.1 million by LMHC and \$0.2 million by FdG. Under these agreements, the Predecessor incurred related costs totaling \$0.7 million for the period from January 1, 2016 through July 19, 2016.

As detailed in Note 10 — Debt, the Company had a Subordinated Debt which was held by the majority owner of the Company. The Subordinated Debt contained similar covenants to the senior credit facility. This Subordinated Debt balance of \$23.6 million was repaid at the consummation of the Business Combination.

#### Note 20 — Multiemployer Pension Plans

The Company participates in approximately 40 multiemployer pension plans ("MEPPs") that provide pension benefits to certain union employees in accordance with various collective bargaining agreements ("CBAs"). As of December 31, 2017, approximately 53% of the Company's employees are members of collective bargaining units. As one of many employers who are obligated to contribute to these MEPPs, the Company is responsible with the other participating employers for any unfunded pension liabilities. The Company's contributions to a particular MEPP are established by the applicable CBAs; however, the Company's required contributions to a MEPP may increase based on the funded status of the individual MEPP and the legal requirements of the Pension Protection Act of 2006 (the "PPA"), which requires substantially underfunded MEPPs to implement a funding improvement plan ("FIP") or a rehabilitation plan ("RP") to improve their funded status. Factors that could impact the funded status of a MEPP include, without limitation, investment performance, changes in participant demographics, a decline in the number of actively employed covered employees, a decline in the number of contributing employers, changes in actuarial assumptions and the utilization of extended amortization provisions. If a contributing employer stops contributing to a MEPP, the unfunded obligations of the MEPP may be borne by the remaining contributing employers. Assets contributed to an individual MEPP are pooled with contributions made by other contributing employers; the pooled assets will be used to provide benefits to the Company's employees and the employees of the other contributing employers.

#### Notes to Consolidated Financial Statements December 31, 2017

#### Note 20 — Multiemployer Pension Plans – (continued)

A FIP or RP requires a particular MEPP to adopt measures to correct its underfunded status. These measures may include, but are not limited to an increase in a contributing employer's contribution rate, or changes to the benefits paid to retirees. In addition, the PPA requires that a 5% surcharge be levied on employer contributions for the first year commencing shortly after the date the employer receives notice that the MEPP is in critical status and a 10% surcharge on each succeeding year until a CBA is in place with terms and conditions consistent with the RP.

If a MEPP has unfunded pension liabilities, the Company could be obligated to make additional payments to a MEPP if the Company either ceases to have an obligation to contribute to the MEPP under a CBA or significantly reduces the Company's contributions to the MEPP because they reduce the number of employees who are covered by the relevant MEPP for various reasons, including, but not limited to, layoffs or closure of a subsidiary. The amount of such payments (known as a complete or partial withdrawal liability) would equal the Company's proportionate share of the MEPP's unfunded vested benefits. Based on the information available to the Company from the MEPPs, the Company believes that some of the MEPPs to which they contribute are underfunded and are in "critical" or "endangered" status as those terms are defined by the PPA. Due to uncertainty regarding future factors that could trigger withdrawal liability, as well as the absence of specific information regarding the MEPPs' current financial situation, the Company is unable to determine (a) the amount and timing of any future withdrawal liability, if any, and (b) whether the Company's participation in these MEPPs could have a material adverse impact on our financial condition, results of operations or liquidity.

The nature and diversity of the Company's business may result in volatility of the amount of contributions to a particular MEPP for any given period. That is because, in any given market, the Company could be working on a significant project and/or projects, which could result in an increase in the direct labor force and a corresponding increase in contributions to the MEPP(s) dictated by the applicable CBA. When that particular project(s) finishes and is not replaced, the level of direct labor would also decrease, as would the level of contributions to the particular MEPP(s). Additionally, the level of contributions to a particular MEPP could also be affected by the terms of the CBA, which could require at a particular time, an increase in the contribution rate and/or surcharges.

Total contributions to the various union construction industry MEPP, welfare, training and other benefits programs in accordance with the CBAs were \$36.9 million for the year ended December 31, 2017 as compared to \$16.7 million for the period from January 1, 2016 through July 19, 2016 (Predecessor) and \$16.1 million for the period from July 20, 2016 through December 31, 2016 (Successor).

The following table presents the MEPPs in which the Company participates. Additionally, this table also lists the PPA Zone Status for MEPPS as the critical status (red zone-less than 65% funded), the endangered status (yellow-less than 80% funded) or neither critical or endangered status (green-greater than 80% funded). The zone status represents the most recent available information for the respective MEPP, which is 2016 for the 2017 year. These dates may not correspond with the Company's calendar year contributions. The zone status is based on information received from the MEPPs and is certified by the MEPPs' actuaries. The "FIP/RP Status" column indicates MEPPs for which a financial improvement plan (FIP) or rehabilitation plan (RP) has been adopted or implemented.

# Notes to Consolidated Financial Statements December 31, 2017

Note 20 — Multiemployer Pension Plans – (continued)

		PPA Zor	ne Status		Contrib (in thou	outions isands)	Contributions greater than		Expiration
Pension Fund	EIN/Pension Plan Number	2017	2016	FIP/RP Status	2017	2016	5% of total contributions	Surcharge Imposed	date of CBA
Sheet Metal Workers Local Union No. 80 Pension Fund	38-6105633/001	Yellow	Yellow	Implemented	2,106	1,384	Yes	N/A	May-18
Plumbers Local No 98 Defined Benefit Pension Fund	38-3031916/001	Red	Red	Implemented	1,875	1,517	Yes	No	May-19
Pipefitters Local 636 Defined Benefit Pension Fund	38-3009873/001	Yellow	Yellow	Implemented	1,312	739	No	N/A	May-22
Heating, Piping and Refrigeration Pension Fund	52-1058013/001	Green	Green	N/A	1,296	767	No	N/A	Jul-19
Sheet Metal Workers' National Pension Fund	52-6112463/001	Yellow	Yellow	Implemented	1,227	1,166	No	N/A	Ranging from May-18 – Jun-20
Sheet Metal Workers' Pension Plan of Southern California, Arizona and Nevada	95-6052257/001	Yellow	Yellow	Implemented	1,167	1,383	No	N/A	Jun-20
Plumbers and Pipefitters National Pension Fund	52-6152779/001	Yellow	Yellow	Implemented	1,112	946	No	N/A	Ranging from May-17 – Aug-21
Plumbers & Pipefitters Local No 189 Pension Plan	31-0894807/001	Green	Green	N/A	628	700	Yes	N/A	May-19
Pipefitters Union Local No. 537 Pension Fund	51-6030859/001	Green	Green	N/A	607	778	No	N/A	Aug-21
Steamfitters Local Union No. 420 Pension Fund	23-2004424/001	Red	Red	Implemented	577	510	No	No	May-17
Sheet Metal Workers Local 98 Pension Fund	31-6171213/001	Yellow	Yellow	Implemented	526	550	Yes	N/A	May-18
Southern California Pipe Trades Retirement Fund	51-6108443/001	Green	Green	N/A	426	657	No	N/A	Jun-18
Plumbers & Pipefitters of Local Union No. 333 Pension Fund	38-3545518/005	Yellow	Yellow	Implemented	385	645	No	N/A	May-18
Plumbers Local Union No. 690 Pension Fund	23-6405018/001	Green	Green	N/A	272	44	No	N/A	Apr-19
Electrical Workers Local No. 26 Pension Trust Fund	52-6117919/001	Green	Green	N/A	242	170	No	N/A	May-18
Steamfitters Local #449 Pension Plan Plumbers & Steamfitters Local 577	25-6032401/001	Green	Green	N/A	200	168	No	N/A	May-18
Pension Plan Airconditioning and Refrigeration	31-6134953/001	Red	Red	Implemented	165	172	No	No	May-18
Industry Retirement Trust Fund Plumbers & Pipe Fitters Local 354	95-6035386/001	Green	Green	N/A	118	99	No	N/A	Aug-19
Pension Fund National Electrical Benefit Fund	25-6148991/001 53-0181657/001	N/A <sup>(1)</sup> Green	Yellow Green	N/A N/A	100 91	107 63	No No	N/A N/A	May-20 May-18
United Association Local Union									
No. 322 Pension Plan Plumbers and Steamfitters Local	21-6016638/001	Red	Red	Implemented	75	18	No	No	Apr-17
486 Pension Fund Plumbers Local 27 Pension Fund	52-6124449/001 25-6034928/001	Green Green	Green Green	N/A N/A	65 58	28 74	No No	N/A N/A	Dec-19 May-18
Sheet Metal Workers Local 224 Pension Fund	31-6171353/001	Yellow	Yellow	Implemented	56	166	No	N/A	May-20
Laborers District Council Pension and Disability Trust Fund No. 2	52-0749130/001	Yellow	Yellow	Implemented	56	14	No	N/A	Aug-18
Sheet Metal Workers Local 7, Zone 1 Pension Plan	38-6234066/001	Red	Yellow	Implemented	53	58	No	No	Apr-20
Plumbers & Pipefitters Local 162 Pension Fund	31-6125999/001	Yellow	Yellow	Implemented	19	65	No	N/A	May-19
Maryland Electrical Industry Pension Plan	52-1057284/001	Green	Green	N/A	_	105	No	N/A	May-17
All other plans (11 as of December 31, 2017)					210	229			
				Total Contributions	15,024	13,322			

<sup>(1)</sup> Plan changed from a multi-employer pension plan to a profit sharing plan effective July 1, 2016.

#### Notes to Consolidated Financial Statements December 31, 2017

#### Note 21 — Management Incentive Plans

#### Successor

Upon approval of the Business Combination, the Company adopted the Limbach Holdings, Inc. Omnibus Incentive Plan (the "2016 Plan"). Certain employees, directors and consultants will be eligible to be granted awards under the 2016 Plan, other than incentive stock options, which may be granted only to employees. The Company has reserved 800,000 shares of its common stock for issuance under the 2016 Plan. The number of shares issued or reserved pursuant to the 2016 Plan will be adjusted by the plan administrator, as they deem appropriate and equitable, as a result of stock splits, stock dividends, and similar changes in the Company's common stock. In connection with the grant of an award, the plan administrator may provide for the treatment of such award in the event of a change in control. All awards are made in the form of shares only.

#### Service-Based Awards

In 2017, the Company granted 226,867 service-based restricted stock units ("RSUs") to its executives, certain employees, and non-employee directors under the 2016 Plan.

The following table summarizes our service-based RSU activity for the fiscal year ended December 31, 2017:

	Awards	Weighted- Average Grant Date Fair Values	Aggregate Intrinsic Value
Unvested at December 31, 2016	_	_	_
Granted	226,867	\$13.25	\$3,005,348
Vested	49,902	13.25	647,064
Forfeited		_	_
Unvested at December 31, 2017	176,965	\$13.25	\$2,358,284

#### Performance-Based Awards

In 2017, the Company granted 66,500 performance-based restricted stock units ("PRSUs") to its executives and certain employees under the 2016 Plan. The vesting of the PRSUs is contingent upon the Company's achievement of certain predetermined adjusted EBITDA, EPS growth and EBITDA margin performance goals over the 3-year period commencing on January 1, 2017 and concluding on December 31, 2019. No PRSUs shall be deemed earned unless the Company meets a minimum performance goal which requires the Company's cumulative adjusted EBITDA for the three (3) year performance period to be at least 80% of the Company's cumulative adjusted EBITDA target for the performance period. In order for the PRSUs to be earned, the Company must also achieve a predetermined minimum fully diluted annualized EPS growth percentage (40% weighting) and an EBITDA margin percentage (60% weighting) over the performance period. The number of shares ultimately issued could range from 0% to 150% (Distinguished Performance Level) of the number of PRSUs granted, based on the Company's achievement of the performance conditions. Linear interpolation will be applied should performance metrics fall between the threshold and Distinguished Performance Levels. Any PRSUs earned under this grant will vest upon the determination by the Compensation Committee of the Board of Directors ("Compensation Committee") that the PRSUs have been earned by the participant, subject to the participant's continuous service with the Company from the grant date through the performance vesting date, except as may otherwise be provided in the participant's employment or other services agreement with the Company. If the minimum performance goal is not achieved during the performance period, all PRSUs shall be forfeited for no consideration as of the expiration of the performance period. The Company will recognize stock-based compensation expense for these awards over the vesting period based on the projected probability of achievement of the aforementioned performance conditions as of the end of each reporting period during the performance period and may periodically adjust the recognition of such expense, as necessary, in response to any changes in the Company's forecasts with respect to the performance conditions. For the year ended December 31, 2017, the Company

#### Notes to Consolidated Financial Statements December 31, 2017

#### Note 21 — Management Incentive Plans – (continued)

did not recognize any stock-based compensation expense related to these awards based on the Company's determination that achievement of the minimum performance goal was not probable as of that date.

The following table summarizes our PRSU activity for the fiscal year ended December 31, 2017:

	Awards	Weighted- Average Grant Date Fair Values	Aggregate Intrinsic Value
Unvested at December 31, 2016	_	_	_
Granted	66,500	\$13.25	\$881,125
Vested	_	_	_
Forfeited	_	_	_
Unvested at December 31, 2017	66,500	\$13.25	\$881,125

#### Market-Based Awards

In 2017, the Company granted 146,500 market-based restricted stock units ("MRSUs") to its executives and certain employees under the 2016 Plan. The vesting of the MRSUs is contingent upon the Company's closing price of a share of the Company's common stock on the Nasdaq Capital market, or such other applicable principal securities exchange or quotation system, achieving at least \$18.00 over a period of eighty (80) consecutive trading days during the 3-year period commencing on August 1, 2018 and concluding on July 31, 2021. Any MRSUs earned under this grant will vest upon the Compensation Committee's determination and certification of the achievement of the performance goal, subject to the participant's continuous service with the Company, except as may otherwise be provided in the participant's employment or other services agreement with the Company. If the market condition is not met but the service condition is met, the MRSUs will not vest; however, any compensation expense we have recognized to date will not be reversed. Additionally, any compensation cost will be reversed if a participant terminates their employment prior to achievement of the performance vesting date. The Company estimated the fair value and derived service period of the MRSUs on the grant date using a Monte Carlo simulation model.

The following table summarizes our MRSU activity for the fiscal year ended December 31, 2017:

	Awards	Weighted- Average Grant Date Fair Values	Weighted- Average Fair Value
Unvested at December 31, 2016	_	_	_
Granted	146,500	\$6.58	\$963,970
Vested	_	_	_
Forfeited	_	_	_
Unvested at December 31, 2017	146,500	\$6.58	\$963,970

The table below sets forth the assumptions used within the Monte Carlo simulation model to value the MRSU awards:

	Year-ended December 31, 2017
Risk-free interest rate	1.56%
Dividend yield	0%
Remaining performance period (years)	3.92
Expected volatility	28.54%
Estimated grant date fair value (per share)	\$ 6.58
Derived service period (years)	1.96

#### Notes to Consolidated Financial Statements December 31, 2017

#### Note 21 — Management Incentive Plans – (continued)

Total recognized stock-based compensation expense amounted to \$1.7 million for the year ended December 31, 2017. Total unrecognized stock-based compensation expense related to unvested RSUs which are probable of vesting amounted to \$2.3 million at December 31, 2017. These costs are expected to be recognized over a weighted average period of 1.71 years.

#### Predecessor

Effective July 20, 2006, the Board of Directors adopted a management option plan for executives and key employees and reserved 1,697,500 Class C units for that purpose. The option plan was amended by the Board of Directors in 2015 to increase the number of Class C units available to 2,000,000. These options vested over four years; 50% in year two and 25% in years three and four respectively, and all unexercised options were set to expire fifteen years from the date of issuance. These management options were only exercisable in conjunction with a change in control of the Company, consummation of an initial public offering, or dissolution of the Company, as defined by the agreement. No additional management options were granted during 2016.

In conjunction with the Business Combination on July 20, 2016, 440,000 unvested options immediately vested and those options along with the 1,312,500 previously vested Predecessor options were exercised in a cashless exercise. Related compensation expense of \$1.5 million for all outstanding options was recorded in the predecessor period from January 1, 2016 to July 19, 2016; thus, there were no stock options outstanding at December 31, 2016.

#### Note 22 — Subsequent Events

On January 12, 2018 (the "Effective Date"), LFS and LHLLC entered into the second amendment and limited waiver to the Credit Agreement (the "Second Amendment and Limited Waiver") with the lenders party thereto and Fifth Third Bank, as administrative agent. The Second Amendment and Limited Waiver provides for a new term loan under the Credit Agreement in the aggregate principal amount of \$10,000,000 (the "New Term Loan") to be used for the purpose of financing the repurchase (the "Repurchase") of all of the Company's remaining 280,000 shares of Class A Preferred Stock, including accrued but unpaid dividends, and the payment of certain fees and expenses associated therewith.

Loans under the Credit Agreement bear interest, at the Borrower's option, at either Adjusted LIBOR ("Eurodollar") or a base rate ("Base Rate"), in each case, plus an applicable margin. With respect to the New Term Loan, from the Effective Date to, but excluding, the sixth month anniversary thereof, the applicable margin with respect to any Base Rate loan will be 4.00% per annum and with respect to any Eurodollar loan will be 5.00% per annum. From the six-month anniversary of the Effective Date to, but excluding, the twelve-month anniversary thereof, the applicable margin with respect to any Base Rate loan will be 4.50% per annum and with respect to any Eurodollar loan will be 5.50% per annum. From the twelve-month anniversary of the Effective Date and all times thereafter, the applicable margin with respect to any Base Rate loan will be 5.00% per annum and with respect to a Eurodollar loan will be 6.00% per annum.

The Borrower is required to make principal payments on the New Term Loan in the amount of \$250,000 on the last business day of March, June, September and December of each year, commencing March 31, 2018. The New Term Loan will mature on April 12, 2019. The New Term Loan is guaranteed by the same Guarantors and secured (on a pari passu basis) by the same Collateral as the existing Loans under the Credit Agreement.

On January 12, 2018, the proceeds from the New Term Loan were used to finance the Repurchase for an aggregate purchase price of \$9,100,000, plus accrued but unpaid dividends of \$0.9 million, pursuant to the previously disclosed preferred stock purchase agreement, dated as of July 14, 2017, by and among the Company and 1347 Investors LLC ("1347 Investors").

#### Notes to Consolidated Financial Statements December 31, 2017

### Note 22 — Subsequent Events – (continued)

On March 21, 2018, the Company, LFS and LHLLC entered into the Third Amendment to Credit Agreement (the "Third Amendment") with the lenders party thereto and Fifth Third Bank, as administrative agent and L/C Issuer. The Third Amendment provides for an increase in the amount that may be drawn against the Credit Agreement Revolver for the issuances of letters of credit from \$5.0 million to \$8.0 million, modifies the definition of EBITDA to include certain one-time costs and non-cash charges and joins the Company as a guarantor under the Credit Agreement and related loan documents.

# Item 9. Changes In and Disagreements with Accountants on Accounting and Financial Disclosure None.

#### Item 9A. Controls and Procedures

#### Conclusion Regarding the Effectiveness of Disclosure Controls and Procedures

Our management, with the participation of our Chief Executive Officer and Chief Financial Officer, evaluated the effectiveness of our disclosure controls and procedures, as defined in Rule 13a-15(e) under the Securities Exchange Act of 1934, as amended ("Exchange Act"), as of December 31, 2017. Based on the evaluation of our disclosure controls and procedures, as of December 31, 2017, although significant progress has been and continues to be made pursuant to the execution of management's remediation plans (as discussed below), our Chief Executive Officer and Chief Financial Officer concluded that our disclosure controls and procedures were not effective due to two material weaknesses (as defined in SEC Rule 12b-2) in our internal control over financial reporting, as further described below.

#### Management's Report on Internal Control Over Financial Reporting

Our management is responsible for establishing and maintaining adequate internal control over financial reporting as defined in Rule 13a-15(f) under the Exchange Act. Internal control over financial reporting is a process designed to provide reasonable assurance regarding the reliability of financial reporting and the preparation of financial statements for external purposes in accordance with generally accepted accounting principles in the United States of America ("GAAP"). Internal control over financial reporting includes policies and procedures that: (i) pertain to the maintenance of records that, in reasonable detail, accurately and fairly reflect the transactions and dispositions of the assets of the Company; (ii) provide reasonable assurance that transactions are recorded as necessary to permit preparation of financial statements in accordance with GAAP, and that receipts and expenditures of the Company are being made only in accordance with authorizations of management and directors of the Company; and (iii) provide reasonable assurance regarding prevention or timely detection of unauthorized acquisition, use or disposition of the Company's assets that could have a material effect on the financial statements.

Because of its inherent limitations, internal control over financial reporting may not prevent or detect misstatements. Also, projections of any evaluation of effectiveness to future periods are subject to the risk that controls may become inadequate because of changes in conditions, or that the degree of compliance with existing policies or procedures may deteriorate. Management recognizes that any controls and procedures, no matter how well designed and operated, can provide only reasonable assurance of achieving their objectives and management necessarily applies its judgment in evaluating the cost-benefit relationship of possible controls and procedures.

Our management, under the supervision and with the participation of our Chief Executive Officer and Chief Financial Officer, assessed the effectiveness of our internal control over financial reporting as of December 31, 2017, based on the criteria established in *Internal Control-Integrated Framework (2013)* issued by the Committee of Sponsoring Organizations of the Treadway Commission (COSO). Based on this assessment, management concluded that our internal control over financial reporting was not effective as of December 31, 2017 because of the material weaknesses described below.

A material weakness is a deficiency, or combination of deficiencies, in internal control over financial reporting such that there is a reasonable possibility that a material misstatement of the annual or interim financial statements will not be prevented or detected on a timely basis.

Based upon this assessment, although progress continues to be made pursuant to the execution of Management's Remediation Plans (as discussed below), management determined that, as of December 31, 2017, we had the following material weaknesses:

Our controls around contract administration and our work-in-process schedule did not operate
effectively, thereby resulting in net favorable gross profit and pre-tax income adjustments totaling
\$566,000 for the year ended December 31, 2017. Specifically, in certain limited instances, our
work-in-process schedule was not accounted for in accordance with related billing and other

contractual terms and, in those instances, our review of the work-in-process schedule did not operate at a precision level sufficient to detect errors in project accounting. Additionally, we have not yet completed a full employee access level review of all of our financially significant accounting systems.

• Although we have designed and implemented processes and internal controls over financial reporting relating to our job cost accruals, our personnel have not yet consistently executed such processes and related internal controls at the required precision level for us to conclude that the material weakness reported in our 2016 annual report on Form 10-K (the "2016 Form 10-K") has been effectively remediated. In one instance, we did not identify that a significant accrual was already recorded in accounts payable. In other limited instances, amounts were improperly accrued for goods and services not received in the reporting period. These instances resulted in net unfavorable gross profit and pre-tax income adjustments totaling \$160,000 for the year ended December 31, 2017.

Management's Remediation Progress and Plans

#### 2016 Material Weaknesses

In our 2016 Form 10-K, we reported two material weaknesses in our internal control over financial reporting. During 2017, we developed and implemented plans, which remediated the previously reported material weakness related to (i) inadequate access review controls for employees who post journal entries, (ii) insufficient complement of accounting department personnel to account for complex or infrequent transactions and fully handle SEC reporting requirements, and (iii) review the work of third-party consultants, material agreements, journal entries with underlying support and medical claims incurred but not reported. In connection with this remediation, we hired additional personnel with relevant accounting experience, skills and knowledge. We reviewed and will continue to review our finance and accounting function to evaluate whether we have sufficient, appropriately trained and experienced personnel. We also implemented learning initiatives and other training programs to ensure that our personnel are appropriately trained and up-to-date on relevant rules and regulations. Furthermore, we engaged a "big four" accounting firm to assist us in accounting for complex or infrequent transactions and we segregated access control of those employees who prepare journal entries from those who review, approve and post journal entries to the general ledger. We also implemented reviews of third-party information on which we rely for debt valuations and financial reporting.

#### 2017 Material Weaknesses

With reference to the newly identified contract administration and work-in-process schedule material weakness noted above, we plan to conduct additional training for branch personnel regarding the necessary precision level for the review of the work-in-process schedule and to ensure that the schedule is accounted for in accordance with related billing and other contractual terms. We also plan to implement appropriate corporate oversight and monitoring to ensure that projects are properly accounted for at each period-end date. In addition, we will complete a full employee access level review of our financially significant accounting systems.

As referenced above, our other material weakness was initially reported in our 2016 Form 10-K and has not yet been remediated. It pertains to our processes and internal controls related to accruing for all goods and services received at project sites (job costs), but not invoiced to us on a timely basis. During 2017, our new processes and controls in this area were not performed at the required precision level defined in the controls. During 2018, management plans to continue to refine its related processes and controls established in 2017. This is expected to include additional training of branch personnel with respect to the necessary precision level for review, as well as additional oversight and monitoring by corporate accounting personnel.

In light of the foregoing material weaknesses in internal control over financial reporting, we performed additional analyses at the branch and corporate levels to ensure that our financial statements were prepared in accordance with GAAP. Accordingly, we believe that the financial statements included in this report fairly present, in all material respects, our financial condition, results of operations, changes in stockholders' equity and cash flows for the periods presented.

As we work to remediate our two current material weaknesses, management will take additional measures, as deemed appropriate, to strengthen our internal control over financial reporting pursuant to management's assertion requirements under section 404(a) of the Sarbanes Oxley Act.

#### **Changes in Internal Control over Financial Reporting**

During the fourth quarter of 2017, we designed and implemented controls at both our corporate and branch locations and performed management testing to evaluate such controls and ensure that they were operating effectively as designed. Management's related conclusions with respect to the effectiveness of these controls have been addressed above. There were no other changes in our internal control over financial reporting (as defined in Exchange Act Rules 13a-15(f) and 15d-15(f)) during the fourth quarter of 2017 that have materially affected, or are reasonably likely to materially affect, our internal control over financial reporting.

#### Item 9B. Other Information

None.

#### Part III

#### Item 10. Directors, Executive Officers and Corporate Governance

The information called for by this item is incorporated herein by reference to the discussion of the Audit Committee under the caption "Corporate Governance — Board Committees"; and the material under the captions "Proposal No. 1: Election of Directors" and "Stock Ownership and Section 16 Compliance — Section 16(a) Beneficial Ownership Reporting Compliance" in the Proxy Statement; and the material under the caption "Corporate Governance — Executive Officers" in the Proxy Statement.

The Company's Code of Ethics, which covers all employees (including our executive officers), meets the requirements of the SEC rules promulgated under Section 406 of the Sarbanes-Oxley Act of 2002. The Code of Ethics is available on the Company's website at <a href="http://ir.limbachinc.com/governance-docs">http://ir.limbachinc.com/governance-docs</a>, and copies are available to stockholders without charge upon written request to the Company (attention: General Counsel) at the Company's principal executive offices. Any substantive amendment to the Code of Ethics or any waiver of the Code granted to our executive officers will be posted on the Company's website at <a href="http://ir.limbachinc.com/">http://ir.limbachinc.com/</a> within five business days (and retained on the website for at least one year).

#### **Item 11. Executive Compensation**

The information called for by this item is incorporated herein by reference to the material under the captions "Proposal No. 1: Election of Directors — Director Compensation" and "Executive Compensation Tables" in the Proxy Statement.

# Item 12. Security Ownership of Certain Beneficial Owners and Management and Related Stockholder Matters

The information called for by this item is incorporated herein by reference to the material under the caption "Stock Ownership and Section 16 Compliance" in the Proxy Statement; and Note 11 — Equity and Note 21 — Management Incentive Plans in the Notes to Consolidated Financial Statements in Item 8 of this Report.

#### Item 13. Certain Relationships and Related Transactions, and Director Independence

The information called for by this item is incorporated herein by reference to the material under the captions "Corporate Governance — Director Independence" and "Related Party Transactions" in the Proxy Statement.

#### **Item 14. Principal Accountant Fees and Services**

The information called for by this item is incorporated herein by reference to the material under the caption "Ratification of Appointment of Independent Registered Public Accounting Firm" in the Proxy Statement.

#### Part IV

#### Item 15. Exhibits and Financial Statement Schedules

- a) Documents filed as part of this Report
  - (1) Financial Statements. See "Index to Financial Statements" in Part II, Item 8 of this Form 10-K.
  - (2) Financial Statement Schedules. All schedules are omitted for the reason that the information is included in the financial statements or the notes thereto or that they are not required or are not applicable.
  - (3) Exhibits. The exhibits listed in the "Exhibits Index" are filed or incorporated by reference as part of this Form 10-K.

# (b) Exhibits.

#### **Exhibit Index**

Exhibit	Description
2.1	Agreement and Plan of Merger, dated March 23, 2016, by and among the Company, Limbach Holdings LLC and FdG HVAC LLC ("Merger Agreement"") (incorporated by reference to Exhibit 2.1 to the Company's Current Report on Form 8-K (File No. 001-36541), filed with the U.S. Securities and Exchange Commission on March 29, 2016).
2.2	Amendment No. 1 to Agreement and Plan of Merger, dated July 11, 2016, by and among the Company, Limbach Holdings LLC and FdG HVAC LLC (incorporated by reference to Exhibit 2.1 to the Company's Current Report on Form 8-K (File No. 001-36541), filed with the U.S. Securities and Exchange Commission on July 13, 2016).
2.3	Amendment No. 2 to Agreement and Plan of Merger, dated July 18, 2016, by and among the Company, Limbach Holdings LLC and FdG HVAC LLC (incorporated by reference to Exhibit 2.1 to the Company's Current Report on Form 8-K (File No. 001-36541), filed with the U.S. Securities and Exchange Commission on July 18, 2016).
3.1	Second Amended and Restated Certificate of Incorporation (incorporated by reference to Exhibit 3.1 to the Company's Current Report on Form 8-K (File No. 001-36541) filed with the U.S. Securities and Exchange Commission on July 26, 2016).
3.2	Certificate of Designation of Class A Preferred Stock (incorporated by reference to Exhibit 3.2 to the Company's Current Report on Form 8-K (File No. 001-36541) filed with the U.S. Securities and Exchange Commission on July 26, 2016).
3.3	Certificate of Correction to Certificate of Designation of Class A Preferred Stock (incorporated by reference to Exhibit 3.1 to the Company's Current Report on Form 8-K (File No. 001-36541) filed with the U.S. Securities and Exchange Commission on August 24, 2016).
3.4	Bylaws (incorporated by reference to Exhibit 3.3 to the Company's Registration Statement on Form S-1 (file No. 333-195695), filed with the U.S. Securities and Exchange Commission on June 30, 2014).
4.1	Specimen Common Stock Certificate (incorporated by reference to Exhibit 4.2 to Amendment No. 2 to the Company's Registration Statement on Form S-1 (File No. 333-195695), filed with the U.S. Securities and Exchange Commission on June 27, 2014).
4.2	Warrant Agreement, dated as of July 15, 2014, by and between Continental Stock Transfer & Trust Company and 1347 Capital Corp. (incorporated by reference to Exhibit 4.1 to the Company's Current Report on Form 8-K (File No. 001-36541), filed with the U.S. Securities and Exchange Commission on July 21, 2014).
4.3	Specimen Warrant Certificate (incorporated by reference to Exhibit 4.4 to Amendment No. 2 to the Company's Registration Statement on Form S-1 (File No. 333-195695), filed with the

U.S. Securities and Exchange Commission on June 27, 2014).

Exhibit	Description
4.4	Form of Merger Warrant issued pursuant to the Merger Agreement (incorporated by reference to Exhibit 4.4 to the Company's Registration Statement on Form S-3 (File No. 333-213646), filed with the U.S. Securities and Exchange Commission on September 15, 2016).
4.5	Form of Additional Merger Warrant issued pursuant to the Merger Agreement (incorporated by reference to Exhibit 4.5 to the Company's Registration Statement on Form S-3 (File No. 333-213646), filed with the U.S. Securities and Exchange Commission on September 15, 2016).
10.1	Amendment No. 2 to Amended and Restated Registration Rights Agreement, among the Company and the signatories thereto (incorporated by reference to Exhibit 10.14 to the Company's Annual Report on Form 10-K (File No. 001-36541) filed with the U.S. Securities and Exchange Commission on April 17, 2017).
10.2	Preferred Stock Repurchase Agreement, dated July 14, 2017, by and between 1347 Investors LLC and Limbach Holdings, Inc. (incorporated by reference to Exhibit 10.1 to the Company's Current Report on Form 8-K (File No. 001-36541) filed with the U.S. Securities and Exchange Commission on July 17, 2017).
10.3	Form of Inaugural Time-Based and Performance-Based Restricted Stock Unit Agreement for Executives (incorporated by reference to Exhibit 10.1 to the Company's Current Report on Form 8-K (File No. 001-36541) filed with the U.S. Securities and Exchange Commission on September 6, 2017).
10.4	Form of Long-Term Incentive (Ongoing) Time-Based and Performance-Based Restricted Stock Unit Agreement for Executives (incorporated by reference to Exhibit 10.2 to the Company's Current Report on Form 8-K (File No. 001-36541) filed with the U.S. Securities and Exchange Commission on September 6, 2017).
10.5	Form of Restricted Stock Unit Agreement for Non-Executive Employees (Time-Vested) (incorporated by reference to Exhibit 10.3 to the Company's Current Report on Form 8-K (File No. 001-36541) filed with the U.S. Securities and Exchange Commission on September 6, 2017).
10.6	Form of Annual Restricted Stock Unit Agreement for Non-Employee Directors (Time-Vested) (incorporated by reference to Exhibit 10.4 to the Company's Current Report on Form 8-K (File No. 001-36541) filed with the U.S. Securities and Exchange Commission on September 6, 2017).
10.7	Second Amendment to Credit Agreement and Limited Waiver, dated January 12, 2018, by and among Limbach Facility Services LLC, Limbach Holdings LLC, the other Guarantors party thereto, the Lenders party thereto and Fifth Third Bank, as Administrative Agent and L/C Issuer (incorporated by reference to Exhibit 10.1 to the Company's Current Report on Form 8-K (File No. 001-36541) filed with the U.S. Securities and Exchange Commission on January 12, 2018).
10.8	Third Amendment to Credit Agreement, dated March 21, 2018, by and among Limbach Holdings, Inc., Limbach Facility Services LLC, Limbach Holdings LLC, the other Guarantors party thereto, the Lenders party thereto and Fifth Third Bank, as Administrative Agent and L/C Issuer (incorporated by reference to Exhibit 10.1 to the Company's Current Report on Form 8-K (File No. 001-36541) filed with the U.S. Securities and Exchange Commission on March 26, 2018).
10.9	Assumption and Supplement to Security Agreement, dated March 21, 2018, by and between Limbach Holdings, Inc. and Fifth Third Bank, as Administrative Agent (incorporated by reference to Exhibit 10.2 to the Company's Current Report on Form 8-K (File No. 001-36541) filed with the U.S. Securities and Exchange Commission on March 26, 2018).
21.1	Subsidiaries of the Company (incorporated by reference to Exhibit 21.1 to the Company's Current Report on Form 8-K (File No. 1-36541), filed with the SEC on July 26, 2016).
23.1	Consent of Crowe Horwath LLP.
31.1	Certification of the Chief Executive Officer Pursuant to Rules 13a-14(a) and 15d-14(a) under the Securities Exchange Act of 1934, as Adopted Pursuant to Section 302 of the Sarbanes-Oxley Act of 2002.

Exhibit	Description
31.2	Certification of the Chief Financial Officer Pursuant to Rules 13a-14(a) and 15d-14(a) under the Securities Exchange Act of 1934, as Adopted Pursuant to Section 302 of the Sarbanes-Oxley Act of 2002.
32.1	Certification of the Chief Executive Officer Pursuant to 18 U.S.C. Section 1350, as Adopted Pursuant to Section 906 of the Sarbanes-Oxley Act of 2002.
32.2	Certification of the Chief Financial Officer Pursuant to 18 U.S.C. Section 1350, as Adopted Pursuant to Section 906 of the Sarbanes-Oxley Act of 2002.
101.INS	XBRL Instance Document.
101.SCH	XBRL Taxonomy Extension Schema Document.
101.CAL	XBRL Taxonomy Extension Calculation Linkbase Document.
101.LAB	XBRL Taxonomy Extension Label Linkbase Document.
101.PRE	XBRL Taxonomy Extension Presentation Linkbase Document.
101.DEF	XBRL Taxonomy Extension Definition Document.

<sup>(</sup>c) Financial Statement Schedules. Included in Item 15(a)(2) above

# Item 16. Form 10-K Summary

Not applicable.

#### **SIGNATURES**

Pursuant to the requirements of the Securities Exchange Act of 1934, the registrant has duly caused this report to be signed on its behalf by the undersigned, thereunto duly authorized.

#### LIMBACH HOLDINGS, INC.

/s/ Charles A. Bacon, III

Charles A. Bacon, III

President, Chief Executive Officer and Director

Date: April 2, 2018

#### **POWER OF ATTORNEY**

KNOW ALL PERSONS BY THESE PRESENTS, that each person whose signature appears below constitutes and appoints Charles A. Bacon, III and John T. Jordan, Jr. and each or any one of them, his true and lawful attorney-in-fact and agent, with full power of substitution and resubstitution, for him and in his name, place and stead, in any and all capacities, to sign any and all amendments to this Annual Report on Form 10-K, and to file the same, with all exhibits thereto, and other documents in connection therewith, with the United States Securities and Exchange Commission, granting unto said attorneys-in-fact and agents, and each of them, full power and authority to do and perform each and every act and thing requisite and necessary to be done in connection therewith, as fully to all intents and purposes as he might or could do in person, hereby ratifying and confirming all that said attorneys-in-fact and agents, or any of them, or their or his substitutes or substitute, may lawfully do or cause to be done by virtue hereof.

Pursuant to the requirements of the Securities Exchange Act of 1934, as amended, this Annual Report on Form 10-K has been signed below by the following persons on behalf of the Registrant in the capacities and on the dates indicated.

Signature Title		Date
/s/ Charles A. Bacon, III Charles A. Bacon III	President, Chief Executive Officer and Director (principal executive officer)	April 2, 2018
/s/ John T. Jordan, Jr. John T. Jordan, Jr.	Chief Financial Officer (principal financial and accounting officer)	April 2, 2018
/s/ Gordon G. Pratt Gordon G. Pratt	Director and Chairman	April 2, 2018
/s/ Larry G. Swets, Jr Larry G. Swets, Jr	Director	April 2, 2018
/s/ Michael F. McNally Michael F. McNally	Director	April 2, 2018
/s/ David S. Gellman David S. Gellman	Director	April 2, 2018
/s/ Norbert W. Young Norbert W. Young	Director	April 2, 2018

#### CONSENT OF INDEPENDENT REGISTERED PUBLIC ACCOUNTING FIRM

We consent to the incorporation by reference in Registration Statements No. 333-213646, 333-218480 and 333-220265 on Form S-3 and Registration Statement No. 333-220264 on Form S-8 of Limbach Holdings, Inc. of our report dated April 2, 2018 relating to the consolidated balance sheets of Limbach Holdings, Inc. and Subsidiaries as of December 31, 2017 (Successor) and 2016 (Successor) and the related consolidated statements of operations, stockholders' equity, and cash flows, for the year ended December 31, 2017 (Successor) and for the period from July 20, 2016 to December 31, 2016 (Successor) and the consolidated statements of operations, members' equity, and cash flows of Limbach Holdings, LLC and Subsidiaries for the period from January 1, 2016 to July 19, 2016 (Predecessor) appearing in this Annual Report on Form 10-K.

/s/ Crowe Horwath LLP

Indianapolis, Indiana April 2, 2018

#### CERTIFICATION PURSUANT TO SECTION 302 CERTIFICATION OF CEO

#### I, Charles A. Bacon, III, certify that:

- 1. I have reviewed this Annual Report on Form 10-K for the year ended December 31, 2017 of Limbach Holdings, Inc.;
- 2. Based on my knowledge, this report does not contain any untrue statement of a material fact or omit to state a material fact necessary to make the statements made, in light of the circumstances under which such statements were made, not misleading with respect to the period covered by this report;
- 3. Based on my knowledge, the financial statements, and other financial information included in this report, fairly present in all material respects the financial condition, results of operations and cash flows of the registrant as of, and for, the periods presented in this report;
- 4. The registrant's other certifying officer(s) and I are responsible for establishing and maintaining disclosure controls and procedures (as defined in Exchange Act Rules 13a-15(e) and 15d-15(e)) for the registrant and have:
  - a. Designed such disclosure controls and procedures, or caused such disclosure controls and procedures to be designed under our supervision, to ensure that material information relating to the registrant, including its consolidated subsidiaries, is made known to us by others within those entities, particularly during the period in which this report is being prepared;
  - b. Designed such internal control over financial reporting, or caused such internal control over financial reporting to be designed under our supervision, to provide reasonable assurance regarding the reliability of financial reporting and the preparation of financial statements for external purposes in accordance with generally accepted accounting principles;
  - c. Evaluated the effectiveness of the registrant's disclosure controls and procedures and presented in this report our conclusions about the effectiveness of the disclosure controls and procedures, as of the end of the period covered by this report based on such evaluation; and
  - d. Disclosed in this report any change in the registrant's internal control over financial reporting that occurred during the registrant's most recent fiscal quarter (the registrant's fourth fiscal quarter in the case of an annual report) that has materially affected, or is reasonably likely to materially affect, the registrant's internal control over financial reporting; and
- 5. The registrant's other certifying officer(s) and I have disclosed, based on our most recent evaluation of internal control over financial reporting, to the registrant's auditors and the audit committee of the registrant's board of directors (or persons performing the equivalent functions):
  - a. All significant deficiencies and material weaknesses in the design or operation of internal control over financial reporting which are reasonably likely to adversely affect the registrant's ability to record, process, summarize and report financial information; and
  - b. Any fraud, whether or not material, that involves management or other employees who have a significant role in the registrant's internal control over financial reporting.

Date: April 2, 2018

/s/ Charles A. Bacon, III
Charles A. Bacon, III
Chief Executive Officer

#### CERTIFICATION PURSUANT TO SECTION 302 CERTIFICATION OF CFO

#### I, John T. Jordan, Jr., certify that:

- 1. I have reviewed this Annual Report on Form 10-K for the year ended December 31, 2017 of Limbach Holdings, Inc.;
- 2. Based on my knowledge, this report does not contain any untrue statement of a material fact or omit to state a material fact necessary to make the statements made, in light of the circumstances under which such statements were made, not misleading with respect to the period covered by this report;
- 3. Based on my knowledge, the financial statements, and other financial information included in this report, fairly present in all material respects the financial condition, results of operations and cash flows of the registrant as of, and for, the periods presented in this report;
- 4. The registrant's other certifying officer(s) and I are responsible for establishing and maintaining disclosure controls and procedures (as defined in Exchange Act Rules 13a-15(e) and 15d-15(e)) for the registrant and have:
  - a. Designed such disclosure controls and procedures, or caused such disclosure controls and procedures to be designed under our supervision, to ensure that material information relating to the registrant, including its consolidated subsidiaries, is made known to us by others within those entities, particularly during the period in which this report is being prepared;
  - b. Designed such internal control over financial reporting, or caused such internal control over financial reporting to be designed under our supervision, to provide reasonable assurance regarding the reliability of financial reporting and the preparation of financial statements for external purposes in accordance with generally accepted accounting principles;
  - c. Evaluated the effectiveness of the registrant's disclosure controls and procedures and presented in this report our conclusions about the effectiveness of the disclosure controls and procedures, as of the end of the period covered by this report based on such evaluation; and
  - d. Disclosed in this report any change in the registrant's internal control over financial reporting that occurred during the registrant's most recent fiscal quarter (the registrant's fourth fiscal quarter in the case of an annual report) that has materially affected, or is reasonably likely to materially affect, the registrant's internal control over financial reporting; and
- 5. The registrant's other certifying officer(s) and I have disclosed, based on our most recent evaluation of internal control over financial reporting, to the registrant's auditors and the audit committee of the registrant's board of directors (or persons performing the equivalent functions):
  - a. All significant deficiencies and material weaknesses in the design or operation of internal control over financial reporting which are reasonably likely to adversely affect the registrant's ability to record, process, summarize and report financial information; and
  - b. Any fraud, whether or not material, that involves management or other employees who have a significant role in the registrant's internal control over financial reporting.

Date:	April	2,	201	8

/s/ John T. Jordan, Jr.	
John T. Jordan, Jr.	
Chief Financial Officer	

#### **CERTIFICATION PURSUANT TO**

#### 18 U.S.C. SECTION 1350,

#### AS ADOPTED PURSUANT TO

#### SECTION 906 OF THE SARBANES-OXLEY ACT OF 2002

In connection with the Annual Report on Form 10-K of Limbach Holdings, Inc. (the "Company") for the period ended December 31, 2017 as filed with the Securities and Exchange Commission on the date hereof (the "Report"), the undersigned Charles A. Bacon, III, the Chief Executive Officer of the Company, hereby certifies, pursuant to 18 U.S.C. Section 1350, as adopted pursuant to Section 906 of the Sarbanes-Oxley Act of 2002, that, to the best of the undersigned's knowledge and belief:

- (1) the Report fully complies with the requirements of Section 13(a) or 15(d) of the Securities Exchange Act of 1934; and
- (2) the information contained in the Report fairly presents, in all material respects, the financial condition and results of operations of the Company.

Date: April 2, 2018

By /s/ Charles A. Bacon, III

Charles A. Bacon, III, Chief Executive Officer (Principal Executive Officer)

#### **CERTIFICATION PURSUANT TO**

#### 18 U.S.C. SECTION 1350,

#### AS ADOPTED PURSUANT TO

#### SECTION 906 OF THE SARBANES-OXLEY ACT OF 2002

In connection with the Annual Report on Form 10-K of Limbach Holdings, Inc. (the "Company") for the period ended December 31, 2017 as filed with the Securities and Exchange Commission on the date hereof (the "Report"), the undersigned John T. Jordan, Jr., the Chief Financial Officer of the Company, hereby certifies, pursuant to 18 U.S.C. Section 1350, as adopted pursuant to Section 906 of the Sarbanes-Oxley Act of 2002, that, to the best of the undersigned's knowledge and belief:

- (1) the Report fully complies with the requirements of Section 13(a) or 15(d) of the Securities Exchange Act of 1934; and
- (2) the information contained in the Report fairly presents, in all material respects, the financial condition and results of operations of the Company.

Date: April 2, 2018

By /s/ John T. Jordan, Jr.

John T. Jordan, Jr., Chief Financial Officer (Principal Financial Officer)



Executive team, from left to right: Kristopher Thorne, Chief Operations Officer, Charles A. Bacon, III, President and Chief Executive Officer and John T. Jordan, Jr., Chief Financial Officer

#### **DIRECTORS**

#### Charles A. Bacon, III

President and Chief Executive Officer Limbach Holdings, Inc.

#### David S. Gellman

Managing Director FdG Associates

#### Michael McNally

President and Chief Executive Officer (Retired)
Skanska USA

Norbert W. Young Executive Vice President Lehrer, LLC

### **Gordon G. Pratt**

Managing Member Fund Management Group LLC

#### Larry G. Swets, Jr.

President and Chief Executive Officer Kingsway Financial Services, Inc.

#### **OFFICERS**

#### Charles A. Bacon, III

**President and Chief Executive Officer** 

John T. Jordan, Jr. Chief Financial Officer

#### **Kristopher Thorne**

**Chief Operations Officer** 

#### **CONTACT INFORMATION**

#### **INVESTOR INQUIRIES**

The Equity Group Inc.
Jeremy Hellman, CFA
Senior Associate
T: 212-836-9626
jhellman@equityny.com

Limbach Holdings, Inc.
John T. Jordan, Jr.
Executive Vice President and
Chief Financial Officer
T: 301-623-4799

#### TRANSFER AGENT

Continental Stock Transfer & Trust Company
17 Battery Place
New York, NY 10004
T: 212-509-4000
cstmail@continentalstock.com
www.continentalstock.com

#### **INDEPENDENT AUDITOR**

Crowe Horwath LLP 3815 River Crossing Parkway, Suite 300 P.O. Box 40977 Indianapolis, IN 46240-0977 T: 317-569-8989

#### **OUTSIDE LEGAL COUNSEL**

Winston & Strawn LLP 200 Park Avenue New York, NY 10022

#### **STOCK LISTING**

Limbach Holdings, Inc. NASDAQ: LMB

Limbach Holdings, Inc. Warrants

**OTC Markets: LMBHW** 







**PLUMBING** 



**CONTROLS** 



SERVICE



31-35th Street Pittsburgh, PA 15201

limbachinc.com

